

Power Choke Coil

Series: PCC-M1040L (MC)







Small mounting size for multi-phase DC/DC converter circuits

Features

- Small type (11.5×10.0×H4.0 mm)
- High power (21 A to 28 A)
- Low loss (R_{DC} :0.7 to 1.56 m Ω)
- Tighter DCR tolerance (±5 % to ±10 %)
- Suitable for high frequency circuit (up to 1 MHz)
- Low buzz noise due to its gap-less structure
- RoHS compliant
- Shielded construction

Recommended Applications

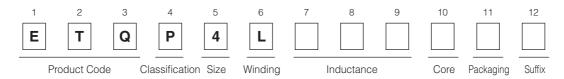
- Servers, Routers, DC/DC converters for driving CPUs
- Notebook PC power supply modules

Standard Packing Quantity (Minimum Quantity/Packing Unit)

• 2,000 pcs./box (2 reel): ETQP4LR36WFC, ETQP4LR56WFC, ETQP4LR45XFC

1,000 pcs./box (2 reel) : ETQP4LR19WFC

Explanation of Part Numbers



Standard Parts

Part No.	Inductance (at 20 °C)*1						_	
	L0 at 0A	L1		L2 (Reference)*4		Rated	Rated current	DC resistance (at 20 °C)
	(µH)	(µH)	Measurement current (A)	(µH)	Measurement current (A)	current (A)* ²	(ref) (A)* ³	(at 20 °C) $(\text{m}\Omega)$
ETQP4LR19WFC	(0.20)	0.19±20 %	21	(0.17)	30	28	38	0.70±10 %
ETQP4LR36WFC	(0.37)	0.36±20 %	17	(0.34)	24	24	33	1.10± 5 %
ETQP4LR56WFC	(0.60)	0.56±20 %	15	(0.53)	21	21	28	1.56± 5 %
ETQP4LR45XFC	0.45+20%	_	_	(0.38)	25	25	33	1.10± 5 %

- (*1) Inductance is measured at 100 kHz.
- (*2) Rated current defines actual value of DC current, when temperature rise of coil becomes 40 K. (Method A)
- (*3) Rated current defines actual value of DC current, when temperature rise of coil becomes 40 K. (Method B)
- (*4) Reference only
- (*5) Method A (PANASONIC's standard measurement conditions),
 Method B (high heat dissipation measurement) is different from Method A by the measurement methods.
 In normal application condition, the part's temperature depends on circuit design and heat dissipation condition.
 This condition shall be verified by the worst operational condition.

Design and specifications are each subject to change without notice. Ask factory for the current technical specifications before purchase and/or use.

Should a safety concern arise regarding this product, please be sure to contact us immediately.

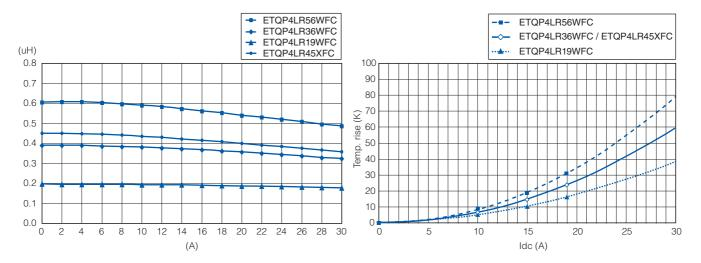
Ob May. 2015

Panasonic

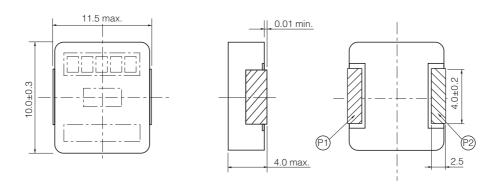
Performance Characteristics (Reference)

Inductance vs DC Current

Case Temperature vs DC Current (Method A)

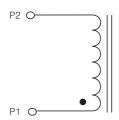


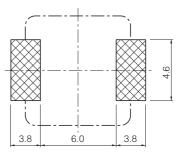
Dimensions in mm (not to scale)



Connection

Recommended land patterns in mm (not to scale)





■ As for Packaging Methods, Soldering Conditions and Safety Precautions (Power Choke Coils for Consumer use),

Please see Data Files



Guidelines and precautions regarding the technical information and use of our products described in this online catalog.

- If you want to use our products described in this online catalog for applications requiring special qualities or reliability, or for applications where the failure or malfunction of the products may directly jeopardize human life or potentially cause personal injury (e.g. aircraft and aerospace equipment, traffic and transportation equipment, combustion equipment, medical equipment, accident prevention, anti-crime equipment, and/or safety equipment), it is necessary to verify whether the specifications of our products fit to such applications. Please ensure that you will ask and check with our inquiry desk as to whether the specifications of our products fit to such applications use before you use our products.
- The quality and performance of our products as described in this online catalog only apply to our products when used in isolation. Therefore, please ensure you evaluate and verify our products under the specific circumstances in which our products are assembled in your own products and in which our products will actually be used.
- If you use our products in equipment that requires a high degree of reliability, regardless of the application, it is recommended that you set up protection circuits and redundancy circuits in order to ensure safety of your equipment.
- The products and product specifications described in this online catalog are subject to change for improvement without prior notice. Therefore, please be sure to request and confirm the latest product specifications which explain the specifications of our products in detail, before you finalize the design of your applications, purchase, or use our products.
- The technical information in this online catalog provides examples of our products' typical operations and application circuits. We do not guarantee the non-infringement of third party's intellectual property rights and we do not grant any license, right, or interest in our intellectual property.
- If any of our products, product specifications and/or technical information in this online catalog is to be exported or provided to non-residents, the laws and regulations of the exporting country, especially with regard to security and export control, shall be observed.

< Regarding the Certificate of Compliance with the EU RoHS Directive/REACH Regulations>

- The switchover date for compliance with the RoHS Directive/REACH Regulations varies depending on the part number or series of our products.
- When you use the inventory of our products for which it is unclear whether those products are compliant with the RoHS Directive/REACH Regulation, please select "Sales Inquiry" in the website inquiry form and contact us.

We do not take any responsibility for the use of our products outside the scope of the specifications, descriptions, guidelines and precautions described in this online catalog.