

Multilayer Ceramic Chip Capacitors

C1608CH2E102J080AA



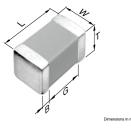






TDK item description C1608CH2E102JT****

Applications	Commercial Grade	
Feature	Mid Woltage (100 to 630V)	
Series	C1608 [EIA 0603]	
Status	Production	



	Size	
Length(L)	1.60mm ±0.10mm	
Width(W)	0.80mm ±0.10mm	
Thickness(T)	0.80mm ±0.10mm	
Terminal Width(B)	0.20mm Min.	
Terminal Spacing(G)		
Recommended Land Pattern (PA)	0.70mm to 1.00mm(Flow Soldering)	
neconimented Land Fattern (FA)	0.60mm to 0.80mm(Reflow Soldering)	
Recommended Land Pattern (PB)	0.80mm to 1.00mm(Flow Soldering)	
Recommended Land Fattern (FB)	0.60mm to 0.80mm(Reflow Soldering)	
Recommended Land Pattern (PC)	0.60mm to 0.80mm(Flow Soldering)	
neconimended Land Fattern (FC)	0.60mm to 0.80mm(Reflow Soldering)	

Electrical Characteristics		
Capacitance	1nF ±5%	
Rated Voltage	250VDC	
Temperature Characteristic	CH(0±60ppm/°C)	
Q (Min.)	1000	
Insulation Resistance (Min.)	10000ΜΩ	

Other		
Coldering Method	Wave (Flow)	
Soldering Method	Reflow	
AEC-Q200	No	
Packing	Punched (Paper)Taping [180mm Reel]	
Package Quantity	4000pcs	

[!] Images are for reference only and show exemplary products. ! This PDF document was created based on the data listed on the TDK Corporation website.

[!] All specifications are subject to change without notice.

C1608CH2E102J080AA

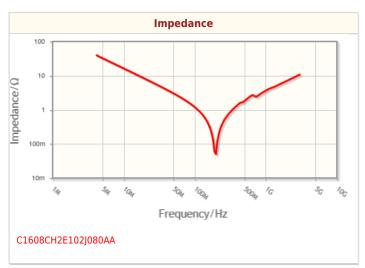


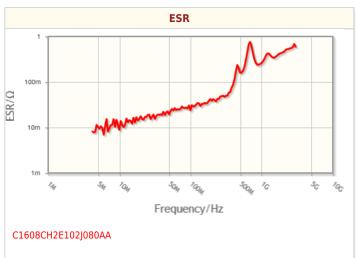


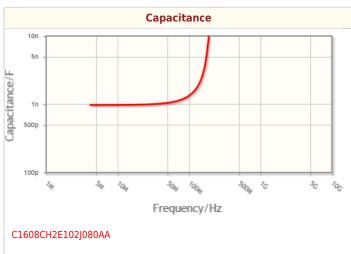


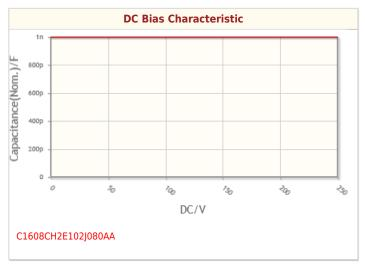


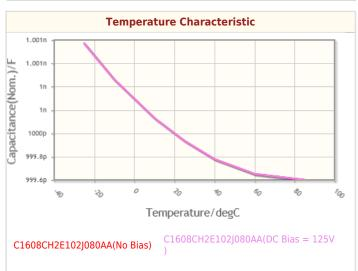
Characteristic Graphs(This is reference data, and does not guarantee the products characteristics.)











[!] Images are for reference only and show exemplary products.

[!] This PDF document was created based on the data listed on the TDK Corporation website.

[!] All specifications are subject to change without notice.

C1608CH2E102J080AA

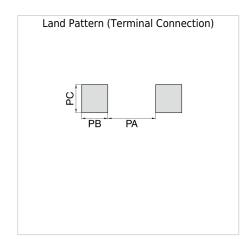








Associated Images



[!] This PDF document was created based on the data listed on the TDK Corporation website.

[!] All specifications are subject to change without notice.