Surface Mount

RF Transformer

0.01 to 100 MHz

T2.5-6T-KK81+ T2.5-6T-KK81



CASE STYLE: KK81

Maximum Ratings

Operating Temperature	-20°C to 85°C
Storage Temperature	-55°C to 100°C
RF Power	250mW
DC Current	30mA
Darmonant damage may easy if any	of these limits are avecade

Pin Connections

PRIMARY DOT	4
PRIMARY	6
SECONDARY DOT	3
SECONDARY	1
SECONDARY CT	2
NOT USED	5

Features

- wideband, 0.01 to 100 MHz
- excellent return loss
- also available with flat-pack (W38), plug-in (X65) leads

FREQUENCY

(MHz)

*Insertion Loss is referenced to mid-band loss, 0.2 dB typ.

Applications

RATIO

- impedance matching
- balanced to unbalanced transformation
- push-pull amplifiers

+RoHS Compliant

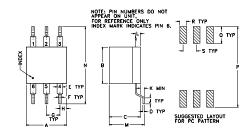
The +Suffix identifies RoHS Compliance. See our web site for RoHS Compliance methodologies and qualifications

1 dB

INSERTION LOSS*

2 dB

0.02-50



Outline Drawing

Outline Dimensions (inch)

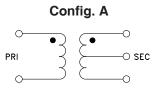
J	Н	G	F	E	D	С	В	Α
.05	.05	.100	.020	.042	.010	.23	.27	.30
1.27	1.27	2.54	0.51	1.07	0.25	5.84	6.86	7.62
wt	S	R	0	Р	N	М	- 1	K
	.100		.125			.26	.036	.020
0.50	2.54	1.27	3.18	15.24	14.61	6.60	0.91	0.51

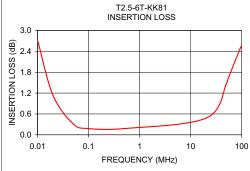
Typical Performance Data

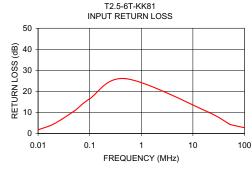
Transformer Electrical Specifications

3 dB

	QUENCY IN MHz)		INPUT R. LOSS (dB)
0	0.01	2.71	1.70
0	0.02	1.14	4.46
0	0.05	0.31	10.63
0	0.10	0.18	16.39
0	0.50	0.18	26.01
20	0.00	0.48	10.09
50	0.00	1.47	4.52
53	3.67	1.60	4.19
95	5.26	2.52	2.82
100	0.00	2.55	2.87







- A. Performance and quality attributes and conditions not expressly stated in this specification document are intended to be excluded and do not form a part of this specification document. B. Electrical specifications and performance data contained in this specification document are based on Mini-Circuit's applicable established test performance criteria and measurement ins C. The parts covered by this specification document are subject to Mini-Circuits standard limited warranty and terms and conditions (collectively "Standard Terms"): Purphasers of this part Electrical specifications and performance data contained in this specification document are based on Mini-Circuit's applicable established test performance criteria and measurement instructions.

 The parts covered by this specification document are subject to Mini-Circuits standard limited warranty and terms and conditions (collectively, "Standard Terms"); Purchasers of this part are entitled to the rights and benefits contained therein. For a full statement of the Standard Terms and the exclusive rights and remedies thereunder, please visit Mini-Circuits' website at www.minicircuits.com/MCLStore/terms.jsp