

# Multilayer Ceramic Chip Capacitors

## C1608X7R1H224K080AE









#### **TDK item description** C1608X7R1H224KT\*\*\*S

Applications	Commercial Grade  Please refer to Part No. CGA3E3X7R1H224K080AE for Automotive use.	
	Thease refer to fait No. COASESATITIZZAROUGAE for Automotive use.	
Feature	Soft Termination	
Series	C1608 [EIA 0603]	
Status	Production	



Size		
Length(L)	1.60mm +0.20,-0.10mm	
Width(W)	0.80mm +0.15,-0.10mm	
Thickness(T)	0.80mm +0.15,-0.10mm	
Terminal Width(B)	0.20mm Min.	
Terminal Spacing(G)	0.30mm Min.	
Recommended Land Pattern (PA)	0.70mm to 1.00mm(Flow Soldering)	
	0.60mm to 0.80mm(Reflow Soldering)	
Recommended Land Pattern (PB)	0.80mm to 1.00mm(Flow Soldering)	
Neconimented Land Lattern (FB)	0.60mm to 0.80mm(Reflow Soldering)	
Recommended Land Pattern (PC)	0.60mm to 0.80mm(Flow Soldering)	
neconfinenced Land Fattern (PC)	0.60mm to 0.80mm(Reflow Soldering)	

Electrical Characteristics		
Capacitance	220nF ±10%	
Rated Voltage	50VDC	
Temperature Characteristic	X7R(±15%)	
Dissipation Factor (Max.)	5%	
Insulation Resistance (Min.)	2272ΜΩ	

<b>O</b> ther		
Caldarina Mathad	Wave (Flow)	
Soldering Method	Reflow	
AEC-Q200	No	
Packing	Punched (Paper)Taping [180mm Reel]	
Package Quantity	4000pcs	

<sup>!</sup> Images are for reference only and show exemplary products. ! This PDF document was created based on the data listed on the TDK Corporation website.

<sup>!</sup> All specifications are subject to change without notice.

#### C1608X7R1H224K080AE

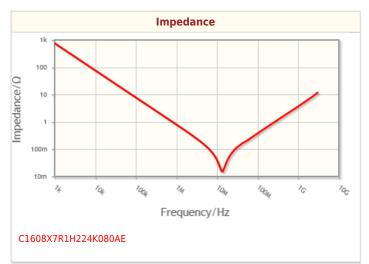


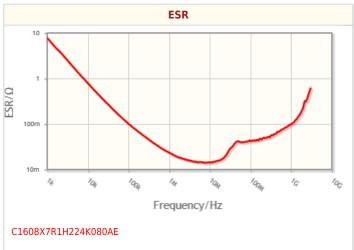


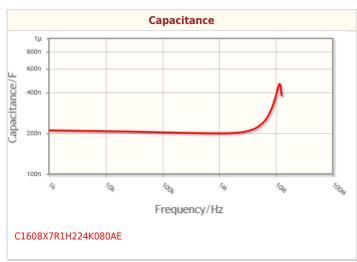


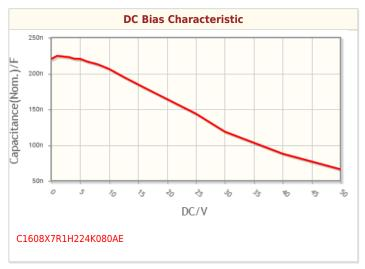


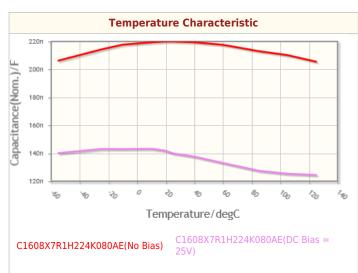
# Characteristic Graphs(This is reference data, and does not guarantee the products characteristics.)

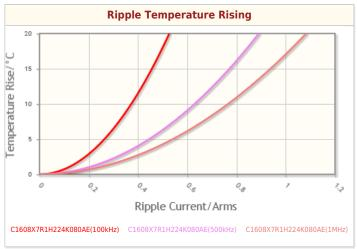












<sup>!</sup> Images are for reference only and show exemplary products.

<sup>!</sup> This PDF document was created based on the data listed on the TDK Corporation website.

<sup>!</sup> All specifications are subject to change without notice.

## C1608X7R1H224K080AE

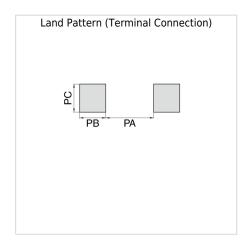








# **Associated Images**



<sup>!</sup> Images are for reference only and show exemplary products. ! This PDF document was created based on the data listed on the TDK Corporation website.

<sup>!</sup> All specifications are subject to change without notice.