

30mA Surface Mount Small Signal Diodes

■ Features

- · Low current rectification and high speed switching.
- Extremely small surface mount type.
- Silicon epitaxial planar chip, metal silicon junction.
- Suffix "G" indicates Halogen-free part, ex.RB751GG-40.
- Lead-free parts meet environmental standards of MIL-STD-19500 /228

■ Mechanical data

• Epoxy:UL94-V0 rated flame retardant

· Case: Molded plastic, SOD-723

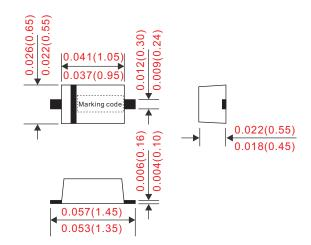
 Terminals: Solder plated, solderable per MIL-STD-750, Method 2026

• Polarity : Indicated by cathode band

• Weight: Approximated 0.00077 gram

■ Outline

SOD-723



Dimensions in inches and (millimeters)

■ Maximum ratings and electrical characteristics

Rating at 25° C ambient temperature unless otherwise specified. Single phase, half wave, 60Hz, resistive or inductive load. For capacitive load, derate current by 20%.

Parameter	Symbol	RB751G-40	LINUT	
Marking code		5	UNIT	
Maximum Recurrent Peak Reverse Voltage	V _{RM}	40	V	
Continuous reverse voltage	V _R	40	\ \ \ \	
Maximum Instantaneous Forward Voltage@1mA DC	V _F	0.37	V	
Power Dissipation	P _D	150	mW	
Thermal resistance junction to ambient	R _{eJA}	600	°C/W	
Operating Temperature	T,	-40 ~ +125	°C	
Storage temperature	T _{stg}	-40 ~ +125	°C	

Parameter	Conditions	Symbol	MIN.	TYP.	MAX.	UNIT
Mean rectifying current		I _o			30	mA
Forward surge current	8.3ms single half sine-wave superimposed on rate load (JEDEC method)	I _{FSM}			200	mA
Reverse current	V _R = 30V DC	I _R			0.5	uA
Capacitance between terminals	V _R = 1V DC, f = 1MHz	C _T		2		pF

Document ID : DS-22K1Z Issued Date : 2010/05/05 Revised Date : 2012/05/31

Revision: C



INSTANTANEOUS FORWARD CURRENT, (A)

30mA Surface Mount Small Signal Diodes

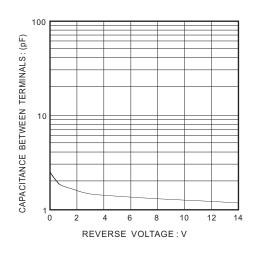
■ Rating and characteristic curves

FIG.1-TYPICAL FORWARD

CHARACTERISTICS 100u 125°C 10u 75°C REVERSE CURRENT, (uA) 1.0 u 25°C 0.1u 10n Typ. pulse measurement 1n 0 5 10 20 30 35 15 25 REVERSE VOLTAGE, (V)

FIG.2 - TYPICAL REVERSE

FIG.3-TYPICAL TERMINALS CAPACITANCE



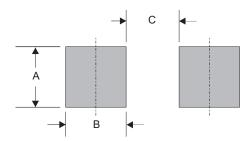
Document ID : DS-22K1Z Issued Date : 2010/05/05 Revised Date : 2012/05/31

Revision : C



30mA Surface Mount Small Signal Diodes

■ SOD-723 foot print



А	В	С
0.018 (0.45)	0.020 (0.50)	0.035 (0.90)

Dimensions in inches and (millimeters)

- CITC reserves the right to make changes to this document and its products and specifications at any time without notice.
- Customers should obtain and confirm the latest product information and specifications before final design, purchase or use.
- CITC makes no warranty, representation or guarantee regarding the suitability of its products for any particular purpose, nor does CITC assume any liability for application assistance or customer product design.
- CITC does not warrant or accept any liability with products which are purchased or used for any unintended or unauthorized application.
- No license is granted by implication or otherwise under any intellectual property rights of CITC.
- CITC products are not authorized for use as critical components in life support devices or systems without express written approval of CITC.

3