

DA Cascade Series, DAC-035-12-02 Thermoelectric Assembly

Innovative **Technology** for a **Connected** World

CASCADE SERIES DIRECT-TO-AIR THERMOELECTRIC ASSEMBLY

The DA Cascade Series is an Air to Air thermoelectric assembly (TEA) that offers dependable, compact performance by cooling objects via conduction. Heat is absorbed through a cold plate and dissipated thru a high density heat exchanger equipped with an air ducted shroud and brand name fan. The thermoelectric modules are custom designed multistage cascades to achieve a high temperature differential, which allows this series to reach colder temperatures than standard DA product offerings. Custom configurations and moisture protection options are available, however, MOQ applies.

FEATURES **V**ROHS

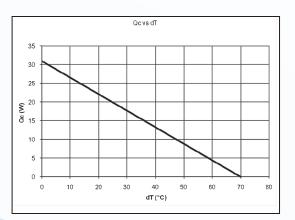
- Compact design
- Precise temperature control
- Reliable solid-state operation
- DC operation
- RoHS compliant

APPLICATIONS

- Analytical instrumentation
- Medical diagnostics
- Photonics laser systems
- Industrial instrumentation
- Food and beverage cooling

Specifications	
Cooling Power Qcmax (W)	31
Running Current (A)	4.8
Startup Current (A)	5.5
Nominal Voltage (V)	12
Max Voltage (V)	14
Power Input (W)	58
Operating Temperature (°C)	-10 to 54
Weight (kg)	1.2
MTBF (fans – hrs)	50,000
Performance Tolerance	±10%

PERFORMANCE CURVE



global solutions: local support...

Americas: +1.888.246.9050 Europe: +46.31.704.67.57 Asia: +86.755.2714.1166

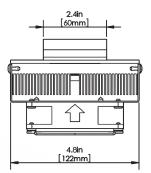
CLV-customerservice@lairdtech.com www.lairdtech.com/thermal

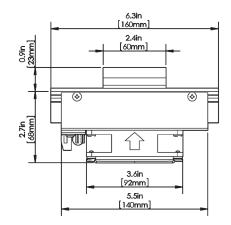


DA Cascade Series, DAC-035-12-02 Thermoelectric Assembly

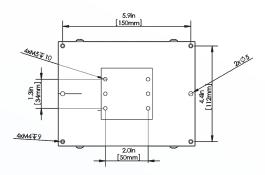
Innovative **Technology** for a **Connected** World

ISOMETRIC DRAWINGS

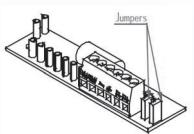




MOUNTING HOLE LOCATION



WIRING SCHEMATIC



Electrical connections:

"+": +TEM "-": -TEM "F+": +Fan(s)

"F— ": — Fan(s)

To use single supply: Lift the jumpers and rotate 90° to short-cut the pin pairs. Connect the unit to "+" & "-".

Warning: Single supply not applicable in heating mode or with PWM-regulation.

NOTES

For indoor use only Thermally Conductive Grease enclosed Overheating Thermostat: $75^{\circ}C \pm 5^{\circ}C$ on hot side heat sink surface

Overheating methostat. To $C \pm 5 C$ of not side heat sink su

THR-DS-DAC-035-12-02 0610

Any information furnished by Laird Technologies, Inc. and its agents is believed to be accurate and reliable All specifications are subject to change without notice. Responsibility for the use and application of Laird Technologies materials rests with the end user, since Laird Technologies and its agents cannot be aware of all potential uses. Laird Technologies makes no warantise as to the fitness, merchantability or suitability of any Laird Technologies materials or products for any specific or general uses. Laird Technologies shall not be liable for incidental or consequential damages of any kind. All Laird Technologies is materials as to the fitness, merchantability of use the liable for incidental or consequential damages of any kind. All Laird Technologies is materials as to the Laird Technologies from the end user, laird Technologies and the applications are subject to change without and the damages of any kind. All Laird Technologies is materials as to the Laird Technologies is compared to the second and the damages of any kind. All Laird Technologies, the Laird Technologies is compared to the area of any consequent to the Laird Technologies is the Laird Technologies is compared to the marks or registered trade marks of Laird Technologies is compared to the robust of the analysis of the taird Technologies is the taird Technologies. Nothing herein provides a license under any Laird Technologies and the property of third parties. Nothing herein provides a license under any Laird Technologies or any tind party intellectual property rights.