Coaxial **High Pass Filter**

50Ω 1200 to 3400 MHz

The Big Deal

- Low insertion loss
- High rejection
- Connectorized package





Product Overview

ZX75HP-755+ is a High pass filter in a rugged connectorized package covering 1200 to 3400 MHz. This filter will find its application in TV Broadcast, point-to-point military radio and cordless telephones. It has repeatable performance across production lots and consistent performance across temperature.

Key Features

Feature	Advantages
Low insertion loss	Can be used in high performance applications.
Good rejection	This enables the filter to attenuate spurious signals and reject harmonics for broad band frequency.
Connectorized package	The connectorized package is easy to interface with other devices and well suited for test setups.

A Performance and quality attributes and conditions not expressly stated in this specification document are intended to be excluded and do not form a part of this specification document. B. Electrical specifications and performance data contained in this specification document are based on Mini-Circuit's applicable established test performance criteria and measurement instructions. G. The parts covered by this specification document are subject to Mini-Circuits trandard limited warranty and terms and conditions (collectively, "Standard Terms"); Purchasers of this part are entitled to the rights and benefits contained therein. For a full statement of the Standard Terms and the exclusive rights and remedies thereunder, please visit Mini-Circuits' website at www.minicircuits.com/MCLStore/terms.jsp



www.minicircuits.com P.O. Box 350166, Brooklyn, NY 11235-0003 (718) 934-4500 sales@minicircuits.com

Coaxial **High Pass Filter**

50Ω 1200 to 3400 MHz

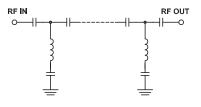
Features

- Wide band, 1200 MHz to 3400 MHz
- High rejection
- Connectorized package

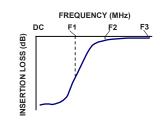
Applications

- TV Broadcast
- · Point-to-point military radio
- Cordless telephones

Functional Schematic



Typical Frequency Response



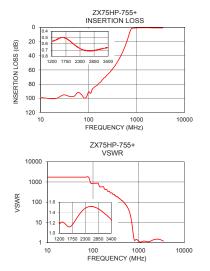


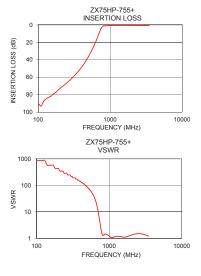


Permanent damage may occur if any of these limits are exceeded.

Typical Performance Data at 25°C

Frequency	Insertion Loss	VSWR
(MHz)	(dB)	(:1)
10	98.90	1737.18
160	79.76	579.06
260	65.37	289.53
380	50.91	157.93
490	37.52	91.43
540	31.19	69.49
630	19.33	34.07
695	10.38	12.89
725	6.49	6.66
755	3.45	3.25
795	1.49	1.54
1000	0.68	1.23
1200	0.56	1.17
1500	0.51	1.15
1850	0.54	1.23
2130	0.63	1.41
2620	0.71	1.52
2910	0.70	1.46
3250	0.67	1.33
3400	0.66	1.26





A Performance and quality attributes and conditions not expressly stated in this specification document are intended to be excluded and do not form a part of this specification document. B. Electrical specifications and performance data contained in this specification document are based on Mini-Circuit's applicable established test performance criteria and measurement instructions. C. The parts covered by this specification document are subject to Mini-Circuit's tandard limited warranty and terms and conditions (collectively, "Standard Terms"); Purchasers of this part are entitled to the rights and benefits contained therein. For a full statement of the Standard Terms and the exclusive rights and remedies thereunder, please visit Mini-Circuits' website at www.minicircuits.com/MCLStore/terms.jsp

Mini-Circuits

www.minicircuits.com P.O. Box 350166, Brooklyn, NY 11235-0003 (718) 934-4500 sales@minicircuits.com

REV.A M151121 ZX75HP-755+ EDU1700 URJ 150514 Page 2 of 3





CASE STYLE: KE1467 Connectors Model SMA-M\F ZX75HP-755-S+

Electrical Specifications at 25°C

•							
Parameter		F#	Frequency (MHz)	Min.	Тур.	Max.	Unit
Stop Band	Rejection Loss	DC-F1	DC-540	20	30	-	dB
	VSWR	DC-F1	DC-540	-	74	-	:1
Pass Band	Insertion Loss	F2-F3	1200-3400	-	0.8	1.5	dB
	VSWR	F2-F3	1200-3400	-	1.6	-	:1

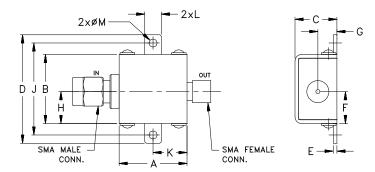
High Pass Filter



Coaxial Connections

INPUT SMA-Male OUTPUT SMA-Female

Outline Drawing



Outline Dimensions (inch)

G	F	E	D	С	В	А
.21	.349	.04	1.18	.46	.75	0.74
5.33	8.86	1.02	29.97	11.68	19.05	18.80
wt		Μ	L	K	J	н
grams		.09	.18	.37	1.00	.349
24.4		2.29	4.57	9.40	25.40	8.86

Notes A. Performance and quality attributes and conditions not expressly stated in this specification document are intended to be excluded and do not form a part of this specification document. B. Electrical specifications and performance data contained in this specification document are based on Mini-Circuit's applicable established test performance criteria and measurement instructions. C. The parts covered by this specification document are subject to Mini-Circuit's tandard Terms and conditions (collectively, "Standard Terms"). Purchasers of this part are entitled to the rights and benefits contained therein. For a full statement of the Standard Terms and the exclusive rights and remedies thereunder, please visit Mini-Circuit's website at www.minicircuits.com/MCLStore/terms.jsp **Mini-Circuits**