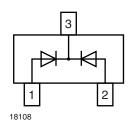
HAY. www.vishay.com

Vishay Semiconductors

Small Signal Switching Diode, Dual





FEATURES

- Silicon Epitaxial Planar Diode
- · Fast switching dual diode with common cathode
- AEC-Q101 qualified
- Base P/N-G3 green, commercial grade
- Material categorization: For definitions of compliance please see <u>www.vishay.com/doc?99912</u>



HALOGEN

FREE <u>GREEN</u> (5-2008)

MECHANICAL DATA

Case: SOT-23 Weight: approx. 8.1 mg Packaging codes/options:

18/10K per 13" reel (8 mm tape), 10K/box

08/3K per 7" reel (8 mm tape), 15K/box

PARTS TABLE				
PART	ORDERING CODE	INTERNAL CONSTRUCTION	TYPE MARKING	REMARKS
BAV70-G	BAV70-G3-08 or BAV70-G3-18	Dual diodes common cathode	JJG	Tape and reel

ABSOLUTE MAXIMUM RATINGS (T _{amb} = 25 °C, unless otherwise specified)					
PARAMETER	TEST CONDITION	SYMBOL	VALUE	UNIT	
Peak reverse voltage		V _{RRM}	70	V	
Reverse voltage		V _R	70	V	
Forward current (continuous)		I _F	250	mA	
	t _p = 1 μs	I _{FSM}	2	A	
Non repetitive peak forward current	t _p = 1 ms	I _{FSM}	1	A	
	t _p = 1 s	I _{FSM}	0.5	A	
Power dissipation ⁽¹⁾		P _{tot}	350	mW	

Note

⁽¹⁾ Device on fiberglass substrate

THERMAL CHARACTERISTICS (T _{amb} = 25 °C, unless otherwise specified)					
PARAMETER	TEST CONDITION	SYMBOL	VALUE	UNIT	
Thermal resistance junction to ambient air ⁽¹⁾		R _{thJA}	430	K/W	
Junction temperature		Тj	150	°C	
Storage temperature range		T _{stg}	- 65 to + 150	°C	
Operating temperature range		T _{op}	- 55 to + 150	C°	

Note

⁽¹⁾ Device on fiberglass substrate

1

www.vishay.com

BAV70-G

Vishay Semiconductors

ELECTRICAL CHARACTERISTICS (T _{amb} = 25 °C, unless otherwise specified)						
PARAMETER	TEST CONDITION	SYMBOL	MIN.	TYP.	MAX.	UNIT
Forward valtage	I _F = 1 mA	V _F			0.715	V
	I _F = 10 mA	VF			0.855	V
Forward voltage	I _F = 50 mA	V _F			1	V
	I _F = 150 mA	V _F			1.25	V
	V _R = 70 V	I _R			2500	nA
Reverse current	$V_{R} = 70 \text{ V}, \text{ T}_{j} = 150 ^{\circ}\text{C}$	I _R			50	μA
	V _R = 25 V, T _j = 150 °C	I _R			30	μA
Diode capacitance	$V_R = 0 V, f = 1 MHz$	CD			1.5	pF
Reverse recovery time	I_F = 10 mA to i_R = 1 mA, V_R = 6 V, R_L = 100 Ω	t _{rr}			6	ns

TYPICAL CHARACTERISTICS (T_{amb} = 25 °C, unless otherwise specified)

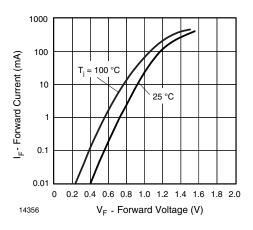


Fig. 1 - Forward Current vs. Forward Voltage

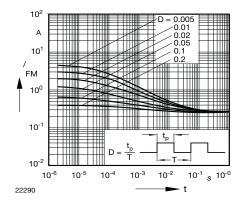


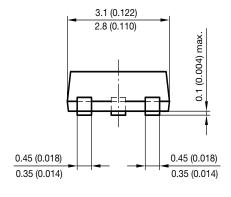
Fig. 2 - Peak forward current/ $_{FM} = f(t_p)$

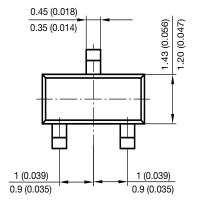
For technical questions within your region: <u>DiodesAmericas@vishay.com</u>, <u>DiodesAsia@vishay.com</u>, <u>DiodesEurope@vishay.com</u> THIS DOCUMENT IS SUBJECT TO CHANGE WITHOUT NOTICE. THE PRODUCTS DESCRIBED HEREIN AND THIS DOCUMENT ARE SUBJECT TO SPECIFIC DISCLAIMERS, SET FORTH AT <u>www.vishay.com/doc?91000</u>

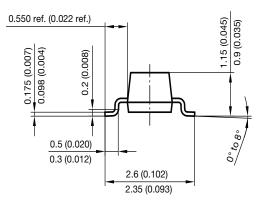


Vishay Semiconductors

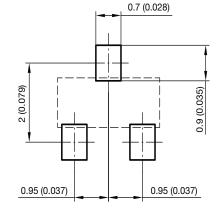
PACKAGE DIMENSIONS in millimeters (inches): SOT-23







Foot print recommendation:



Document no.: 6.541-5014.01-4 Rev. 8 - Date: 23.Sept.2009 17418

Rev. 1.0, 16-May-13 3 Document Number: 85420 For technical questions within your region: DiodesAmericas@vishay.com, DiodesAsia@vishay.com, DiodesEurope@vishay.com THIS DOCUMENT IS SUBJECT TO CHANGE WITHOUT NOTICE. THE PRODUCTS DESCRIBED HEREIN AND THIS DOCUMENT ARE SUBJECT TO SPECIFIC DISCLAIMERS, SET FORTH AT www.vishay.com/doc?91000



Vishay

Disclaimer

ALL PRODUCT, PRODUCT SPECIFICATIONS AND DATA ARE SUBJECT TO CHANGE WITHOUT NOTICE TO IMPROVE RELIABILITY, FUNCTION OR DESIGN OR OTHERWISE.

Vishay Intertechnology, Inc., its affiliates, agents, and employees, and all persons acting on its or their behalf (collectively, "Vishay"), disclaim any and all liability for any errors, inaccuracies or incompleteness contained in any datasheet or in any other disclosure relating to any product.

Vishay makes no warranty, representation or guarantee regarding the suitability of the products for any particular purpose or the continuing production of any product. To the maximum extent permitted by applicable law, Vishay disclaims (i) any and all liability arising out of the application or use of any product, (ii) any and all liability, including without limitation special, consequential or incidental damages, and (iii) any and all implied warranties, including warranties of fitness for particular purpose, non-infringement and merchantability.

Statements regarding the suitability of products for certain types of applications are based on Vishay's knowledge of typical requirements that are often placed on Vishay products in generic applications. Such statements are not binding statements about the suitability of products for a particular application. It is the customer's responsibility to validate that a particular product with the properties described in the product specification is suitable for use in a particular application. Parameters provided in datasheets and / or specifications may vary in different applications and performance may vary over time. All operating parameters, including typical parameters, must be validated for each customer application by the customer's technical experts. Product specifications do not expand or otherwise modify Vishay's terms and conditions of purchase, including but not limited to the warranty expressed therein.

Except as expressly indicated in writing, Vishay products are not designed for use in medical, life-saving, or life-sustaining applications or for any other application in which the failure of the Vishay product could result in personal injury or death. Customers using or selling Vishay products not expressly indicated for use in such applications do so at their own risk. Please contact authorized Vishay personnel to obtain written terms and conditions regarding products designed for such applications.

No license, express or implied, by estoppel or otherwise, to any intellectual property rights is granted by this document or by any conduct of Vishay. Product names and markings noted herein may be trademarks of their respective owners.