



ISD400-7312 ISD400

**OPTICAL DATA TRANSMISSION** 



# OPTICAL DATA TRANSMISSION



# Ordering information

Туре	Part no.
ISD400-7312	1071579

Other models and accessories → www.sick.com/ISD400



## Detailed technical data

### Performance

Transmission range	0.2 m 200 m
Light source	Laser, red (660 nm) Laser, infrared (785 nm)
Laser class	1M
Typ. light spot size (distance)	1.75 m (at 100 m)
Aperture angle	1° (sender) 1.5° (receiver)

#### Interfaces

Data transmission rate	100 Mbit/s
Switching output	HIGH: U <sub>v</sub> – 3 V, LOW: < 2 V
Data interface	Ethernet
Switching input	$V_s$ : sender deactivated

## Mechanics/electronics

Supply voltage $V_{\rm s}$	DC 18 V 30 V
Power consumption	$\leq$ 3.6 W $^{1)}$ $^{2)}$
Housing material	AlSi12
Connection type	1 x Ethernet female connector M12, 4-pin, D-coded 1 x power supply male connector M12, 4-pin, A-coded
Weight	Approx. 800 g
Frequency	F2

<sup>1)</sup> Without load.

### Ambient data

Enclosure rating	IP 65
Protection class	III
Electromagnetic compatibility (EMC)	EN 61000-6-2 / EN 61000-6-4 <sup>1)</sup>
Ambient temperature operation	-20 °C +55 °C
Storage temperature	-40 °C +75 °C

 $<sup>^{1)}\,\</sup>mathrm{This}$  is a Class A device. This device can cause radio interference in living quarters.

<sup>&</sup>lt;sup>2)</sup> At 24 V.

#### Max. rel. humidity (not condensing)

90 %, Non-condensing

71.7

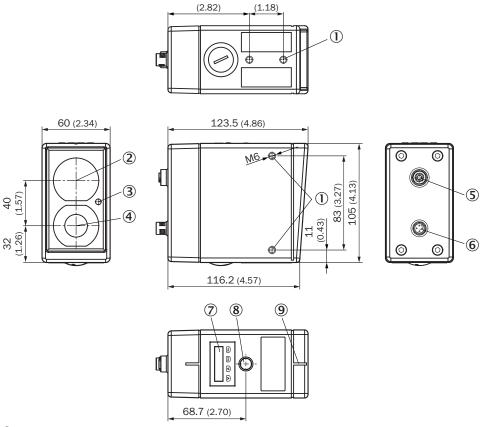
30

#### General notes

#### Note

Setting up a data transmission path requires a pair of devices, where one device has frequency F1 (ISD400-7xx1) and the other device has frequency F2 (ISD400-7xx2). A wide variety of Ethernet protocols can be used in protocol-free transmission (e.g., PROFINET, PROFIsafe, EtherNet/IP, EtherCAT, TCP/IP, etc.).

### Dimensional drawing (Dimensions in mm (inch))



- ① Threaded mounting hole M6
- ② Center of optical axis, sender
- ③ Receive indicator
- ④ Center of optical axis, receiver
- ⑤ Ethernet female connector M12, 4-pin, D-coded
- Power supply male connector M12, 4-pin, A-coded
- ⑦ Display with pushbuttons
- ® Optical adjustment aid
- Alignment sight

 $<sup>^{1)}</sup>$  This is a Class A device. This device can cause radio interference in living quarters.

## OPTICAL DATA TRANSMISSION

## Connection type

Dx100 Ethernet female connector, M12, 4-pin, D-coded



Dx100 PROFIBUS/PROFINET/CANopen/Ethernet/IP, M12 male connector, 4-pin, A-coded

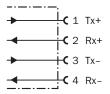


## Connection diagram

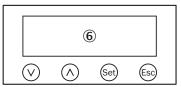
Voltage supply connection diagram



Ethernet M12 female connector, 4-pin



## Adjustment possible



⑤ Liquid crystal display with function keys

#### Recommended accessories

Other models and accessories → www.sick.com/ISD400

	Brief description	Туре	Part no.
Terminal and alignment brackets			

# OPTICAL DATA TRANSMISSION

Brief description	Туре	Part no.
Alignment unit for DME4000/ISD400, aluminum, anodised	BEF-DME/ISD	2046052

# SICK AT A GLANCE

SICK is one of the leading manufacturers of intelligent sensors and sensor solutions for industrial applications. A unique range of products and services creates the perfect basis for controlling processes securely and efficiently, protecting individuals from accidents and preventing damage to the environment.

We have extensive experience in a wide range of industries and understand their processes and requirements. With intelligent sensors, we can deliver exactly what our customers need. In application centers in Europe, Asia and North America, system solutions are tested and optimized in accordance with customer specifications. All this makes us a reliable supplier and development partner.

Comprehensive services complete our offering: SICK LifeTime Services provide support throughout the machine life cycle and ensure safety and productivity.

For us, that is "Sensor Intelligence."

# **WORLDWIDE PRESENCE:**

Contacts and other locations -www.sick.com

