

Micro Commercial Components



Micro Commercial Components 20736 Marilla Street Chatsworth CA 91311 Phone: (818) 701-4933 (818) 701-4939 Fax:

Features

- Both the DTC123J chip and DTA123J chip in a package
- Mounting possible with SOT-363 automatic mounting machines.
- Transistor elements are independent, eliminating interference.
- Halogen free available upon request by adding suffix "-HF" Lead Free Finish/RoHS Compliant ("P" Suffix designates RoHS Compliant. See ordering information)
- Epoxy meets UL 94 V-0 flammability rating
- Moisure Sensitivity Level 1

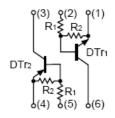
T_{R1} Absolute maximum ratings @ 25°C

Symbol	Parameter	Value	Unit
V _{cc}	Supply voltage	50	V
V _{IN}	Input voltage	-5~12	V
lo	Output current	100	mA
I _{C(MAX)}	Collector Current	100	mA
Pd	Power dissipation	150	mW
Tj	Junction temperature	150	°C
T _{stg}	Storage temperature	-55~150	°C

T_{R1} Electrical Characteristics @ 25°C

Symbol	Parameter	Min	Тур	Max	Unit
V _{I(off)}	Input voltage (V _{CC} =5V, I _O =100µA)	0.5			V
V _{I(on)}	(V _O =0.3V, I _O =5mA)			1.1	V
V _{O(on)}	Output voltage (I ₀ /I _I =5mA/0.25mA)		0.1	0.3	V
I,	Input current (V _I =5V)			3.6	mA
I _{O(off)}	Output current (V _{cc} =50V, V _I =0)			0.5	μA
G	DC current gain (V ₀ =5V, I ₀ =10mA)	80			
R₁	Input resistance	1.54	2.2	2.86	KΩ
R_2/R_1	Resistance ratio	17	21	26	
f⊤	Transition frequency (V _{CE} =10V, I _E =5mA, f=100MHz)		250		MHz

Equivalent circuit

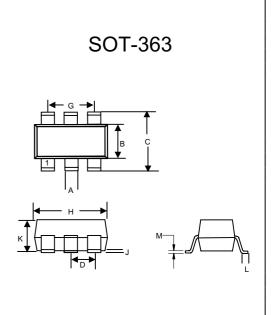


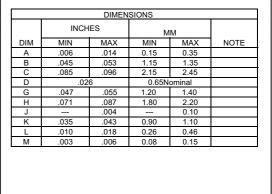
Marking :D10



UMD10N

Digital Transistors





UMD10N



T_{R2} Absolute maximum ratings (Ta=25°C)

Parameter	Symbol	Limits	Unit	
Supply voltage	V _{CC}	-50	V	
Input voltage	V _{IN}	-12~5	V	
Output ourrout	I ₀	-100		
Output current	I _{C(MAX)}	-100	mA	
Power dissipation	Pd	150	mW	
Junction temperature	Tj	150	°C	
Storage temperature Ts		-55~150	°C	

T_{R2} Electrical characteristics (Ta=25°C)

Parameter	Symbol	Min.	Тур	Max.	Unit	Conditions
Input voltage	V _{I(off)}	-0.5			V	V _{CC} =-5V, I _O =-100µA
input voltage	V _{I(on)}			-1.1	v	V _O =-0.3V, I _O =-5mA
Output voltage	V _{O(on)}		-0.1	-0.3	V	I _O /I _I =-5mA/-0.25mA
Input current	lı			-3.6	mA	V _I =-5V
Output current	I _{O(off)}			-0.5	μA	V _{CC} =-50V, V _I =0
DC current gain	GI	80				V ₀ =-5V, I ₀ =-10mA
Input resistance	R ₁	1.54	2.2	2.86	KΩ	-
Resistance ratio	R_2/R_1	17	21	26		-
Transition frequency	f _T		250		MHz	V _{CE} =-10V, I _E =-5mA, f=100MHz

www.mccsemi.com



Ordering Information :

Device	Packing		
(Part Number)-TP	Tape&Reel3Kpcs/Reel		

Note : Adding "-HF" suffix for halogen free, eg. Part Number-TP-HF

*****IMPORTANT NOTICE*****

Micro Commercial Components Corp. reserves the right to make changes without further notice to any product herein to make corrections, modifications, enhancements, improvements, or other changes. *Micro Commercial Components Corp*. does not assume any liability arising out of the application or use of any product described herein; neither does it convey any license under its patent rights, nor the rights of others. The user of products in such applications shall assume all risks of such use and will agree to hold *Micro Commercial Components Corp*. and all the companies whose products are represented on our website, harmless against all damages.

LIFE SUPPORT

MCC's products are not authorized for use as critical components in life support devices or systems without the express written approval of Micro Commercial Components Corporation.

CUSTOMER AWARENESS

Counterfeiting of semiconductor parts is a growing problem in the industry. Micro Commercial Components (MCC) is taking strong measures to protect ourselves and our customers from the proliferation of counterfeit parts. MCC strongly encourages customers to purchase MCC parts either directly from MCC or from Authorized MCC Distributors who are listed by country on our web page cited below. Products customers buy either from MCC directly or from Authorized MCC Distributors are genuine parts, have full traceability, meet MCC's quality standards for handling and storage. **MCC will not provide any warranty coverage or other assistance for parts bought from Unauthorized Sources.** MCC is committed to combat this global problem and encourage our customers to do their part in stopping this practice by buying direct or from authorized distributors.

www.mccsemi.com