RoHS



PTC Thermistors, Lug Sensors for Over-Temperature Protection



QUICK REFERENCE DATA				
PARAMETER	VALUE	UNIT		
Resistance at 25 °C (R ₂₅)	20 to 100	Ω		
Nominal working temperature (T _n)	70 to 150	°C		
Tolerance on T _n	± 5	°C		
Maximum voltage (AC or DC)	30	V		
Thermal time constant	~ 8	S		
Operating temperature range (1)	-20 to 165	°C		
Dissipation factor	5	mW/K		
Storage temperature	-25 to +155	°C		
Weight	~ 2	g		

Note

⁽¹⁾ Max operating temperature range is T_n +15 °C, indicated value is for T_n = 150 °C.

FEATURES

- Well-defined protection temperature levels
- Fast reaction time (< 30 s in still air)
- Accurate resistance for ease of circuit design
- Excellent long term behavior (< 1 °C or 5 % after 1000 h at T_n +15 °C)
- Wide range of protection temperatures (70 °C to 150 °C)
- Small size and rugged
- Material categorization: for definitions of compliance please see www.vishay.com/doc?99912

APPLICATIONS

Over-temperature protection and control in:

- Industrial electronics
- Power electronics
- Motor protection

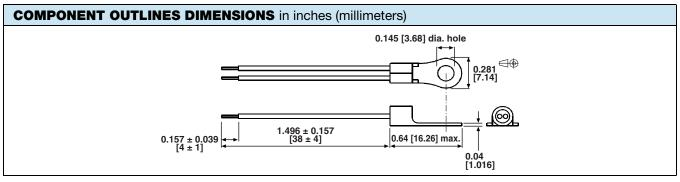
DESCRIPTION

These PTC sensing thermistors consist of a medium resistivity doped $BaTiO_3$ ceramic chip lead (Pb)-free soldered with AWG#24 PTFE insulated stranded and tinned copper wires and mounted in a metal lug barrel. The lug barrel is marked with the Tn value (ex T120).

PACKAGING

PTC thermistors are available in 200 pieces bulk packed.

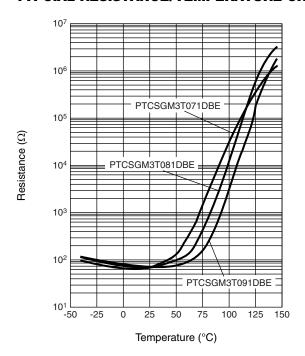
NOMINAL WORKING TEMPERATURES AND ORDERING INFORMATION				
NOMINAL WORKING TEMPERATURE		R _{min.} at T _n + 5 °C R _{min.} a	+ 5 °C R _{min.} at T _n + 15 °C (Ω)	ORDERING PART NUMBERS
T _n (°C)		(Ω)		LUG DEVICE
70	570	570	4000	PTCSGM3T071DBE
80	550	1330	4000	PTCSGM3T081DBE
90	550	1330	4000	PTCSGM3T091DBE
100	550	1330	4000	PTCSGM3T101DBE
110	550	1330	4000	PTCSGM3T111DBE
120	550	1330	4000	PTCSGM3T121DBE
130	550	1330	4000	PTCSGM3T131DBE
140	550	1330	4000	PTCSGM3T141DBE
150	550	1330	4000	PTCSGM3T151DBE

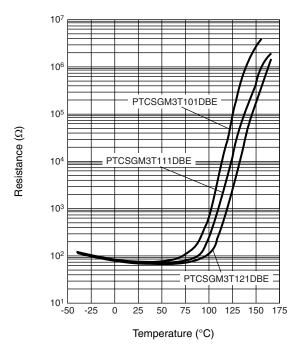


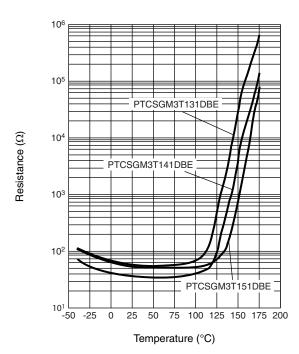
Revision: 15-Dec-15 1 Document Number: 29018



TYPCIAL RESISTANCE/TEMPERATURE CHARACTERISTIC









Vishay BCcomponents

APPLICATION SPECIFIC DATA

Negative Temperature Coefficient (NTC) thermistors are well known for temperature sensing. What is not well known, however, is that Positive Temperature Coefficient (PTC) thermistors can be used for thermal protection. Although their operating principles are similar, the applications are very different; whereas NTC thermistors sense and measure temperature over a defined range, PTC thermistors switch at one particular temperature.

Just like thermostats they protect such equipment and components as motors, transformers, power transistors and thyristors against over temperature. A PTC thermistor is less expensive than a thermostat, and its switch temperature can be more accurately specified. It is also smaller and easier to design-in to electronic circuitry.

So how does it work? The PTC thermistor is mounted in thermal contact with the equipment to be protected, and connected into the bridge arm of a comparator circuit, such as shown in Fig. 1. At normal temperature, the PTC thermistor resistance (R_p) is lower than R_s (see Fig. 2), so the comparator's output voltage V_0 will be low. If an equipment over temperature occurs, the PTC thermistor will quickly heat up to its trigger or nominal reference temperature T_n , whereupon its resistance will increase to a value much higher than T_n , causing T_n to switch to a high level sufficient to activate an alarm, relay or power shutdown circuit.

APPLICATION EXAMPLES

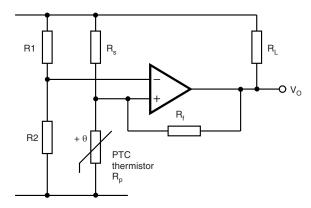


Fig. 1 - Typical comparator circuit

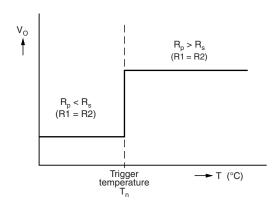


Fig. 2 - Typical switch characteristic



Legal Disclaimer Notice

Vishay

Disclaimer

ALL PRODUCT, PRODUCT SPECIFICATIONS AND DATA ARE SUBJECT TO CHANGE WITHOUT NOTICE TO IMPROVE RELIABILITY, FUNCTION OR DESIGN OR OTHERWISE.

Vishay Intertechnology, Inc., its affiliates, agents, and employees, and all persons acting on its or their behalf (collectively, "Vishay"), disclaim any and all liability for any errors, inaccuracies or incompleteness contained in any datasheet or in any other disclosure relating to any product.

Vishay makes no warranty, representation or guarantee regarding the suitability of the products for any particular purpose or the continuing production of any product. To the maximum extent permitted by applicable law, Vishay disclaims (i) any and all liability arising out of the application or use of any product, (ii) any and all liability, including without limitation special, consequential or incidental damages, and (iii) any and all implied warranties, including warranties of fitness for particular purpose, non-infringement and merchantability.

Statements regarding the suitability of products for certain types of applications are based on Vishay's knowledge of typical requirements that are often placed on Vishay products in generic applications. Such statements are not binding statements about the suitability of products for a particular application. It is the customer's responsibility to validate that a particular product with the properties described in the product specification is suitable for use in a particular application. Parameters provided in datasheets and / or specifications may vary in different applications and performance may vary over time. All operating parameters, including typical parameters, must be validated for each customer application by the customer's technical experts. Product specifications do not expand or otherwise modify Vishay's terms and conditions of purchase, including but not limited to the warranty expressed therein.

Except as expressly indicated in writing, Vishay products are not designed for use in medical, life-saving, or life-sustaining applications or for any other application in which the failure of the Vishay product could result in personal injury or death. Customers using or selling Vishay products not expressly indicated for use in such applications do so at their own risk. Please contact authorized Vishay personnel to obtain written terms and conditions regarding products designed for such applications.

No license, express or implied, by estoppel or otherwise, to any intellectual property rights is granted by this document or by any conduct of Vishay. Product names and markings noted herein may be trademarks of their respective owners.