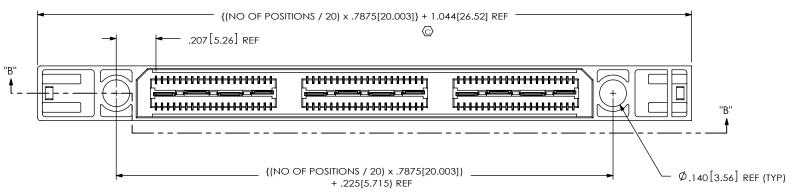


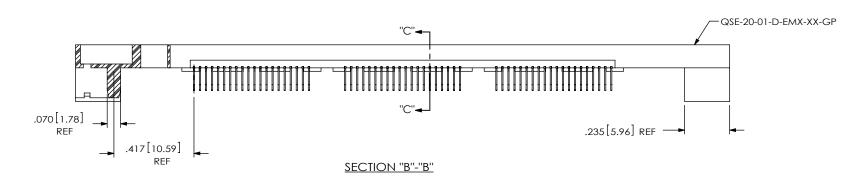
REVISION AE

FIG 2

-GP: GUIDE POST (DIFFERENT AS SHOWN, OTHERWISE SAME AS FIG 1) (60 POSITION MAX)

(ONLY AVAILABLE WITH -EM2 OPTION)

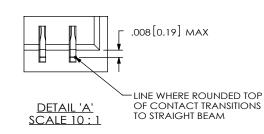






SECTION "C"-"C"

CRITICAL DIMENSION INSPECTION INSTRUCTION TABLE	
ASSEMBLY OPERATION	in-process inspection
FILL C-162-XX-X	C1, C2, C4*, C5*, C7, C8
FILL T-1G13-01-X	C6
WHERE APPLICABLE *	



PROPRIETARY NOTE THIS DOCUMENT CONTAINS CONFIDENTIAL AND

PROPRIETARY INFORMATION AND ALL DESIGN,
MANUFACTURING, REPRODUCTION, USE, PATENT RIGHTS AND SALES RIGHTS ARE EXPRESSLY RESERVED BY SAMTEC, INC. THIS DOCUMENT SHALL NOT BE DISCLOSED, IN WHOLE OR PART, TO ANY UNAUTHORIZED PERSON OR ENTITY NOR REPRODUCED. TRANSFERRED OR INCORPORATED IN ANY OTHER PROJECT IN ANY MANNER WITHOUT THE EXPRESS WRITTEN CONSENT OF SAMTEC, INC.

DO NOT SCALE DRAWING

SHEET SCALE: 2:1



DESCRIPTION:

.8mm EDGE MOUNT HS SOCKET ASSEMBLY

520 PARK EAST BLVD, NEW ALBANY, IN 47150

PHONE: 812-944-6733 FAX: 812-948-5047 e-Mail info@SAMTEC.com code 55322

QSE-XXX-01-X-D-EMX-XX

BY: DEAN P

5/24/2000

SHEET 2 OF 2

F:\DWG\MISC\MKTG\QSE-XXX-01-X-D-EMX-XX-MKT.SLDDRW