



Spec No.: DS30-2006-141Effective Date: 09/20/2006

Revision: -

LITE-ON DCC

RELEASE

BNS-OD-FC001/A4

LITEON LITE-ON ELECTRONICS, INC.

Property of Lite-On Only

FEATURES

- *LARGE, BRIGHT, UNIFORM LIGHT EMITTING AREAS.
- *LOW POWER REQUIREMENT.
- *EXCELLENT ON-OFF CONTRAST.
- *CAN BE USED WITH PANEL AND LEGEND MOUNT.
- *WIDE VIEWING ANGLE.
- * SOLID STATE RELIABILITY.
- *CATEGORIZED FOR LIGHT OUTPUT.
- *LEAD-FREE PACKAGE(ACCORDING TO ROHS)

DESCRIPTION

The LTA-171CB is a rectangular bar array light source display, designed for a variety of applications where a large bright source of light is required. This device utilizes Blue LED chips, which are made from InGaN on Sic substrate and has gray face and white segments

DEVICE

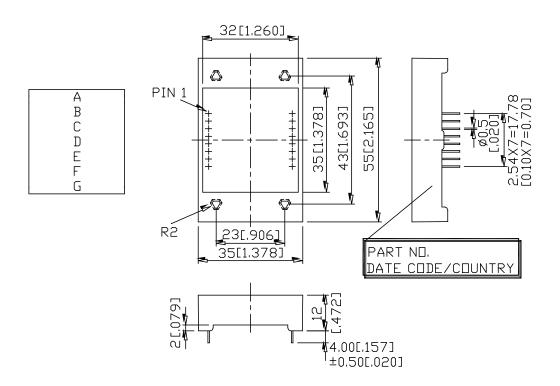
PART NO.	DESCRIPTION		
InGaN BLUE			
LTA-171CB	DIRECT DRIVE		

PAGE: PART NO.: LTA-171CB(FOR POESCH ONLY) 1 of 5

LITE-ON ELECTRONICS, INC.

Property of Lite-On Only

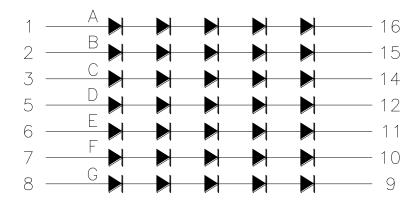
PACKAGE DIMENSIONS



NOTES: 1. All dimensions are in millimeters. Tolerances are \pm 0.25 mm unless otherwise note.

2. Pin tip's shift tolerance is \pm 0.4 mm.

INTERNAL CIRCUIT DIAGRAM



PART NO.: LTA-171CB(FOR POESCH ONLY)
PAGE: 2 of 5

LITEON LITE-ON ELECTRONICS, INC.

Property of Lite-On Only

PIN CONNECTION

No.	CONNECTION			
1	ANODE A			
2	ANODE B			
3	ANODE C			
4	NO CONNECTION			
5	ANODE D			
6	ANODE E			
7	ANODE F			
8	ANODE G			
9	CATHODE G			
10	CATHODE F			
11	CATHODE E			
12	CATHODE D			
13	NO CONNECTION			
14	CATHODE C			
15	CATHODE B			
16	CATHODE A			

PART NO.: LTA-171CB(FOR POESCH ONLY) PAGE: 3 of 5

LITEON LITE-ON ELECTRONICS, INC.

Property of Lite-On Only

ABSOLUTE MAXIMUM RATING AT Ta=25°C

PARAMETER	MAXIMUM RATING	UNIT		
Power Dissipation Per Segment	70	mW		
Peak Forward Current Per Segment (Frequency 1Khz, 10% duty cycle)	100	mA		
Continuous Forward Current Per Segment	30	mA		
Derating Linear From 25°C Per Segment	0.4	mA/°C		
Reverse Voltage Per Segment	5	V		
Operating Temperature Range	-35°C to +105°C			
Storage Temperature Range	-35°C to +105°C			

Soldering Conditions: 1/16 inch below seating plane for 3 seconds at 260°C,

or temperature of unit (during assembly) not over max. temperature rating above

ELECTRICAL / OPTICAL CHARACTERISTICS AT Ta=25°C

PARAMETER	SYMBOL	MIN.	TYP.	MAX.	UNIT	TEST CONDITION
Average Luminous	т.,	12700	20507		امديد	I-, 10 A
Intensity Per Bar	Iv	13700	30507		μcd	I _F =10mA
Peak Emission Wavelength	λр		468		nm	I _F =20mA
Spectral Line Half-Width	Δλ		25		nm	I _F =20mA
Dominant Wavelength	λd		470		nm	I _F =20mA
Forward Voltage, Per Bar	V_{F}		16.5	19.0	V	I _F =20mA
Reverse Current, Per Bar	IR			100	μΑ	V _R =25V
Luminous Intensity Matching Ration (Similar Light Area)	Iv-m			2:1		If=10mA

Note: Luminous intensity is measured with a light sensor and filter combination that approximates the CIE (Commision Internationale De L'Eclairage) eye-response curve.

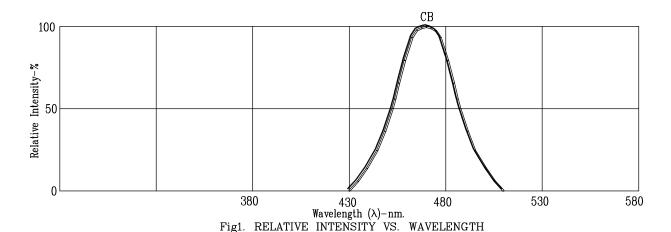
PART NO.: LTA-171CB(FOR POESCH ONLY) PAGE: 4 of 5

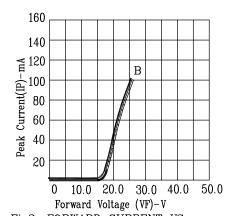
LITE-ON ELECTRONICS, INC.

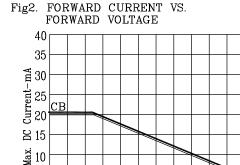
Property of Lite-On Only

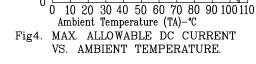
TYPICAL ELECTRICAL / OPTICAL CHARACTERISTIC CURVES

(25°C Ambient Temperature Unless Otherwise Noted)









5

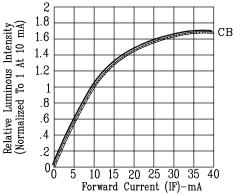


Fig3. RELATIVE LUMINOUS INTENSITY VS. FORWARD CURRENT 180 CB 100 80

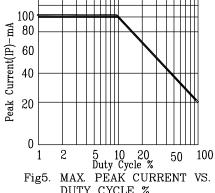


Fig5. MAX. PEAK CURRENT VS. DUTY CYCLE % (REFRESH RATE 1KHz)

NOTE: CB=InGaN Blue

PART NO.: LTA-171CB(FOR POESCH ONLY)

PAGE: 5 of 5