


PLL Synthesizer Module

Description

The plerowTM PLL synthesizer module was designed for use in wireless and wireline systems in a wide range of frequency from 50 MHz to 6 GHz. ASB's PLL provides exceptionally low spurious and phase noise performance with fast locking time and low current consumption. All products are available in a surface-mount type package.



Specifications

Parameter	Unit	Min.	Typical	Max.
Frequency Range	MHz		1642.5	
Output Power	dBm		3	
Supply Voltage	V		5	
Current Consumption	mA		30	
2 nd Harmonics	dBc		-25	
Spurious Level	dBc		-65	
Reference Frequency	MHz		10	
Reference Input Level	dBm		0	
Phase Noise (C / N)				
@ 1 kHz			-78	
@ 10 kHz	dBc/Hz		-100	
@ 100 kHz			-118	
Output Impedance	Ω		50	
Operating Temp. Range	°C	-40	25	85
Package Type & Size	mm	SMT, 12.7W×12.7L×3H		

¹⁾ Measurement conditions are as follows: T = 25 °C, V_{CC} = 5 V, Freq. = 1642.5 MHz, 50 ohm system.

More Information

Website: www.asb.co.kr E-mail: sales@asb.co.kr

Tel: (82) 42-528-7220 Fax: (82) 42-528-7222

ASB Inc., 44-14, Techno 10-ro, Yuseong-gu Daejeon, 305-510,

Korea

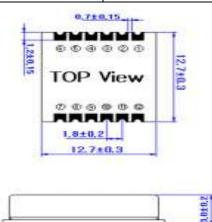
1/2 <u>www.asb.co.kr</u> April 2016

²⁾ The phase noise tolerance could be within +/- 2 dBc/Hz depending upon the noise applied to PLL from the dc power supplier.

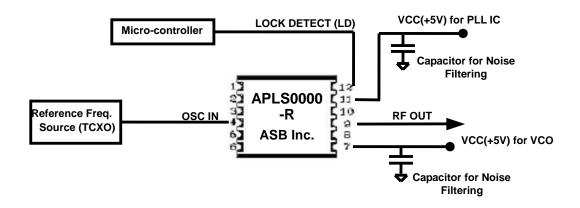


Outline Drawing

Туре	Dimension	
PLL IC + VCO + ROM	12.7 x 12.7 x 3	



Pin Out for PLL						
Pin No.	Application	Pin No.	Application			
1	GROUND	7	VCC (VCO)			
2	GROUND	9	RF OUT			
3	GROUND	11	VCC (PLL)			
4	OSC IN	12	LOCK DETECT			
All other Pins are Grounded / Internal ROM						



Copyright ©2006-2017 ASB Inc. All rights reserved. Datasheet subject to change without notice. ASB assumes no responsibility for any errors which may appear in this datasheet. No part of the datasheet may be copied or reproduced in any form or by any means without the prior written consent of ASB.

2/2 www.asb.co.kr April 2016