MLF1005G1R2KT000









Applications	Commercial Grade	
Feature	Shield Magnetic Shield Multilayer Multilayer Ferrite Core	
Series Type	MLF	
Status	Production	
Brand	TDK	



	Size	
Length(L)	1.00mm ±0.05mm	
Width(W)	0.50mm ±0.05mm	
Thickness(T)	0.50mm ±0.05mm	
Recommended Land Pattern (A)	0.50mm Nom.	
Recommended Land Pattern (B)	0.40mm Nom.	
Recommended Land Pattern (C)	0.50mm Nom.	

Electrical Characteristics			
Inductance	1.2μH ±10% at 10MHz		
Rated Current (L Change) [Typ.]			
Rated Current (L Change) [Max.]			
Rated Current (Temperature Rise) [Typ.]			
Rated Current (Temperature Rise) [Max.]	35mA		
DC Resistance [Typ.]	550mΩ		
DC Resistance [Max.]	790mΩ		
Self Resonant Frequency [Min.]	110MHz		
Self Resonant Frequency [Typ.]	230MHz		
Q [Min.]	30		
Q [Typ.]	60		

Other		
Operating Temp. Range (Including Self-Temp. Rise)	-55 to 125°C	
Caldavina Makhad	Reflow	
Soldering Method	Iron Soldering	
AEC-Q200	No	
Packing	Punched (Paper)Taping [180mm Reel]	
Package Quantity	10000pcs	
Weight	0.0012g	

[!] Images are for reference only and show exemplary products. ! This PDF document was created based on the data listed on the TDK Corporation website.

[!] All specifications are subject to change without notice.



MLF1005G1R2KT000

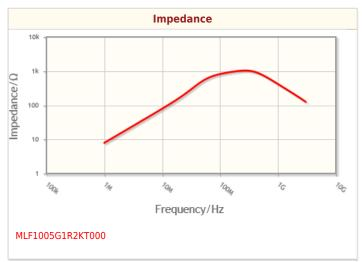


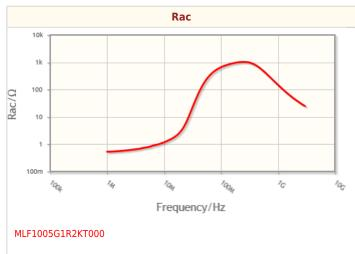


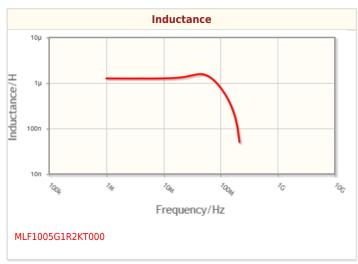


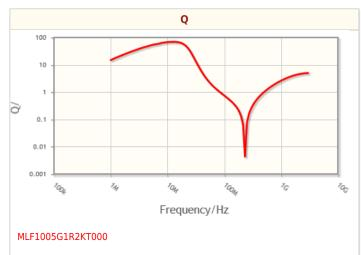


Characteristic Graphs(This is reference data, and does not guarantee the products characteristics.)









[!] Images are for reference only and show exemplary products.

[!] This PDF document was created based on the data listed on the TDK Corporation website.

[!] All specifications are subject to change without notice.



MLF1005G1R2KT000

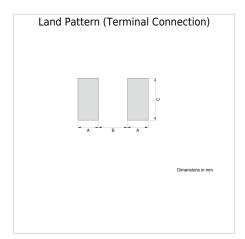








Associated Images



[!] Images are for reference only and show exemplary products. ! This PDF document was created based on the data listed on the TDK Corporation website.

[!] All specifications are subject to change without notice.