

### Multilayer Ceramic Chip Capacitors

# CGA4J3X7R1C225K125AB



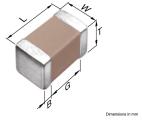






#### TDK item description CGA4J3X7R1C225KT\*\*\*\*

Applications	Automotive Grade	
Feature	General General (Up to 50V)  AEC-Q200 AEC-Q200	
Series	CGA4(2012) [EIA 0805]	
Status	Production	



Size		
Length(L)	2.00mm ±0.20mm	
Width(W)	1.25mm ±0.20mm	
Thickness(T)	1.25mm ±0.20mm	
Terminal Width(B)	0.20mm Min.	
Terminal Spacing(G)	0.50mm Min.	
Recommended Land Pattern (PA)	1.00mm to 1.30mm(Flow Soldering)	
recommended Land Fattern (FA)	0.90mm to 1.20mm(Reflow Soldering)	
Recommended Land Pattern (PB)	1.00mm to 1.20mm(Flow Soldering)	
Neconimended Land Fattern (FB)	0.70mm to 0.90mm(Reflow Soldering)	
Recommended Land Pattern (PC)	0.80mm to 1.10mm(Flow Soldering)	
necommended Land rattern (i C)	0.90mm to 1.20mm(Reflow Soldering)	

Electrical Characteristics		
Capacitance	2.2μF ±10%	
Rated Voltage	16VDC	
Temperature Characteristic	X7R(±15%)	
Dissipation Factor (Max.)	7.5%	
Insulation Resistance (Min.)	45ΜΩ	

Other		
Soldering Method	Wave (Flow)	
	Reflow	
AEC-Q200	Yes	
Packing	Blister (Plastic)Taping [180mm Reel]	
Package Quantity	2000pcs	

<sup>!</sup> Images are for reference only and show exemplary products.

<sup>!</sup> This PDF document was created based on the data listed on the TDK Corporation website.

<sup>!</sup> All specifications are subject to change without notice.

# **Multilayer Ceramic Chip Capacitors**

#### CGA4J3X7R1C225K125AB

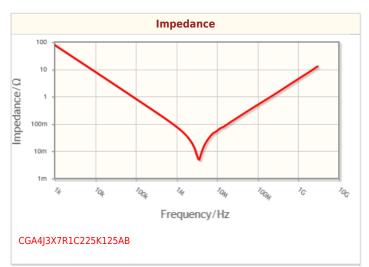


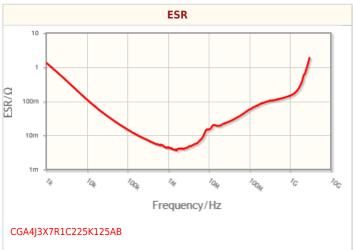


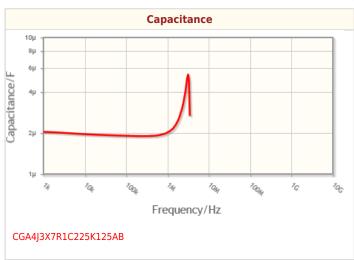


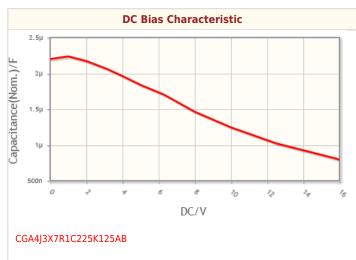


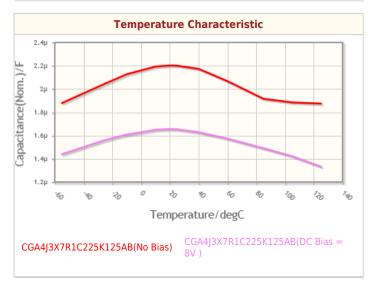
## Characteristic Graphs(This is reference data, and does not guarantee the products characteristics.)

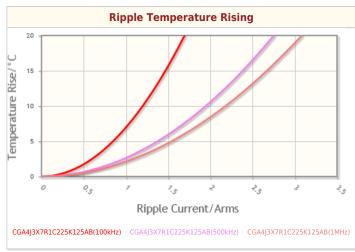












<sup>!</sup> Images are for reference only and show exemplary products.

<sup>!</sup> This PDF document was created based on the data listed on the TDK Corporation website.

<sup>!</sup> All specifications are subject to change without notice.

# CGA4J3X7R1C225K125AB

Multilayer Ceramic Chip Capacitors

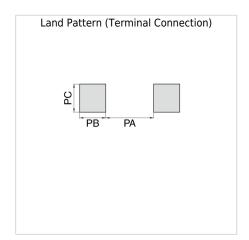








# **Associated Images**



<sup>!</sup> This PDF document was created based on the data listed on the TDK Corporation website.

<sup>!</sup> All specifications are subject to change without notice.