

Directly mounts to target PCB (needs tooling

holes) with hardware

Minimum real estate required

Compression plate distributes evenly

Δ	Socket Base: Black anodized 7075 Aluminum.
2	Socket Base: Black anodized 7075 Aluminum. Height = 6 mm.

<u></u>	Compression Plate: Black anodized 7075 Aluminum. Thickness = 12 mm.
	1 methods = 12 mm.

Compression Screw: Clear anodized 7075 Aluminum Height = 27 mm, Fluted Knob
fieight – 27 min, Futed Khoo

ogo Pin:	
11000000	Hand

Plungers - Hardened Steel/ Gold plated Barrel - Copper Alloy/ Gold plated Spring - Stainless Steel/ Gold wire

Pogo Pin Guides: Ultem 1000.

Socket Base Screw: Socket Head Cap Screw, 18-8 SS, 0-80 Thread, 3/4" long.

Backing Plate: Black anodized 7075 Aluminum

Insulation Plate: FR4/G10

Pogo Pin Guide Screw: Pan head phillips, 18-8 SS, 0-80 thread, 3/16" long.

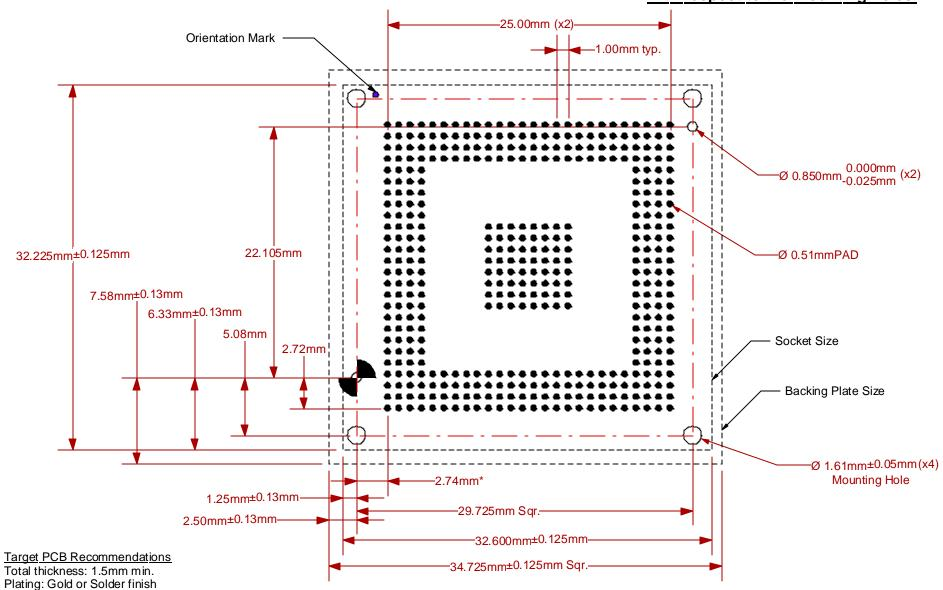
Latch: Black anodized 7075 Aluminum.

All Tolerances: ±0.125mm (unless stated otherwise). Materials and specifications are subject to change without notice.

PAGE 1 of 4

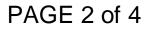
	SS-BGA416E-01 Drawing	Status: Released	Scale:	1.25:1	Rev: B
© 2004 IRONWOOD ELECTRONICS, INC. PO BOX 21151 ST. PAUL, MN 55121	Drawing: H. Hansen		Date: 5/7/04		
	Tele: (651) 452-8100 www.ironwoodelectronics.com	File: SS-BGA416E-01 Dwg		Modified: 1/	21/05

<u>*Note: BGA pattern is not symmetrical with respect to the mounting holes.</u>

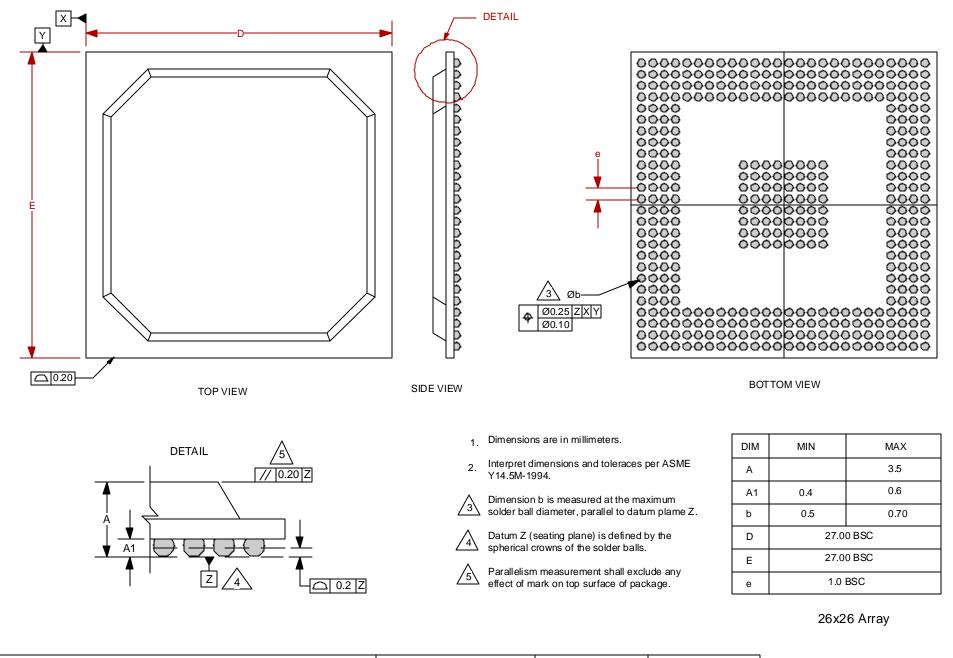


Recommended PCB Layout Tolerances: ±0.025mm [±0.001"] unless stated otherwise.

SS-BGA416E-01 Drawing	Status: Released	Scale	: 3:1	Rev: B
© 2004 IRONWOOD ELECTRONICS, INC. PO BOX 21151 ST. PAUL, MN 55121	Drawing: H. Hansen	Date: 5/7/04		04
Tele: (651) 452-8100 www.ironwoodelectronics.com	File: SS-BGA416E-01 Dwg		Modified: 1/2	21/05

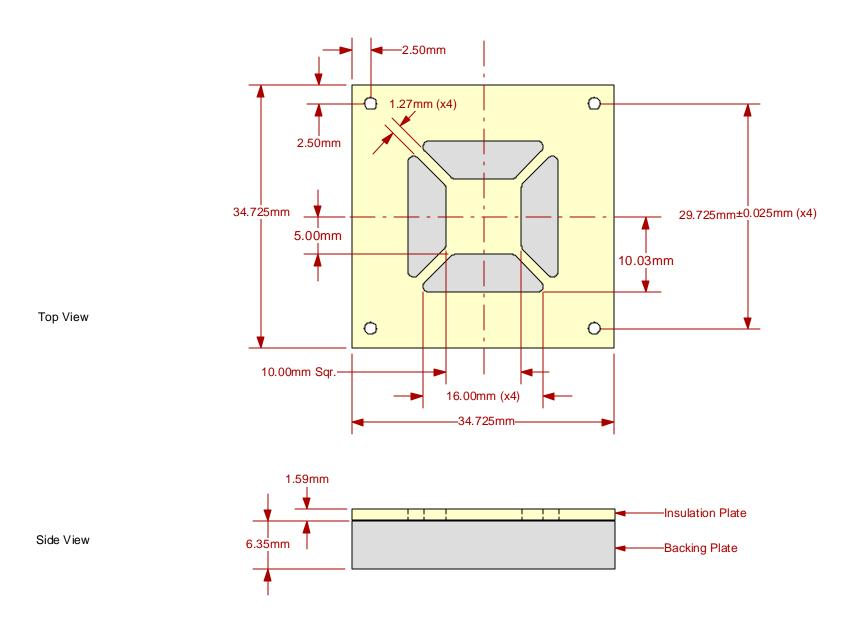


Compatible BGA Spec



SS-BGA416E-01 Drawing	Status: Released	Scale:		Rev: B	
© 2004 IRONWOOD ELECTRONICS, INC. PO BOX 21151 ST. PAUL, MN 55121	Drawing: H. Hansen		Date: 5/7/04		
Tele: (651) 452-8100 www.ironwoodelectronics.com	File: SS-BGA416E-01 Dwg		Modified: 1/21/05		

PAGE 3 of 4



All dimensions are in mm. All tolerences are +/- 0.125mm. (Unless stated otherwise)

Description: Backing Plate with Insulation Plate

SS-BGA416E-01 Drawing	Status: Released	Scale:		Rev: B	
© 2004 IRONWOOD ELECTRONICS, INC. PO BOX 21151 ST. PAUL, MN 55121	Drawing: H. Hansen		Date: 5/7/04		
Tele: (651) 452-8100 www.ironwoodelectronics.com	File: SS-BGA416E-01 Dwg		Modified: 1/2	21/05	

PAGE 4 of 4