Multilayer Ceramic Chip Capacitors

1 of 3 Creation Date : May 19, 2017 (GMT)

C2012X7R1E105K125AB



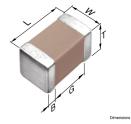






TDK item description C2012X7R1E105KT****

Applications	Commercial Grade Please refer to Part No. CGA4J3X7R1E105K125AB for Automotive use.	
Feature	General General (Up to 50V)	
Series	C2012 [EIA 0805]	
Status	Production (Not Recommended for New Design)	



Size		
Length(L)	2.00mm ±0.20mm	
Width(W)	1.25mm ±0.20mm	
Thickness(T)	1.25mm ±0.20mm	
Terminal Width(B)	0.20mm Min.	
Terminal Spacing(G)	0.50mm Min.	
Recommended Land Pattern (PA)	1.00mm to 1.30mm(Flow Soldering)	
recommended Land Fattern (PA)	0.90mm to 1.20mm(Reflow Soldering)	
Recommended Land Pattern (PB)	1.00mm to 1.20mm(Flow Soldering)	
Neconinenced Land Fattern (FD)	0.70mm to 0.90mm(Reflow Soldering)	
Recommended Land Pattern (PC)	0.80mm to 1.10mm(Flow Soldering)	
necommended Land Fattern (FC)	0.90mm to 1.20mm(Reflow Soldering)	

	Electrical Characteristics	
Capacitance	1μF ±10%	
Rated Voltage	25VDC	
Temperature Characteristic	X7R(±15%)	
Dissipation Factor (Max.)	5%	
Insulation Resistance (Min.)	500ΜΩ	

Other	
Soldering Method	Wave (Flow)
Soldering Metriod	Reflow
AEC-Q200	No
Packing	Blister (Plastic)Taping [180mm Reel]
Package Quantity	2000pcs

[!] Images are for reference only and show exemplary products. ! This PDF document was created based on the data listed on the TDK Corporation website.

[!] All specifications are subject to change without notice.

C2012X7R1E105K125AB

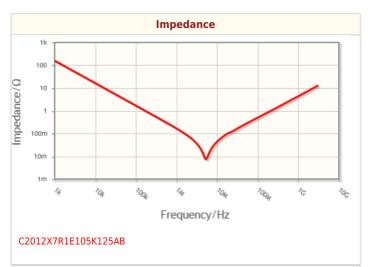


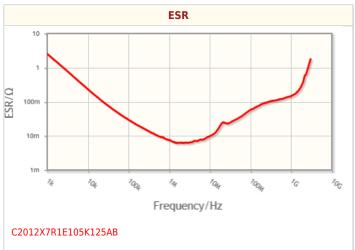


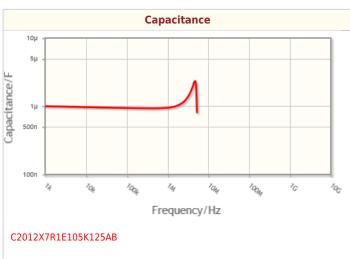


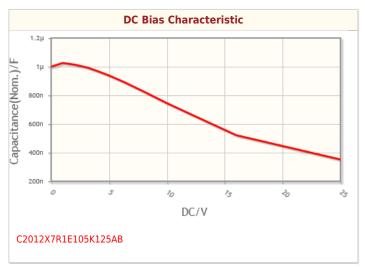


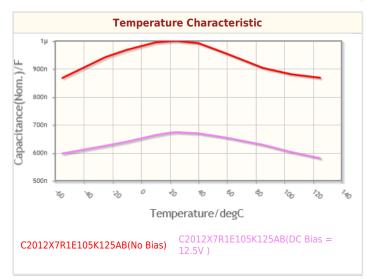
Characteristic Graphs(This is reference data, and does not guarantee the products characteristics.)

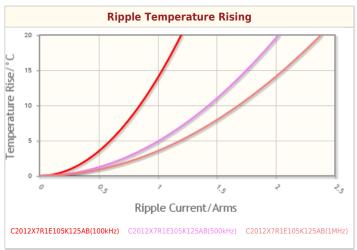












[!] Images are for reference only and show exemplary products.

[!] This PDF document was created based on the data listed on the TDK Corporation website.

[!] All specifications are subject to change without notice.

C2012X7R1E105K125AB

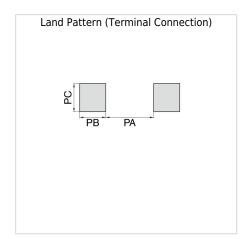








Associated Images



[!] Images are for reference only and show exemplary products. ! This PDF document was created based on the data listed on the TDK Corporation website.

[!] All specifications are subject to change without notice.