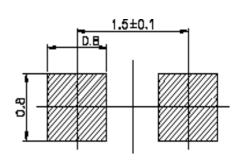


Absolute Maximum Ratings (Ta=25°C) For reflow soldering

Symbol	Spec	Unit
VR	5	V
IF	30	mA
Тор	-25~+80	°C
Tstg	-30~+85	°C
Pd	78	mW
lFp	100	mA
	VR IF Top Tstg Pd	VR 5 IF 30 Top -25~+80 Tstg -30~+85 Pd 78



Notes: Tolerances Unless Dimension ±0.1mm,Angle±0.5",Unit=mm

DATE:05/20/2004

REV.

cosmo
ELECTRONICS CORPORATION

KL192CBX

NO. 61L02001 SHEET 2 OF 8

1

Electro-optical Characteristics at Ta=25 $^\circ\!\!\mathbb{C}$

SMD LED :

Codo for		Lighting color Material	Electro-optical Data (20mA)				Wavelength (nm) typ		•		
				Vf		Iv		(1)	(1111) (9)		Reverse
Code for parts	Material			Max	Min	Тур.	λd	λp	λ	Current IR(uA)@VR=5V	
KL-192C	ЗX	Blue	InGaN	3.6	4.0	25	50	470	468	26	100

The Reliability criteria of SMD LED

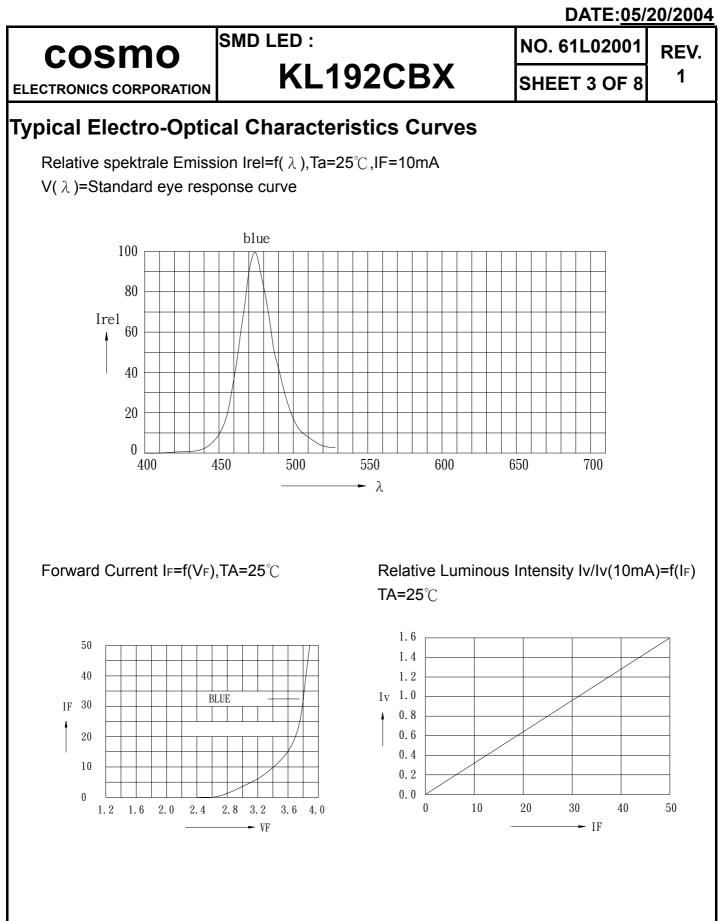
Item	Symbol	Test Condition	Limit			
			Min	Max		
Forward Voltage	VF	IF=10mA	—	U.S.L*1.2		
Reverse Current	IR	VR=5V	—	U.S.L*2.0		
Power	PO	IF=10mA	L.S.L*0.7	_		

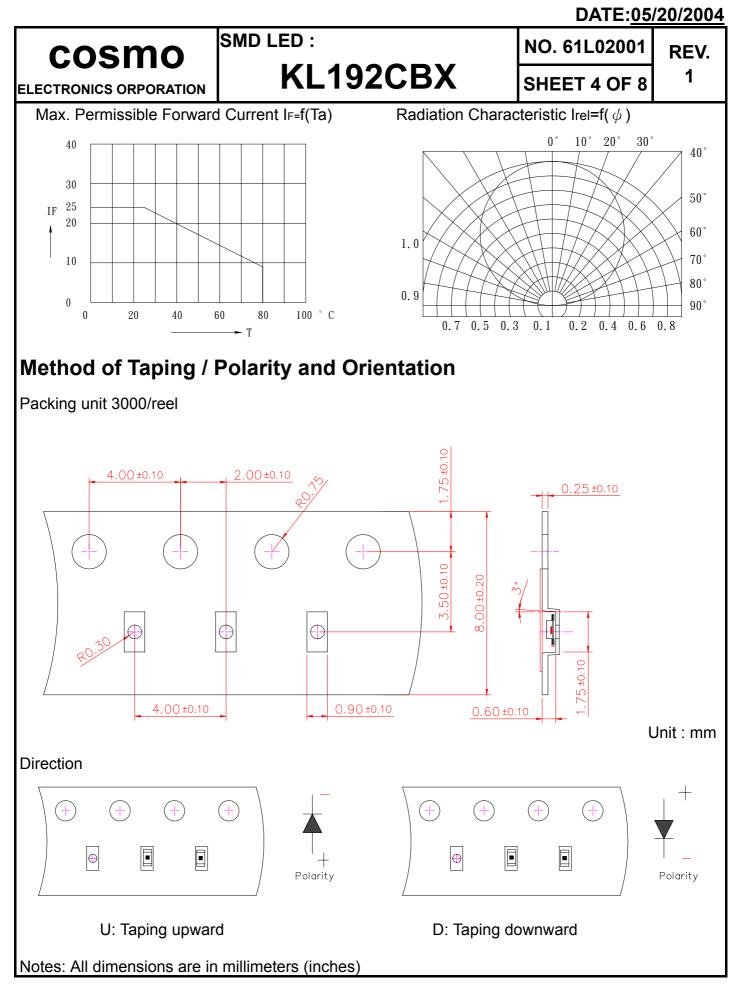
*U.S.L: Upper Standard Level

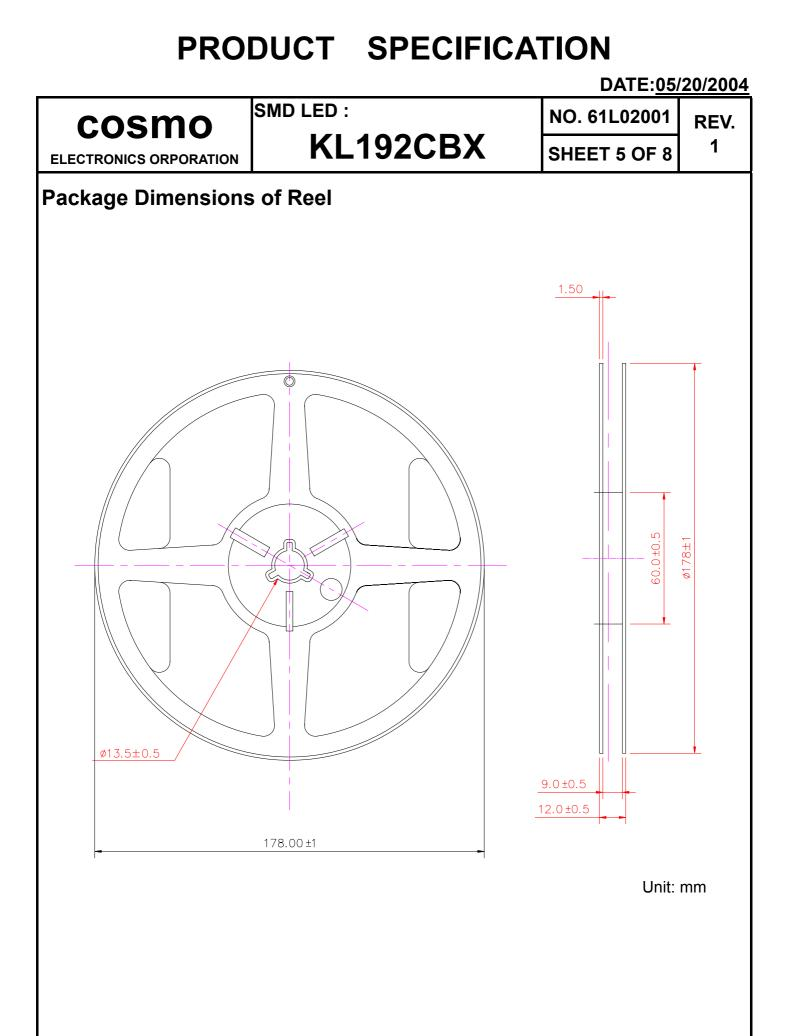
*L.S.L: Lower Standard Level

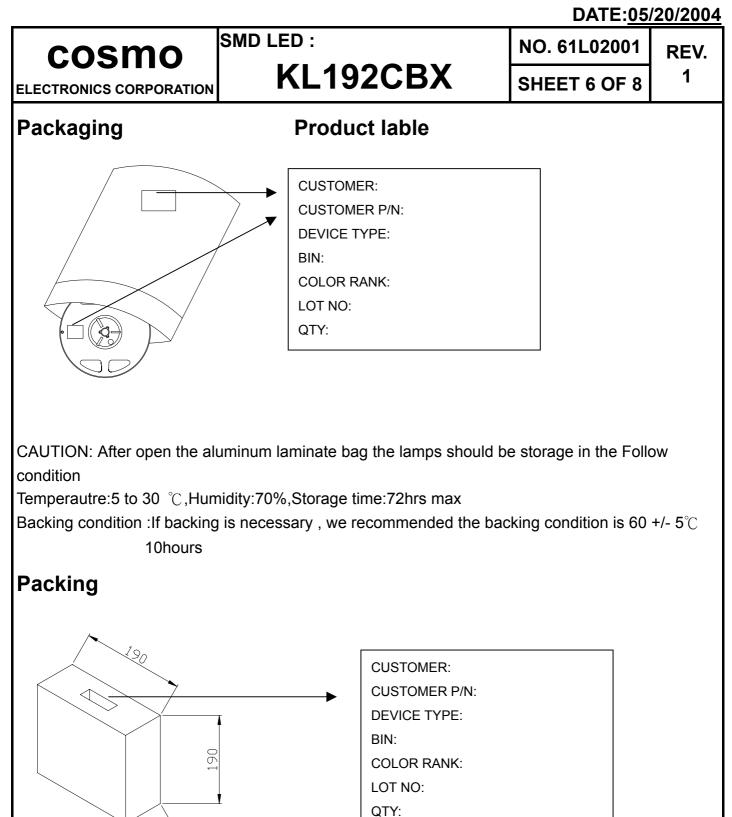
Results of Reliability Test

NO	Item	Test Condition	TestHours/ Cycles	Sample NO	Ac / Re
1	Temperature Cycle	H:+100°C 30min ∫ 5min L: -40°C 30min	100CYCES	11 PCS	0 / 1
2	High Temperature Storage	Temp : 100 ℃	500HRS	11 PCS	0 / 1
3	Low Temperature Storage	Temp : -40℃	500HRS	11 PCS	0 / 1
4	DC Operating Life	IF: 20mA	500HRS	11 PCS	0 / 1
5	High Temperature / High Humidity	60℃ / 90% RH	500HRS	11 PCS	0 / 1









15

DATE:05/20/2004

cosmo

KL192CBX

NO. 61L02001 SHEET 7 OF 8

REV. 1

ELECTRONICS CORPORATION

Cautions for use

Over-current-proof

Customer must apply resistors for protection ,others slight voltage shit will cause big current change (Burn out will happen).

Storage time

The operation of temperature and RH are : $5^{\circ}C \sim 35^{\circ}C$, RH60%.

Once the package is opened , the products should be used within a week.

SMD LED :

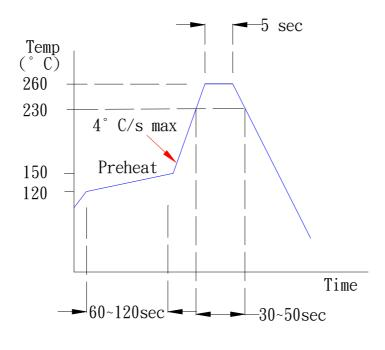
Otherwise , they should be kept in a damp proof box with descanting agent.

Considering the tape life , we suggest our customers to use our products within a year(from production date) If opened more than one week in an atmosphere $5^{\circ}C$ ~35 $^{\circ}C$, RH60% , they should be treated at $60^{\circ}C$ $\pm 5^{\circ}C$ for 15 hrs.

COSMO-Innotek will not be held responsible for any damage to the user that may result from accidents or any other reasons during operation of the user's unit if use to exceed the absolute maximum ratings, or not keep the matters that demand special attention.

Others

Soldering Heat Reliability Available for Pb free soldering process Please refer to the following figure :



cosmo

ELECTRONICS CORPORATION

SMD LED :

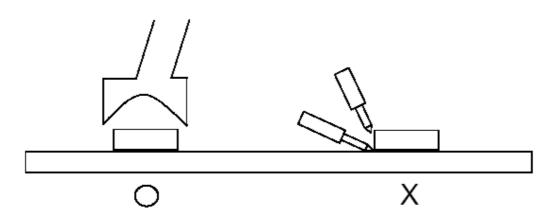
KL192CBX

Soldering Iron

Basic spec is ≤ 5 sec when 260°C. If temperature is higher, time shorter (+10°C \rightarrow -1sec). Power dissipation of Iron should be smaller than 15W, and temperature should be controllable. Surface temperature of the device should be under 230°C.

Rework

Customer must finish rework within 5sec under 245° C. The head of Iron can not touch copper foil. Twin-head type is preferred.



DATE:05/20/2004

REV.

1

NO. 61L02001

SHEET 8 OF 8