C2012X7T2E104M125AA



TDK item description C2012X7T2E104MT****

Applications	Commercial Grade Please refer to Part No. <u>CGA4J3X7T2E104M125AA</u> for Automotive use.	
Feature	Mid Voltage (100 to 630V)	
Series	C2012 [EIA 0805]	La C
Status	Production	

	Size
Length(L)	2.00mm ±0.20mm
Width(W)	1.25mm ±0.20mm
Thickness(T)	1.25mm ±0.20mm
Terminal Width(B)	0.20mm Min.
Terminal Spacing(G)	0.50mm Min.
Recommended Land Pattern (PA)	1.00mm to 1.30mm(Flow Soldering)
	0.90mm to 1.20mm(Reflow Soldering)
Recommended Land Pattern (PB)	1.00mm to 1.20mm(Flow Soldering)
	0.70mm to 0.90mm(Reflow Soldering)
Recommended Land Pattern (PC)	0.80mm to 1.10mm(Flow Soldering)
Neconimended Land Fattern (FC)	0.90mm to 1.20mm(Reflow Soldering)

Electrical Characteristics		
Capacitance	100nF ±20%	
Rated Voltage	250VDC	
Temperature Characteristic	X7T(+22,-33%)	
Dissipation Factor (Max.)	2.5%	
Insulation Resistance (Min.)	5000ΜΩ	

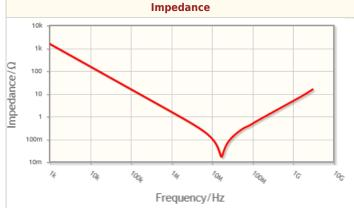
Other		
Coldering Mathed	Wave (Flow)	
Soldering Method	Reflow	
AEC-Q200	No	
Packing	Blister (Plastic)Taping [180mm Reel]	
Package Quantity	2000pcs	

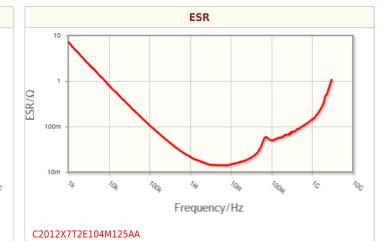
! Images are for reference only and show exemplary products. ! This PDF document was created based on the data listed on the TDK Corporation website.

! All specifications are subject to change without notice.

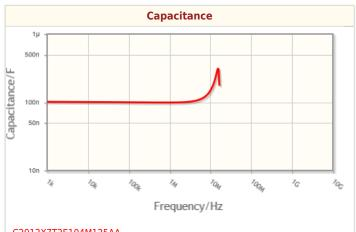
C2012X7T2E104M125AA

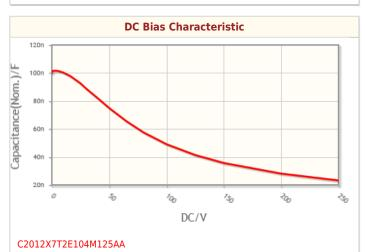


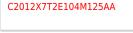


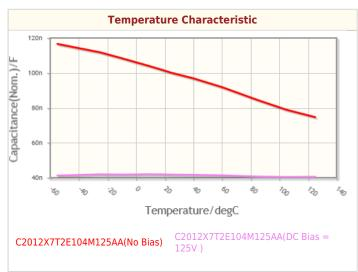


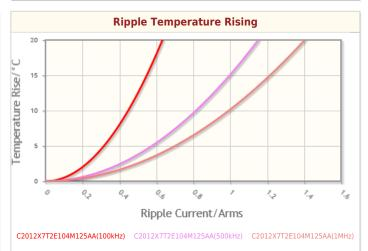












Characteristic Graphs(This is reference data, and does not guarantee the products characteristics.)

! Images are for reference only and show exemplary products.

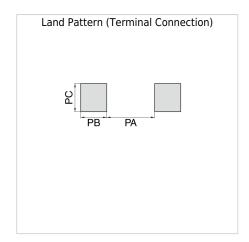
! This PDF document was created based on the data listed on the TDK Corporation website.

! All specifications are subject to change without notice.

C2012X7T2E104M125AA



Associated Images



! Images are for reference only and show exemplary products.

! This PDF document was created based on the data listed on the TDK Corporation website.

! All specifications are subject to change without notice.