

ROHS

Micro Commercial Components

Micro Commercial Components 21201 Itasca Street Chatsworth CA 91311

Phone: (818) 701-4933 Fax: (818) 701-4939

US2A THRU US2M

Features

- Glass Passivated Chip
- Super Fast Switching For High Efficiency
- Low Forward Voltage Drop And High Current Capability
- Low Reverse Leakage Current
- Lead Free Finish/Rohs Compliant (Note1) ("P"Suffix designates Compliant. See ordering information)
- Epoxy meets UL 94 V-0 flammability rating
- Moisture Sensitivity Level 1

Maximum Ratings

Operating Temperature: -50°C to +150°C
Storage Temperature: -50°C to +150°C

Maximum Thermal Resistance; 20°C/W Junction To Lead

MCC	Device	Maximum	Maximum	Maximum
Catalog	Marking	Recurrent	RMS	DC
Number		Peak Reverse	Voltage	Blocking
		Voltage		Voltage
US2A	US2A	50V	35V	50V
US2B	US2B	100V	70V	100V
US2C	US2C	150V	105V	150V
US2D	US2D	200V	140V	200V
US2G	US2G	400V	280V	400V
US2J	US2J	600V	420V	600V
US2K	US2K	800V	560V	800V
US2M	US2M	1000V	700V	1000V

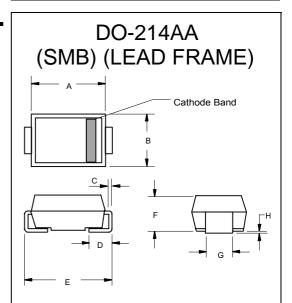
Electrical Characteristics @ 25°C Unless Otherwise Specified

Average Forward	$I_{F(AV)}$	2.0A	T _L = 110°C
Current			
Peak Forward Surge	I_{FSM}	50A	8.3ms, half sine
Current			
Maximum			
Instantaneous			
Forward Voltage			
US2A-2D	V_{F}	1.0V	$I_{FM} = 2.0A;$
US2G		1.4V	T _J = 25°C
US2J-2M		1.7V	
Maximum DC Reverse			
Current At Rated DC	I_R	5uA	T _{.1} = 25°C
Blocking Voltage		350uA	T ₁ = 125°C
		330uA	1 1 120 0
Maximum Reverse			
Recovery Time US2A-2G	_		1-0541-464
US2A-2G	T_{rr}	50ns	I _F =0.5A, I _R =1.0A,
US2J-2M		100ns	I _{rr} =0.25A
Typical Junction	C.ı	28pF	Measured at
Capacitance	C _J	20μι	1.0MHz, V _R =4.0V
Capacitarioo			1.01411 12, VR-4.0V

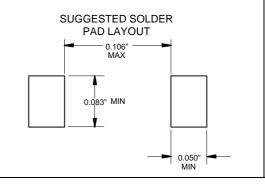
*Pulse test: Pulse width 300 μsec, Duty cycle 1%

Note: 1. High Temperature Solder Exemptions Applied, see EU Directive Annex 7.

2 Amp Ultra Fast Rectifier 50 to 1000 Volts



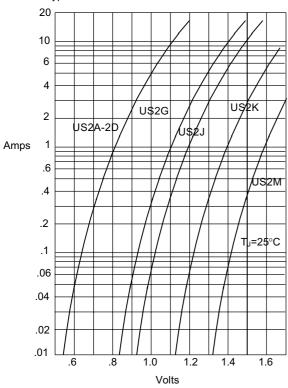
DIMENSIONS					
	INCHES		ММ		
DIM	MIN	MAX	MIN	MAX	NOTE
Α	.160	.180	4.06	4.57	
В	.130	.155	3.30	3.94	
С	.006	.012	0.15	0.31	
D	.030	.060	0.76	1.52	
E	.205	.220	5.21	5.59	
F	.079	.103	2.01	2.62	
G	.077	.087	1.96	2.21	
Н	.002	.008	0.05	0.20	



US2A thru US2M

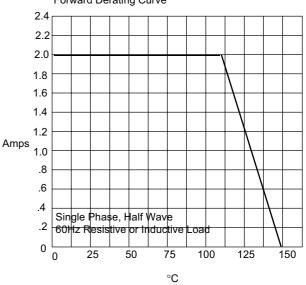


Figure 1 Typical Forward Characteristics



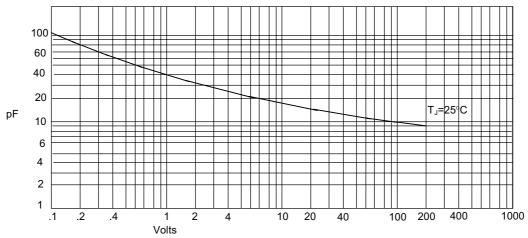
Instantaneous Forward Current - Amperesversus Instantaneous Forward Voltage - Volts

Figure 2 Forward Derating Curve



Average Forward Rectified Current - Amperes/ersus Lead Temperature -°C

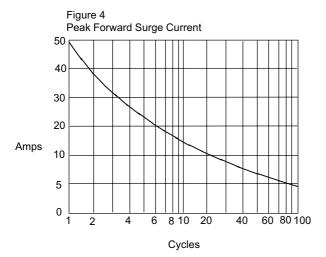




Junction Capacitance - pFversus Reverse Voltage - Volts

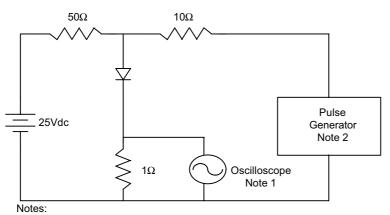
US2A thru US2M



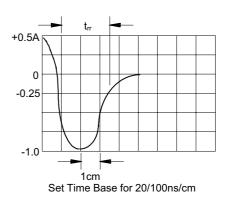


Peak Forward Surge Current - Amperesversus Number Of Cycles At 60Hz - Cycles

Figure 5
Reverse Recovery Time Characteristic And Test Circuit Diagram



Rise Time = 7ns max.
 Input impedance = 1 megohm, 22pF
 Rise Time = 10ns max.
 Source impedance = 50 ohms
 Resistors are non-inductive





Ordering Information :

Device	Packing	
Part Number-TP	Tape&Reel: 3Kpcs/Reel	

IMPORTANT NOTICE

Micro Commercial Components Corp. reserves the right to make changes without further notice to any product herein to make corrections, modifications, enhancements, improvements, or other changes. **Micro Commercial Components Corp.** does not assume any liability arising out of the application or use of any product described herein; neither does it convey any license under its patent rights, nor the rights of others. The user of products in such applications shall assume all risks of such use and will agree to hold **Micro Commercial Components Corp.** and all the companies whose products are represented on our website, harmless against all damages.

LIFE SUPPORT

MCC's products are not authorized for use as critical components in life support devices or systems without the express written approval of Micro Commercial Components Corporation.

CUSTOMER AWARENESS

Counterfeiting of semiconductor parts is a growing problem in the industry. Micro Commercial Components (MCC) is taking strong measures to protect ourselves and our customers from the proliferation of counterfeit parts. MCC strongly encourages customers to purchase MCC parts either directly from MCC or from Authorized MCC Distributors who are listed by country on our web page cited below. Products customers buy either from MCC directly or from Authorized MCC Distributors are genuine parts, have full traceability, meet MCC's quality standards for handling and storage. MCC will not provide any warranty coverage or other assistance for parts bought from Unauthorized Sources. MCC is committed to combat this global problem and encourage our customers to do their part in stopping this practice by buying direct or from authorized distributors.