# **RSX-10**



## **SMD Communication Crystal**

Low profile SMD AT-cut quartz crystal in a ceramic package with a 2.5 mm x 2.0 mm foot print.

# R XXXX

### **Product description**

 $\label{thm:minimum} \mbox{Miniature low profile AT-cut quartz crystal. True SMD style, ceramic package with nickel plated lid, seam welded. The product is supplied on tape and reel.}$ 

### **Applications**

- Feature phone
- GPS

### **Features**

- Excellent shock and vibration performance
- Low aging

### **Specifications**

1.0	SPECIFICATION REFERE	NCE		
Line	Parameter	Description		
1.1	Model description	RSX-10		
1.2	RoHS compliant	Yes		
1.3	Reference number			
1.4	Rakon part number			
2.0	FREQUENCY CHARACTER	USTICS		
Line	Parameter	Test Condition	Value	Unit
2.1	Frequency		16.368 to 52	MHz
2.2	Calibration tolerance	Frequency at 25°C ±2°C and specified load capacitance	±10 to 50	ppm
2.3	Reflow shift	Two consecutive reflows as per attached profile after 4 hours recovery at 25°C	±1 max	ppm
2.4	Frequency stability over temperature	Referenced to frequency reading at 25°C and the specified load capacitance	±10 to 50	ppm
2.5	Temperature range	Operating temperature	-40 to 85	°C
2.6	Frequency perturbations	Peak-to-peak deviation from the frequency versus temperature curve fit 5th order. Minimum of 1 frequency reading every 3°C over operating temperature range	1 max	ppm
2.7	Static temperature hysteresis	Frequency change after reciprocal temperature ramped over the operating range. Frequency measured before and after at 25°C	±0.4 max	ppm
2.8	Long term stability	Frequency drift over 1 year at 25°C	±1 max	ppm
2.9	g sensitivity	Gamma vector of all three axes from 30 Hz to 1500 Hz	2 max	ppb/g
3.0	ELECTRICAL			
Line	Parameter	Test Condition	Value	Unit
3.1	Load capacitance (CL)	Frequency is calibrated at room temperature.	5 to 50	pF
3.2	Shunt capacitance (C0)	Operating specification	0.5 to 3	pF
3.3	Drive level	Operating specification	50 max	μW
3.4	Equivalent series resistance (ESR)		60 max	Ω
3.5	Insulation resistance (IR)	100V ±15V at 25°C	500 min	МΩ

4.0 ENVIRONMENTAL

Line Parameter Description

4.1 Shock Half sine-wave acceleration of 100g peak amplitude for 11 ms duration, 3 cycles in each plane

4.2 Humidity After 48 hours at 85°C 85% relative humidity non-condensing

4.3 Thermal shock Exposed at -40°C for 30 minutes then to 85°C for 30 minutes constantly for a period of 5 days

4.4 Vibration 10g RMS 30 Hz to 1500 Hz duration for 6 hours

4.5 Storage temperature -55 to 105°C

#### 5.0 MANUFACTURING INFORMATION

Line Parameter Description

5.1 Washing Able to withstand aqueous washing process

5.2 Reflow Able to withstand reflow process

5.3 Packaging description Tape and Reel. 3000 pcs per reel standard. Refer to drawing for details

6.0 MARKING

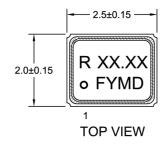
Line Parameter Description
6.1 Type Laser engraved

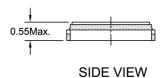
6.2 Line 1 R and frequency in MHz [XX.XX]

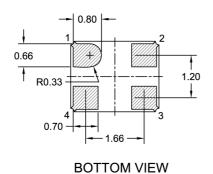
6.3 Line 2 Pin 1 and Date code

# Drawing Name: RSX-10 Model Drawing

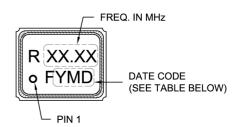
## MODEL OUTLINE





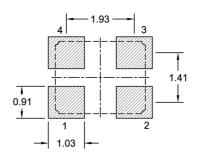


## MARKING EXAMPLE



	PIN CONNECTIONS
1	CRYSTAL
2	GND
3	CRYSTAL
4	GND

# RECOMMENDED PAD LAYOUT - TOP VIEW



Y - Year Code

Code	Year	Code	Year
Α	2010	N	2023
В	2011	0	2024
С	2012	P	2025
D	2013	Q	2026
E	2014	R	2027
F	2015	S	2028
G	2016	T	2029
Н	2017	U	2030
ı	2018	V	2031
J	2019	W	2032
K	2020	X	2033
L	2021	Y	2034
M	2022	Z	2035

M - Month Code

Code	Month			
1	Jan			
2	Feb			
3	Mar			
4	Apr			
5	May Jun			
6				
7	Jul			
8	Aug			
9	Sep Oct Nov			
Α				
В				
С	Dec			

D - Day Code

Code	Day	Code	Day	Code	Day
1	1	E	14	R	27
2	2	F	15	S	28
3	3	G	16	Т	29
4	4	Н	17	U	30
5	5	l I	18	V	31
6	6	J	19		
7	7	K	20		
8	8	L	21		
9	9	М	22		
Α	10	N	23		
В	11	0	24		
С	12	P	25		
D	13	Q	26		

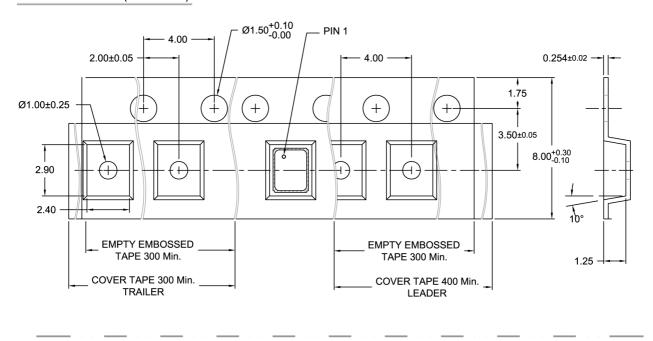
TITLE: RSX-10 MODEL

RELATED DRAWINGS:

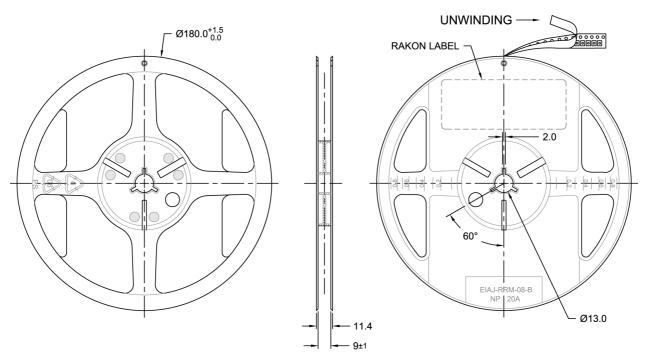


# Drawing Name: 2520 Series Tape & Reel

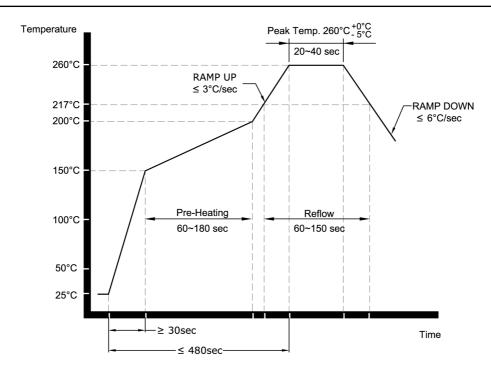
# TAPE DETAIL (Scale 5:1)



## REEL DETAIL (Scale 1: 2.5)



# Drawing Name: RSX/RGX Crystals Pb-free Reflow



### NOTE:

The product has been tested to withstand the Reflow Profile shown. The Reflow Profile used to solder Rakon RSX/RGX crystals are determined by the solder paste Manufacturer's specification. It is recommended that the Reflow Profile used does not exceed the one shown above.

TITLE: RSX/RGX CRYSTAL Pb-FREE REFLOW	FILENAME	: CAT353	
RELATED DRAWINGS:	REVISION: B		
	DATE:	01-Feb-07	rakon
	SCALE:	NTS	
	Millimetres		© 2009 Rakon Limited