

## MLF2012C820KTD25













Size		
Length(L)	2.00mm ±0.20mm	
Width(W)	1.25mm ±0.20mm	
Thickness(T)	1.25mm ±0.20mm	
Recommended Land Pattern (A)	0.80mm Nom.	
Recommended Land Pattern (B)	1.00mm Nom.	
Recommended Land Pattern (C)	1.20mm Nom.	

Electrical Characteristics		
Inductance	$82\mu H$ $\pm 10\%$ at $1MHz$	
Rated Current (L Change) [Typ.]		
Rated Current (L Change) [Max.]		
Rated Current (Temperature Rise) [Typ.]		
Rated Current (Temperature Rise) [Max.]	2mA	
DC Resistance [Typ.]	2.4Ω	
DC Resistance [Max.]	3Ω	
Self Resonant Frequency [Min.]	8MHz	
Self Resonant Frequency [Typ.]	14MHz	
Q [Min.]	25	
Q [Typ.]	45	

Other		
Operating Temp. Range (Including Self-Temp. Rise)	-40 to 85°C	
Coldering Method	Reflow	
Soldering Method	Iron Soldering	
AEC-Q200	Yes	
Packing	Blister (Plastic)Taping [180mm Reel]	
Package Quantity	2000pcs	
Wanger are for reference only and show exemplary products. ! This PDF document was created based on the data listed on the TDK Corporation website	0.014g	

! All specifications are subject to change without notice.



#### MLF2012C820KTD25

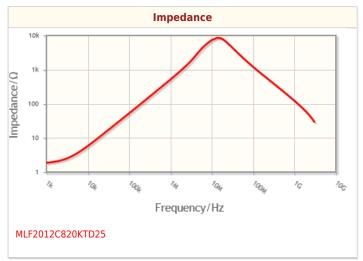


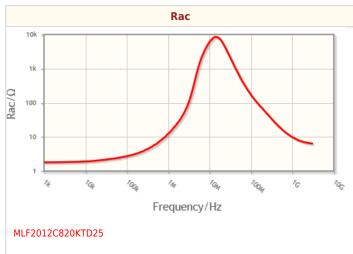


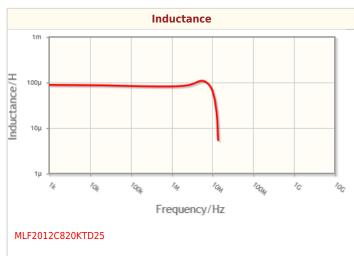


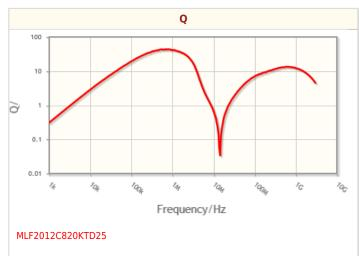


## Characteristic Graphs(This is reference data, and does not guarantee the products characteristics.)









<sup>!</sup> Images are for reference only and show exemplary products.

<sup>!</sup> This PDF document was created based on the data listed on the TDK Corporation website.

<sup>!</sup> All specifications are subject to change without notice.



## MLF2012C820KTD25

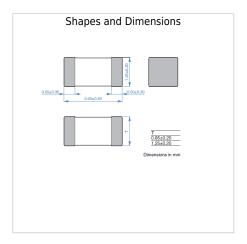









# **Associated Images**





<sup>!</sup> Images are for reference only and show exemplary products. ! This PDF document was created based on the data listed on the TDK Corporation website.

<sup>!</sup> All specifications are subject to change without notice.