

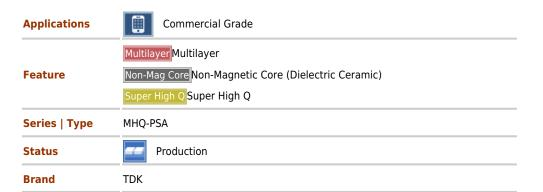
MHQ0402PSA1N0CT000

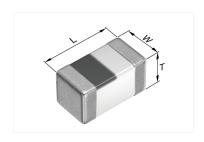












| Size | |
|------------------------------|------------------|
| Length(L) | 0.40mm ±0.02mm |
| Width(W) | 0.20mm ±0.02mm |
| Thickness(T) | 0.20mm ±0.02mm |
| Recommended Land Pattern (A) | 0.15mm to 0.20mm |
| Recommended Land Pattern (B) | 0.20mm Nom. |
| Recommended Land Pattern (C) | 0.18mm to 0.20mm |

| Electrical Characteristics | |
|--------------------------------|----------------------|
| Inductance | 1nH ±0.2nH at 500MHz |
| Rated Current | 600mA |
| DC Resistance [Typ.] | 70mΩ |
| DC Resistance [Max.] | 150mΩ |
| Self Resonant Frequency [Min.] | 10GHz |
| Self Resonant Frequency [Typ.] | 18.84GHz |
| Q [Min.] | 10 at 500MHz |
| Q [Typ.] | 16 at 500MHz |

| Other | |
|---|------------------------------------|
| Operating Temp. Range (Including Self-Temp. Rise) | -55 to 125°C |
| Soldering Method | Reflow |
| AEC-Q200 | No |
| Packing | Punched (Paper)Taping [180mm Reel] |
| Package Quantity | 20000pcs |
| Weight | 0.00007g |

[!] Images are for reference only and show exemplary products.

[!] This PDF document was created based on the data listed on the TDK Corporation website.

[!] All specifications are subject to change without notice.

MHQ0402PSA1N0CT000

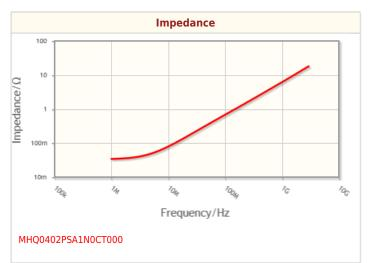


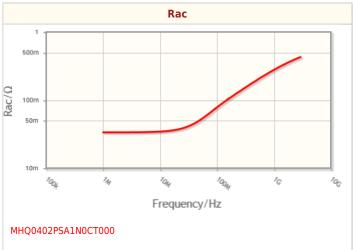


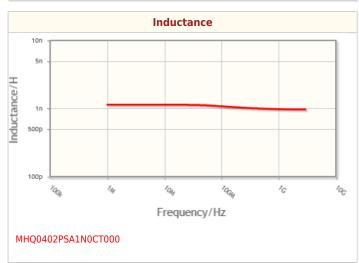


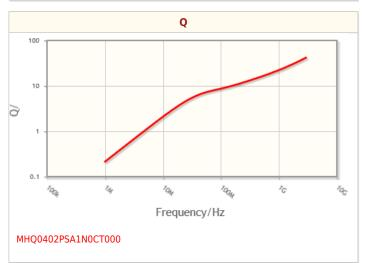


Characteristic Graphs(This is reference data, and does not guarantee the products characteristics.)









[!] Images are for reference only and show exemplary products.

[!] This PDF document was created based on the data listed on the TDK Corporation website.

[!] All specifications are subject to change without notice.



MHQ0402PSA1N0CT000

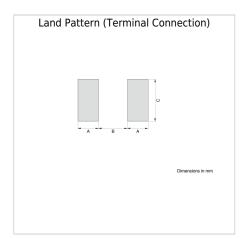








Associated Images



[!] Images are for reference only and show exemplary products. ! This PDF document was created based on the data listed on the TDK Corporation website.

[!] All specifications are subject to change without notice.