

### TECHNICAL DATA SHEET

The PE-W19CP003-10 is a millimeter-wave directional waveguide coupler that operates in the frequency range of 40 to 60 GHz (U Band). This U band component offers a nominal coupling level of 10 dB, mean coupling accuracy of +/- 1, coupling flatness of 1.2 dB, and has a maximum VSWR level of 1.2:1. The design is made of gold plated brass copper and incorporates a multi-hole configuration that results in typical directivity of 30 dB. Common applications for this millimeter wave component involve test setups where power reflection measurements are required that might involve power sampling and frequency monitoring with minimal signal loss to the main transmission path. This E plane coupler uses integrated WR-19 waveguide ports with UG 383/U flanges. Pasternack offers a complete family of waveguide millimeter wave directional couplers that are in-stock for same day shipment.

#### Features

- 10 dB Nominal Coupling Level
- E-Plane Waveguide Coupler
- 40 GHz to 60 GHz Frequency Range
- Applications
  - Test Benches
  - Radar
  - Satellite

- Microwave Radio
- **Attenuation Measurements**
- **Power Measurements**

#### Configuration

Waveguide Size Flange 1 Flange 2 Flange 3 Design

WR-19 UG-383/U UG-383/U UG-383/U **Directional Coupler** 

Body and Flanges made of Brass Copper

Source Leveling

Gold Plated Waveguide

1.2:1 VSWR

#### Electrical Specifications (Values at 25°C, sea level)

Description	Minimum	Typical	Maximum	Units
Frequency Range	40		60	GHz
Directivity		30		dB
Insertion Loss			0.8	dB
Input VSWR			1.2:1	
Secondary Line VSWR			1.2:1	
Nominal Coupling Level		10		dB
Mean Coupling Accuracy			±1	dB
Coupling Flatness			±1.2	dB

Click the following link (or enter part number in "SEARCH" on website) to obtain additional part information including price, inventory and certifications: WR-19 10 dB Directional Waveguide Coupler With UG-383/U Flange and E-Plane Coupled Port From 40 GHz to 60 GHz U Band PE-W19CP003-10

Pasternack Enterprises, Inc. • P.O. Box 16759, Irvine, CA 92623 Phone: (866) 727-8376 or (949) 261-1920 • Fax: (949) 261-7451

Sales@Pasternack.com • Techsupport@Pasternack.com





### **PE-W19CP003-10**



### **TECHNICAL DATA SHEET**



**PE-W19CP003-10** 

#### **Mechanical Specifications** Size Length 6.5 in [165.1 mm] Width/Dia. 1.25 in [31.75 mm] Height 1.825 in [46.36 mm] Waveguide WR-19 Size Material **Brass Copper** Plating Gold Color Gold Description Flange 1 Flange 2 Flange 3 UG-383/U UG-383/U UG-383/U Interface Material **Brass Copper** Brass Copper Brass Copper Plating Gold Gold Gold Gold Gold Gold Color

#### Compliance Certifications (visit www.Pasternack.com for current document)

RoHS Compliant REACH Compliant

06/20/2013

### **Plotted and Other Data**

Notes:

Values at 25 °C, sea level

Click the following link (or enter part number in "SEARCH" on website) to obtain additional part information including price, inventory and certifications: WR-19 10 dB Directional Waveguide Coupler With UG-383/U Flange and E-Plane Coupled Port From 40 GHz to 60 GHz U Band PE-W19CP003-10

ISO 9001 : 2008 Registered

Pasternack Enterprises, Inc. • P.O. Box 16759, Irvine, CA 92623 Phone: (866) 727-8376 or (949) 261-1920 • Fax: (949) 261-7451

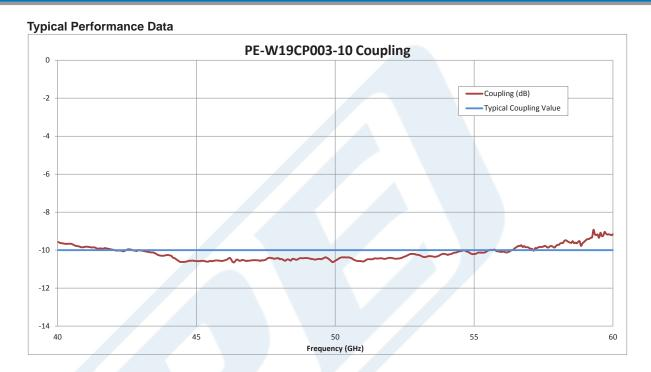
Sales@Pasternack.com • Techsupport@Pasternack.com



### **TECHNICAL DATA SHEET**



### PE-W19CP003-10



Click the following link (or enter part number in "SEARCH" on website) to obtain additional part information including price, inventory and certifications: WR-19 10 dB Directional Waveguide Coupler With UG-383/U Flange and E-Plane Coupled Port From 40 GHz to 60 GHz U Band PE-W19CP003-10

Pasternack Enterprises, Inc. • P.O. Box 16759, Irvine, CA 92623 Phone: (866) 727-8376 or (949) 261-1920 • Fax: (949) 261-7451

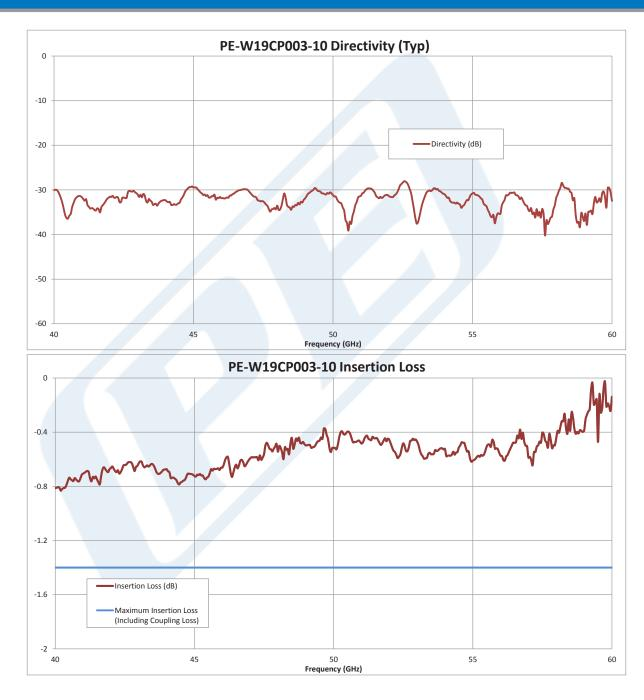
Sales@Pasternack.com • Techsupport@Pasternack.com





### **TECHNICAL DATA SHEET**

## PE-W19CP003-10



Click the following link (or enter part number in "SEARCH" on website) to obtain additional part information including price, inventory and certifications: WR-19 10 dB Directional Waveguide Coupler With UG-383/U Flange and E-Plane Coupled Port From 40 GHz to 60 GHz U Band PE-W19CP003-10

Pasternack Enterprises, Inc. • P.O. Box 16759, Irvine, CA 92623 Phone: (866) 727-8376 or (949) 261-1920 • Fax: (949) 261-7451

Sales@Pasternack.com • Techsupport@Pasternack.com

© 2015 Pasternack Enterprises All Rights Reserved

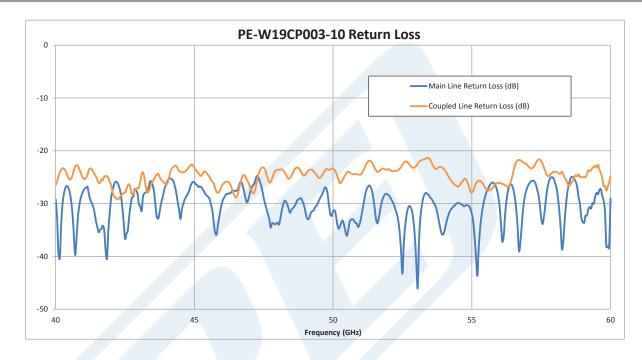






### **TECHNICAL DATA SHEET**

### **PE-W19CP003-10**



WR-19 10 dB Directional Waveguide Coupler With UG-383/U Flange and E-Plane Coupled Port From 40 GHz to 60 GHz U Band from Pasternack Enterprises has same day shipment for domestic and International orders. Our RF, microwave and millimeter wave products maintain a 99% availability and are part of the broadest selection in the industry.

Click the following link (or enter part number in "SEARCH" on website) to obtain additional part information including price, inventory and certifications: WR-19 10 dB Directional Waveguide Coupler With UG-383/U Flange and E-Plane Coupled Port From 40 GHz to 60 GHz U Band PE-W19CP003-10

URL: http://www.pasternack.com/wr-19-10db-directional-waveguide-coupler-ug-383-e-bend-pe-w19cp003-10-p.aspx

The information contained in this document is accurate to the best of our knowledge and representative of the part described herein. It may be necessary to make modifications to the part and/or the documentation of the part, in order to implement improvements. Pasternack reserves the right to make such changes as required. Unless otherwise stated, all specifications are nominal. Pasternack does not make any representation or warranty regarding the suitability of the part described herein for any particular purpose, and Pasternack does not assume any liability arising out of the use of any part or documentation.

Pasternack Enterprises, Inc. • P.O. Box 16759, Irvine, CA 92623 Phone: (866) 727-8376 or (949) 261-1920 • Fax: (949) 261-7451



ISO 9001 : 2008 Registered

Sales@Pasternack.com • Techsupport@Pasternack.com

# PE-W19CP003-10 CAD Drawing

WR-19 10 dB Directional Waveguide Coupler With UG-383/U Flange and E-Plane Coupled Port From 40 GHz to 60 GHz U Band

