

Schottky Barrier Rectifiers

Using the Schottky Barrier principle with a Refractory metal capable of high temperature operation metal. The proprietary barrier technology allows for reliable operation up to 175°C junction temperature. Typical application are in switching Mode Power Supplies such as adaptors, DC/DC converters, freewheeling and polarity protection diodes.

Features.

- *Low Forward Voltage.
- *Low Switching noise.
- *High Current Capacity
- *Guarantee Reverse Avalanche.
- * Guard-Ring for Stress Protection.
- *Low Power Loss & High efficiency.
- *175℃ Operating Junction Temperature
- *Low Stored Charge Majority Carrier Conduction.
- *Plastic Material used Carries Underwriters Laboratory Flammability Classification 94V-O



* In compliance with EU RoHs 2002/95/EC directives

MAXIMUM RATINGS

Characteristic	Symbol	MBR10200CL	Unit
Peak Repetitive Reverse Voltage Working Peak Reverse Voltage DC Blocking Voltage	$egin{array}{c} V_{RRM} \ V_{RWM} \ V_{R} \end{array}$	200	V
RMS Reverse Voltage	$V_{R(RMS)}$	140	V
Average Rectifier Forward Current (per diode) Total Device (Rated V_R), T_C =125 $^{\circ}$ C	I _{F(AV)}	5 10	Α
Peak Repetitive Forward Current (Rate V _R , Square Wave, 20kHz)	I _{FM}	20	Α
Non-Repetitive Peak Surge Current (Surge applied at rate load conditions halfware, single phase, 60Hz)	I _{FSM}	150	Α
Operating and Storage Junction Temperature Range	T_J , T_stg	-65 to +175	$^{\circ}\!$

THERMAL RESISTANCES

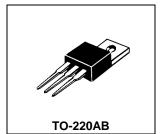
Typical Thermal Resistance junction to case (per device)	$R_{\theta j\text{-}c}$	3.4	°C/w
--	-------------------------	-----	------

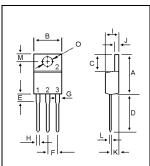
ELECTRIAL CHARACTERISTICS

Characteristic	Symbol	Min	Тур.	Max.	Unit
Maximum Instantaneous Forward Voltage (per diode)					
$(I_F = 0.1 \text{ Amp T}_C = 25^{\circ}C)$	V _F		0.30	0.38	V
$(I_F = 2.5 \text{ Amp T}_C = 25^{\circ}C)$	V F		0.82	0.88	•
$(I_F = 5.0 \text{ Amp T}_C = 25^{\circ}C)$			0.92	0.95	
Maximum Instantaneous Reverse Current					
(Rated DC Voltage, T _C = 25°C)	I_R		0.08	0.1	mA
(Rated DC Voltage, T _C = 125°C)			15	30	

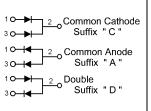
SCHOTTKY BARRIER RECTIFIERS

10 AMPERES 200 VOLTS





DIM	MILLIMETERS		
DIIVI	MIN	MAX	
Α	14.68	15.32	
В	9.78	10.42	
С	5.02	6.52	
D	13.06	14.62	
E	3.57	4.07	
F	2.42	2.66	
G	1.12	1.36	
Н	0.72	0.96	
- 1	4.22	4.98	
J	1.14	1.38	
K	2.20	2.98	
L	0.33	0.55	
M	2.48	2.98	
0	3.70	3.90	



MBR10200CL

