# C4C Series, Axial Round, 850 - 3,000 VDC/450 - 750 VAC



#### **Overview**

The C4C Series is a polypropylene metallized film and polyester double-metallized foil with polyester tape wrapping filled with resin and tinned copper wires.

## **Applications**

Typical applications include snubber, clamping, resonance, coupling/decoupling, pulse and blocking.

#### **Benefits**

- Self-healing
- · Low losses
- · High ripple current
- · High contact reliability
- · Suitable for high frequency applications
- PP metallized and PET double-sided metallized foil

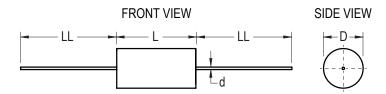


## **Part Number System**

C4	С	Α	M	U	В	3100	AA	0	J
Series	Туре	Fire Protection	Rated Voltage (VDC)	Insulation	Lead Diameter (mm)	Capacitance Code (pF)	Packaging	Capacitor Length (mm)	Tolerance
C4 = MKP Capacitors	C = Round body, snubber application	A = No fire retardant S = Fire retardant (on request)	M = 850 P = 1,200 W = 2,000 Y = 3,000	U = Polyester tape & resin protection 0 = Uninsulated (on request)	B = 0.8 C = 1.0 D = 1.2	Digits 2 – 4 indicate the first three digits of the capacitance value.  First digit indicates the number of zeros to be added.	AA = Bulk (Bag) – Straight Leads see "Dimensions Table"	0 = 33 1 = 44 3 = 58	J = 5% K = 10%



## **Dimensions – Millimeters**



D	L	d	LL	
Maximum	Maximum	Nominal	±5	
10 – 14	33	0.8	40	
14.5 – 21.5	33	1	40	
19 – 23	44	1	40	
23.5 – 33.5	44	1.2	40	
28.5 – 32	58	1.2	40	

## Qualification

Reference Standards	VDE 0560, IEC 61071, EN 61071				
Application Class (DIN 40040)	GPE/LS				
Vibration Strength	DIN 40040, Table 6, Class V				



## **Performance Characteristics**

Tomporatura Danca	-40°C to +85°C				
Temperature Range	-40 C (0 +85 C				
Maximum Permissible Ambient Temperature	+70°C				
IEC Climatic Category	40/85/56 according to IEC 68-1				
Peak Non-Repetitive Maximum Current	I <sub>PKR</sub> x 1.5				
Test Voltage Terminal to Terminal (VTT)	2 V <sub>n</sub> for 10 seconds				
Test Voltage Terminal to Case (VTC)	3 k VDC 50 Hz for 60 seconds				
Insulation Resistance Test Conditions	Temperature: +25°C ±5%  Voltage charge time: 1 minute  Test voltage: 100 VDC  Typical value (Ris x C): 3,000  seconds				
Dissipation Factor (DF)	≤ 5 x 10 <sup>-4</sup> at 1 kHz and 20°C				
Capacitance Deviation in Operating Temperature Range of -40°C to +85°C	±1.5% maximum on capacitance value measured at +20°C				
Life Expectancy	$\geq$ 30,000 hours at V <sub>RMS</sub> , $\geq$ 100,000 hours at V <sub>a</sub>				
Failure Quota	300/109 components per hour				
Change of Capacitance vs. Operating Time	-3% after 30,000 hours at $V_{\rm RMS}$ or after 100,000 hours at $V_{\rm n}$				
Protection	Polyester wrapping with epoxy resin fill				
Flame Retardant (IEC 384–1)	Standard execution: non-flame retardant On request: flame retardant execution Category C				
Leads	Tinned copper (lead content = 5%)				
Installation	Any position				
	Test Conditions				
	Relative humidity: 93% ± 2%				
	Temperature: +40°C				
Dame Heat Took	Test duration: 56 days				
Damp Heat Test	Capacitance change: ≤ ± 5%				
	DF change: ≤ 50% of nominal				
	value at 1 kHz Insulation resistance: ≥ 50% of limit value				



# **Table 1 – Ratings & Part Number Reference**

			Peak	Maximum		Ripple Current	Peak Current	ESR (Max)	dV/dt	Packaging		
Cap				Dimensions (mm)								
Value (µF)	VDC	VAC	VDC	D	L	100 kHz 70°C (A)	(A)	100 kHz (mΩ)	(V/µs)	Quantity	Part Number	
0.1	850	450	1200	10.5	33	5	45	16.6	450	300	C4C(1)M(2)B3100AA0(3)	
0.15	850	450	1200	12.5	33	7	68	11.5	450	300	C4C(1)M(2)B3150AA0(3)	
0.22	850	450	1200	15.5	33	9	99	8.1	450	200	C4C(1)M(2)C3220AA0(3)	
0.33	850	450	1200	18.5	33	9	149	5.8	450	150	C4C(1)M(2)C3330AA0(3)	
0.47	850	450	1200	21.5	33	9	212	4.6	450	100	C4C(1)M(2)C3470AA0(3)	
0.68	850	450	1200	21	44	9	204	5.1	300	100	C4C(1)M(2)C3680AA1(3)	
1	850	450	1200	25	44	12	300	3.8	300	50	C4C(1)M(2)D4100AA1(3)	
1.5	850	450	1200	30.5	44	12	450	3.1	300	50	C4C(1)M(2)D4150AA1(3)	
2	850	450	1200	28.5	58	12	400	3.8	200	30	C4C(1)M(2)D4200AA3(3)	
2.2	850	450	1200	29.5	58	12	440	3.7	200	30	C4C(1)M(2)D4220AA3(3)	
2.5	850	450	1200	31.5	58	12	500	3.5	200	30	C4C(1)M(2)D4250AA3(3)	
0.047	1200	500	1600	10	33	4	33	27.1	700 700	400	C4C(1)P(2)B2470AA0(3)	
0.068 0.1	1200 1200	500 500	1600 1600	12 14	33 33	5 7	48 70	19.1 13.4	700 700	300 250	C4C(1)P(2)B2680AA0(3)	
0.1	1200	500	1600	17.5	33	9	105	9.2	700	150	C4C(1)P(2)B3100AA0(3) C4C(1)P(2)C3150AA0(3)	
0.15	1200	500	1600	20.5	33	9	154	9.2 6.8	700	100	C4C(1)P(2)C3150AA0(3)	
0.22	1200	500	1600	20.5	44	9	149	7.2	450	100	C4C(1)P(2)C3220AA0(3) C4C(1)P(2)C3330AA1(3)	
0.33	1200	500	1600	23	44	9	212	7.2 5.6	450	70	C4C(1)P(2)C3330AA1(3)	
0.68	1200	500	1600	27.5	44	12	306	4.2	450 450	50	C4C(1)P(2)D3680AA1(3)	
1	1200	500	1600	33	44	12	450	3.5	450 450	50	C4C(1)P(2)D4100AA1(3)	
1.2	1200	500	1600	29	58	12	330	4.5	275	30	C4C(1)P(2)D4120AA3(3)	
1.5	1200	500	1600	32	58	12	413	4	275	30	C4C(1)P(2)D4150AA3(3)	
0.022	2000	630	2400	10.5	33	3	25	48.2	1150	400	C4C(1)W(2)B2220AA0(3)	
0.033	2000	630	2400	12.5	33	4	38	32.5	1150	300	C4C(1)W(2)B2330AA0(3)	
0.047	2000	630	2400	15	33	6	54	23	1150	200	C4C(1)W(2)C2470AA0(3)	
0.068	2000	630	2400	17.5	33	7	78	16.3	1150	150	C4C(1)W(2)C2680AA0(3)	
0.1	2000	630	2400	20.5	33	9	115	11.6	1150	100	C4C(1)W(2)C3100AA0(3)	
0.15	2000	630	2400	19.5	44	9	105	11.3	700	100	C4C(1)W(2)C3150AA1(3)	
0.22	2000	630	2400	23.5	44	12	154	8	700	70	C4C(1)W(2)D3220AA1(3)	
0.33	2000	630	2400	28.5	44	12	231	5.9	700	50	C4C(1)W(2)D3330AA1(3)	
0.47	2000	630	2400	33.5	44	12	329	4.8	700	50	C4C(1)W(2)D3470AA1(3)	
0.56	2000	630	2400	29	58	12	224	6.1	400	30	C4C(1)W(2)D3560AA3(3)	
0.68	2000	630	2400	32	58	12	272	5.4	400	30	C4C(1)W(2)D3680AA3(3)	
0.0068	3000	750	3500	10	33	2	14.5	132	2100	400	C4C(1)Y(2)B1680AA0(3)	
0.01	3000	750	3500	12	33	3	21	90.3	2100	300	C4C(1)Y(2)B2100AA0(3)	
0.015	3000	750	3500	14.5	33	4	32	60.5	2100	200	C4C(1)Y(2)C2150AA0(3)	
0.022	3000	750	3500	17	33	5	46	41.6	2100	150	C4C(1)Y(2)C2220AA0(3)	
0.033	3000	750	3500	20.5	33	6	69	28.3	2100	100	C4C(1)Y(2)C2330AA0(3)	
0.047	3000	750	3500	19	44	7	59	25.7	1250	100	C4C(1)Y(2)C2470AA1(3)	
0.068	3000	750	3500	22.5	44	9	85	18.3	1250	70	C4C(1)Y(2)C2680AA1(3)	
0.1	3000	750	3500	27	44	12	125	12.8	1250	50	C4C(1)Y(2)D3100AA1(3)	
0.15	3000	750	3500	32	44	12	188	9.2	1250	50	C4C(1)Y(2)D3150AA1(3)	
0.22 Capacitance Value (µF)	3000 VDC	750 <b>VAC</b>	3500 Peak VDC	31 <b>D (mm)</b>	58 <b>L (mm)</b>	12 Ripple Current	165 Peak Current	9.5 <b>ESR</b>	750 dV/dt (V/µs)	30 Packaging Quantity	C4C(1)Y(2)D3220AA3(3)  Part Number	

<sup>(1)</sup> A = No fire retardant; S = fire retardant (on request)

<sup>(2)</sup> U = Tape and resin protection; 0 = unprotected (on request)

<sup>(3)</sup>  $K = \pm 10\%$ ,  $J = \pm 5\%$ 



## **Environmental Compliance**

As an environmentally conscious company, KEMET is working continuously with improvements concerning the environmental effects of both our capacitors and the production of them.

In Europe (RoHS Directive) and in some other geographical areas like China, legislation has been put in place to prevent the use of some hazardous materials, like Lead (Pb), in electronic equipment. All products in this catalog are produced to help our customers' obligations to guarantee their products to fulfill these legislative requirements. The only material of concern in our products has been Lead (Pb), which has been removed from all designs to fulfill the requirement of containing less than 0.1% of Lead in any homogeneous material.

KEMET will closely follow any changes in legislation world wide and makes any necessary changes in its products, whenever needed. Some customer segments like Medical, Military and Automotive Electronics may still require the use of Lead in electrode coatings. To clarify the situation and distinguish products from each other, a special symbol is used on the packaging labels for RoHS compatible capacitors.

Because of customer requirements there may appear additional markings like LF = Lead Free or LFW = Lead Free Wires on the label.

#### **Materials & Environment**

The selection of materials used by KEMET for the production of capacitors is the result of extensive experience and constant attention to environmental protection. KEMET selects its suppliers according to ISO 9001 standards and carries out statistical analysis on the materials purchased before acceptance. All materials are, to the company's present knowledge, non-toxic and free from Cadmium, Mercury, Chrome and compounds, PCB (Polychlorine Triphenyl), Bromide and Chlorine Dioxins Bromurate Clorurate, CFC and HCFC and Asbestos.

#### **Green Products**

All KEMET power film products are ROHS Compliant.

#### Insulation Resistance

When the capacitor temperature increases, the insulation resistance decreases. This is due to increased electron activity. Low insulation resistance can also be the result of moisture trapped in the windings, caused by a prolonged exposure to excessive humidity.

## **Dissipation Factor**

Dissipation factor is a complex function involved with the inefficiency of the capacitor. The tgδ may change up and down with increased temperature. For more information, please refer to Performance Characteristics.



## Sealing

#### **Hermetically Sealed Capacitors**

When the temperature increases, the pressure inside the capacitor increases. If the internal pressure is high enough, it can cause a breach in the capacitor which can result in leakage, impregnation, filling fluid or moisture susceptibility.

#### Resin Encased/Wrap & Fill Capacitors

The resin seals on resin encased and wrap and fill capacitors will withstand short-term exposure to high humidity environments without degradation. Resins and plastic tapes will form a pseudo-impervious barrier to humidity and chemicals. These case materials are somewhat porous and through osmosis can cause contaminants to enter the capacitor. The second area of contaminated absorption is the lead-wire/resin interface. Since resins cannot bond 100% to tinned wires, there can be a path formed up to the lead wire into the capacitor section. Aqueous cleaning of circuit boards can aggravate this condition.

#### **Barometric Pressure**

The altitude at which hermetically sealed capacitors are operated controls the voltage rating of the capacitor. As the barometric pressure decreases, the susceptibility to terminal arc-over increases. Non-hermetic capacitors can be affected by internal stresses due to pressure changes. This can be in the form of capacitance changes or dielectric arc-over as well as low insulation resistance. Heat transfer can also be affected by altitude operation. Heat generated in operation cannot be dissipated properly and can result in high RI2 losses and eventual failure.

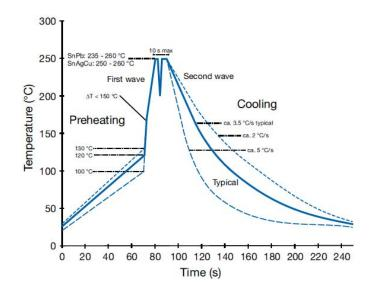
#### Radiation

Radiation capabilities of capacitors must be taken into consideration. Electrical degradation in the form of dielectric embitterment can take place causing shorts or opens.

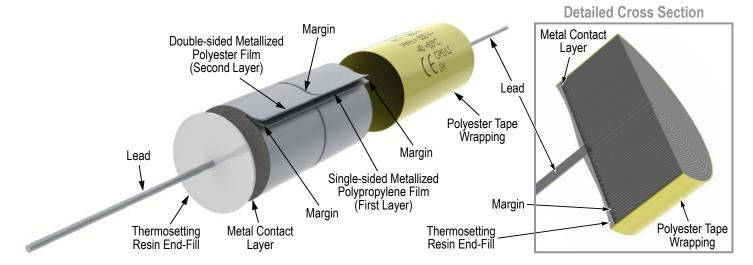


## **Soldering Process**

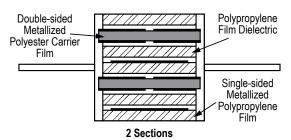
The implementation of the RoHS Directive has required the selection SnAgCu (SAC) alloys or SnCu alloys as primary solder. This has increased the liquidus temperature from that of 183°C for SnPb eutectic alloy to  $217^{\circ}\text{C} - 221^{\circ}\text{C}$  for the new alloys. As a result, the heat stress to components, even in wave soldering, has increased considerably due to higher pre-heat and wave temperatures. Polypropylene capacitors are especially sensitive to heat (melting point of polypropylene is  $160^{\circ}\text{C} - 170^{\circ}\text{C}$ ). Wave soldering can be destructive especially for mechanically small polypropylene capacitors (lead spacings 5-10 mm) and great care must be taken during soldering. The solder profiles from KEMET are highly recommended. You may also refer to the wave soldering curve from IEC Publication 61760-1 Edition 2. Please consult KEMET with any questions.



#### Construction

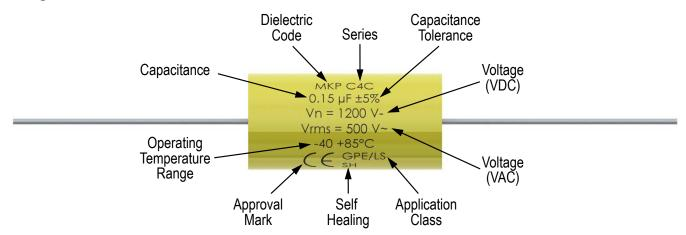


#### Winding Scheme





# Marking





# **KEMET Corporation World Headquarters**

2835 KEMET Way Simpsonville, SC 29681

Mailing Address: P.O. Box 5928 Greenville, SC 29606

www.kemet.com Tel: 864-963-6300 Fax: 864-963-6521

Corporate Offices Fort Lauderdale, FL Tel: 954-766-2800

#### **North America**

#### Northeast

Wilmington, MA Tel: 978-658-1663

#### Southeast

Lake Mary, FL Tel: 407-855-8886

#### Central

Novi, MI

Tel: 248-994-1030

Irving, TX

Tel: 972-915-6041

#### West

Milpitas, CA Tel: 408-433-9950

#### Mexico

Guadalajara, Jalisco Tel: 52-33-3123-2141

#### **Europe**

Southern Europe Sasso Marconi, Italy Tel: 39-051-939111

Skopje, Macedonia Tel: 389-2-55-14-623

# **Central Europe**Landsberg, Germany

Tel: 49-8191-3350800

Kamen, Germany Tel: 49-2307-438110

#### Northern Europe

Wyboston, United Kingdom Tel: 44-1480-273082

Espoo, Finland Tel: 358-9-5406-5000

#### **Asia**

## Northeast Asia

Hong Kong Tel: 852-2305-1168

Shenzhen, China Tel: 86-755-2518-1306

Beijing, China

Tel: 86-10-5877-1075

Shanghai, China Tel: 86-21-6447-0707

Seoul, South Korea Tel: 82-2-6294-0550

Taipei, Taiwan

Tel: 886-2-27528585

#### **Southeast Asia**

Singapore

Tel: 65-6701-8033

Penang, Malaysia Tel: 60-4-6430200

Bangalore, India Tel: 91-806-53-76817

Note: KEMET reserves the right to modify minor details of internal and external construction at any time in the interest of product improvement. KEMET does not assume any responsibility for infringement that might result from the use of KEMET Capacitors in potential circuit designs. KEMET is a registered trademark of KEMET Electronics Corporation.



## **Prototype Sample Disclaimer**

The Customer acknowledges the following limitations of the prototype samples:

- (1) Prototype samples are manufactured from preliminary designs and manufacturing processes; may not represent final designs; have not been released for commercial use and are not subject to the same quality control procedures applicable to released products.
- (2) Prototype samples are not qualified parts and are provided "as-is" by KEMET Electronics Corporation, which specifically disclaims any and all warranties and guarantees, explicit or implied, including, without limitation, the warranties of merchantability and fitness for a particular purpose or use.
- (3) Prototype samples are not intended for commercial use; are provided for engineering evaluation only and are not recommended for use in the Customer's production line.
- (4) The Customer assumes the risk of any and alluses that the Customer makes of the prototype samples.

#### **General Disclaimer**

"All product specifications, statements, information and data given herein are believed to be accurate and reliable, but are presented without guarantee, warranty, or responsibility of any kind, expressed or implied. Statements of suitability for certain applications are based on our knowledge of typical operating conditions for such applications, but are not intended to constitute – and we specifically disclaim – any warranty concerning suitability for a specific customer application or use. This Information is intended for use only by customers who have the requisite experience and capability to determine the correct products for their application.

KEMET's product warranty is set forth at www.kemet.com under Terms and Conditions of Sale."