

Catalog: 1654001 Issue Date: 06.2011

#### **Compact RFI High Current DC Inlet Connection**

# **DB Series**

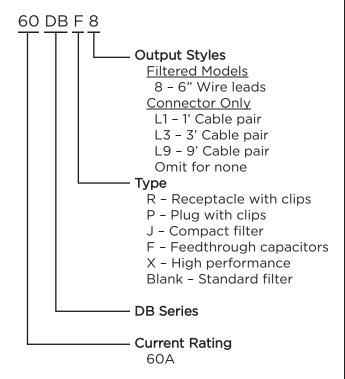


UL Recognized CSA Certified TUV Certified

#### **DB Series**

- Compact connector for high-current DC applications
- Reliable performance in a compact assembly
- Polarized mating scheme
- Easy customer termination of power source
- Plug and receptacle available pre-terminated in standard wire lengths
- · Available filtered or unfiltered

## **Ordering Information**





#### **Specifications**

#### Hipot rating (one minute):

Filtered Models
Line to Ground: 2121 VDC n/a
Line to Line: 1768 VDC 1600 VAC

Rated Voltage (max): 150VDC\* 300 VDC

Rated Current: 60A (all versions)

#### Operating Ambient Temperature Range

(at rated current  $I_r$ ): -10°C to +55°C In an ambient temperature ( $T_a$ ) higher than +55°C the maximum operating current ( $I_o$ ) is calculated as follows:  $I_o = I_r \sqrt{(85-T_a)/30}$ 

\*Certified to 120V for TUV

#### **Available Part Numbers**

Filtered Models								
60DB8	60DBJ8							
60DBF8	60DBX8							
Connectors Only								
60DBR	60DBP							
60DBRL1	60DBPL1							
60DBRL3	60DBPL3							
	60DBPL9							
	302DI E9							

#### WARNING

This is not approved for hot swap or current interruption in DC applications. Doing so will result in irreparable damage to contacts.

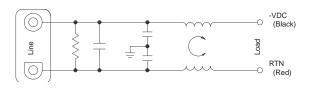
#### Catalog: 1654001 Issue Date: 06.2011

### Compact RFI High Current DC Inlet Filter (continued)

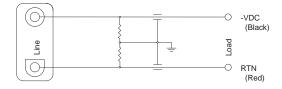
# **DB Series**

#### **Electrical Schematics**

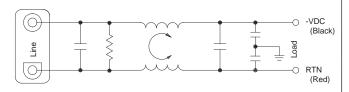
#### **DB8 & DBJ8**



#### DBF8



#### DBX8

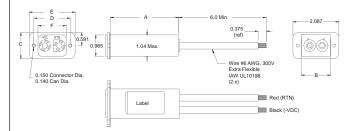




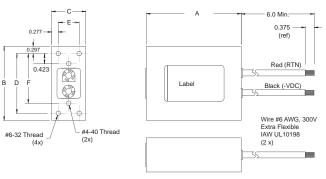
Available as connector only (shown) or with pre-installed 6AWG 300V Extra Flexible wire

#### **Case Styles**

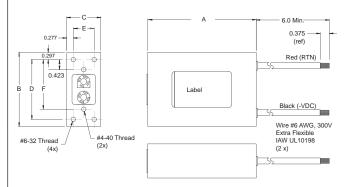
#### DBJ8



#### **DB8 & DBF8**



#### DBX8



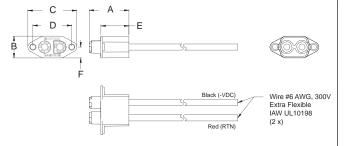


Catalog: 1654001 Issue Date: 06.2011

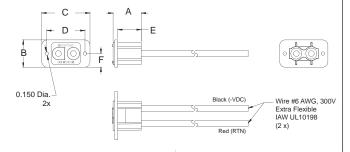
#### **Compact RFI High Current DC Inlet Filter** (continued)

## **DB Series**

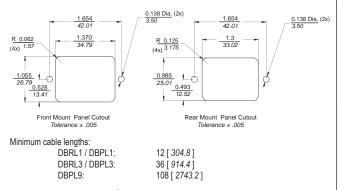
# Case Styles (continued) DBPL



#### **DBRL**



#### **Recommended Panel Cutout**



## **Accessories / Tooling**

Insertion/Extraction Tool:	1643922-1*
Crimp per TE spec:	114-13206
Crimp tool:	M22520/23-01
Indenter head:	M22520/23-04
Locator:	M22520/23-11
Connector system locking kit <sup>1</sup> :	
	Contact TE

\*for DBR / DBP Only ¹Tool required to disengage mated connector when using locking kit

#### **Case Dimensions**

	Α	В	С	D	Ε	F
Part No.	(max)	(max)	±.025 ±.635	±.025 ±.635	±.025 ±.635	±.025 ±.635
60DBJ8	3.2	1.36	1.181	1.654	2.087	1.28
	81.28	34.544	29.997	42.012	53.01	32.512
60DB8	4.06	3.20	1.45	2.50	0.875	2.077
60DBF8	103.12	81.28	36.83	63.50	22.23	52.76
60DBX	6.06	3.50	1.45	2.876	0.875	2.265
00DBX	153.92	88.90	36.83	73.05	22.23	57.53
CODDDI	1.22*	1.181*	2.087	1.654	1.023	0.591
60DBRL	30.99*	29.99	53.009	42.011	25.984	15.011
CODDDI	1.695*	0.93*	2.08	1.654	1.195	0.465
60DBPL	43.05*	23.62*	52.832	42.011	30.353	11.811

\*± 0.025 [0.635]

#### **Performance Data**

#### **Minimum Insertion Loss**

Measured in closed 50 Ohm system

Common Mode / Asymmetrical (Line to Ground)

	Frequency – MHz										
Part No.	0.1	0.15	0.5	1	5	1	20	30	50	100	
60DBJ8	-	-	-	1	13	21	30	40	30	20	

Frequency – MHz											
Part No.	0.05	0.1	0.15	.5	1	3	5	10	20	30	
60DB8	2	7	10	23	30	48	38	28	20	16	
60DBF8	15	22	25	35	42	50	58	54	38	36	
60DBX8	-	10	16	40	48	54	60	51	40	36	

Differential Mode / Symmetrical (Line to Line)

	Frequency – MHz										
Part No.	0.1	0.15	0.5	1	5	1	20	30	50	100	
60DBJ8	5	8	19	26	34	26	20	16	-	-	

	Frequency – MHz											
Part No.	0.05	0.1	0.15	.5	1	3	5	10	20	30		
60DB8	20	26	29	43	53	30	30	24	20	18		
60DBF8	9	15	18	30	34	40	44	44	48	52		
60DBX8	31	30	30	70	70	54	50	60	54	50		