

### Ultra Low Jitter LVDS Crystal Oscillator 5.0 x 3.2mm

## 2.5/3.3V LVDS XO

## NX503



5.0 x 3.2mm Ceramic SMD

#### **Product Features**

- Very low phase jitter < 1.0ps RMS max.
- Wide frequency range 5  $\sim$  1000MHz
- Thicker crystal for improved reliability
- Low supply current 70mA max.
- Industrial Temperature Range
- Pb-free & RoHS compliant

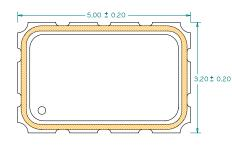
#### **Product Description**

The NX503 XO series is a high performance LVDS crystal oscillator family with very low jitter performance. It supports various options including wider frequency range, 2.5/3.3 voltage, various stabilities, and different package sizes. It is designed to meet the clock source specifications for communication systems, and other high performance equipment.

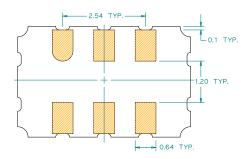
#### **Applications**

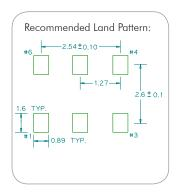
- Networking systems
- Servers and storage systems
- Profession video equipments
- Test and measurement
- FPGA/ASIC clock generation

#### Package: (Scale: none, Dimensions are in mm)







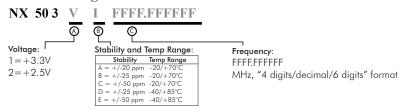


#### **Pin Functions:**

Pin	Function					
1	OE Function					
2	N/C					
3	Ground					
4	Q					
5	$\overline{Q}$					
6	V <sub>CC</sub>					

\*Extended high frequency power decoupling is recommended (see test circuit for minimum recommendation). To ensure optimal performance, do not route RF traces beneath the package.

#### **Part Ordering Information:**



SaRonix-eCera<sup>™</sup> is a Pericom® Semiconductor company • US: +1-408-232-9100 TW: +886-3-4518888 • www

14-0028



All specifications are subject to change without notice. NX503

Rev B

08/13/14

1

# SaRonix-eCera

#### Ultra Low Jitter LVDS Crystal Oscillator 5.0 x 3.2mm

#### **Electrical Performance**

Parameter		Min.	Тур.	Max.	Units	Notes	
Output Frequency		5		1000	MHz		
Supply Voltage		3.135	3.3	3.465	N7	See ordering options	
		2.375	2.5	2.625	V		
Supply Current, Output Enabled				70	mA		
Supply Current, Output Disabled only				40	mA		
Frequency Stability				±50	ppm	See ordering options	
Operating Temperature Range		-40		+85	°C	See ordering options	
Output Logic 0, VO	L	0.9	1.1		V		
Output Logic 1, V <sub>OH</sub>			1.43	1.6	V		
Output Load		$100\Omega$ connected between outputs				Output requires termination	
Differential Output Voltage. V <sub>OD</sub>		0.247		0.454	V		
Duty Cycle		45		55	%	Measured 50% V <sub>CC</sub>	
Rise and Fall Time				400	ps	Measured 20/80% of waveform	
Jitter, Accumulated , RMS (1-σ)				6	ps	20.000 adjacent periods	
Jitter, Phase, RMS	<40MHz		0.4	1	ps	12kHz to 5 MHz frequency band	
	40 to 1000MHz		0.4	1	ps	12kHz to 20 MHz frequency band	
	125MHz, 156.25MHz		0.4	0.6	ps	12kHz to 20 MHz frequency band	
Jitter, pk-pk				40	ps	100,000 random periods	

#### Notes:

1. Stability includes all combinations of operating temperature, load changes, rated input (supply) voltage changes, initial calibration tolerance (25°C), aging (1 year at 25°C average effective ambient temperature), shock and vibration.

2. Phase jitter typical value is depending on output frequencies.

3. For specifications other than those listed, please contact sales.

#### **Output Enable / Disable Function**

Parameter	Min.	Тур.	Max.	Units	Notes
Input Voltage (pin 1), Output Enable	0.7 V <sub>CC</sub>			V	or open
Input Voltage (pin 1), Output Disable (low power standby)			0.3 V <sub>CC</sub>	V	Output is Hi-Z
Output Disable Delay			100	ns	
Output Enable Delay			100	ns	
Start up Time			10	ms	

#### **Absolute Maximum Ratings**

Parameter	Min.	Тур.	Max.	Units	Notes
Storage Temperature	-55		+125	°C	

For the latest product information visit: http://www.pericom.com/products/crystals-and-crystal-oscillators/hiflex-xo/?part=NX503

For test circuit go to: http://www.pericom.com/pdf/sre/tc\_lvds.pdf

For soldering reflow profile and reliability test ratings go to: http://www.pericom.com/pdf/sre/reflow.pdf

For tape and reel information go to: http://www.pericom.com/pdf/sre/tr\_5032\_xo.pdf

SaRonix-eCera™ is a Pericom® Semiconductor company • US: +1-408-232-9100 TW: +886-3-4518888 • www.pericom.com

14-0028



NX503

Rev B