

Micro Commercial Components



Micro Commercial Components 20736 Marilla Street Chatsworth CA 91311

Phone: (818) 701-4933 Fax: (818) 701-4939

2SA1576A-Q 2SA1576A-R 2SA1576A-S

Features

- Lead Free Finish/RoHS Compliant ("P" Suffix designates RoHS Compliant. See ordering information)
- Excellent h_{FE} Linearity
- Complementary to 2SC4081
- Epoxy meets UL 94 V-0 flammability rating
- Moisure Sensitivity Level 1
- Halogen free available upon request by adding suffix "-HF"

Maximum Ratings

Symbol	Rating	Rating	Unit
V_{CEO}	Collector-Emitter Voltage	-50	V
V_{CBO}	Collector-Base Voltage	-60	V
V_{EBO}	Emitter-Base Voltage	-6	V
Ic	Collector Current	-150	mA
Pc	Collector power dissipation	200	mW
TJ	Junction Temperature	150	$^{\circ}\!\mathbb{C}$
T _{STG}	Storage Temperature	-55 to +150	$^{\circ}$ C

Electrical Characteristics @ 25% Unless Otherwise Specified

Symbol	Parameter	Min	Тур	Max	Units
OFF CHARACTERISTICS					
I _{CBO}	Collector Cutoff Current (V _{CB} =-60Vdc)			-100	nAdc
I _{EBO}	Emitter Cutoff Current (V _{EB} =-6.0Vdc)			-100	nAdc

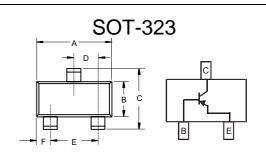
ON CHARACTERISTICS

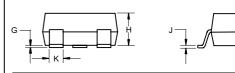
BV _{CBO}	Collector-base breakdown voltage (I _c =-50μAdc)		-		Vdc
BV _{CEO}	Collector-emitter breakdown voltage (k=-1mAdc)	-50			Vdc
BV _{EBO}	Emitter-base breakdown voltage (I _E =-50µAdc)		I	1	Vdc
h _{FE}	DC Current Gain (I _C =-1mAdc, V _{CE} =-6.0Vdc)	120	I	560	
V _{CE(sat)}	Collector Saturation Voltage (I _c =-50mAdc, I _B =-5.0mAdc)		-	-0.5	Vdc
C _{ob}	Output Capacitance (V _{CB} =-12.0Vdc, I _E =0, f=1.0MHz)		5.0		pF
f _T	Gain Bandwidth product (V _{CE} =-12Vdc, I _E =2mAdc,f=30MHz)		100		MHz

hfe CLASSIFICATION

III. GENOGII IGATION						
Rank	Q	R	S			
h _{FE}	120~270	180~390	270~560			
Marking	FQ	FR	FS			

PNP Silicon Epitaxial Transistors





DIMENSIONS					
	INCHES		MM		
DIM	MIN	MAX	MIN	MAX	NOTE
Α	.071	.087	1.80	2.20	
В	.045	.053	1.15	1.35	
С	.083	.096	2.10	2.45	
D	.026 Nominal		0.65Nominal		
Е	.047	.055	1.20	1.40	
F	.012	.016	.30	.40	
G	.000	.004	.000	.100	
Н	.035	.039	.90	1.00	
J	.004	.010	.100	.250	
K	.006	.016	.15	.40	

Suggested Solder Pad Layout 0.70 1.90 mm 0.65 0.65



Micro Commercial Components

2SA1576A

-50 | Ta=100°C | VcE=6V | VcE=

Fig.1 Grounded emitter propagation characteristics

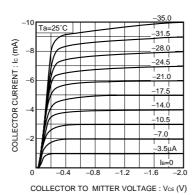


Fig.2 Grounded emitter output characteristics (I)

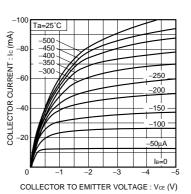


Fig.3 Grounded emitter output characteristics (II)

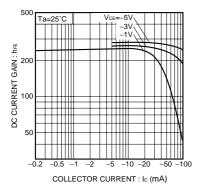


Fig.4 DC current gain vs. collector current (I)

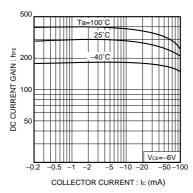


Fig.5 DC current gain vs. collector current (II)

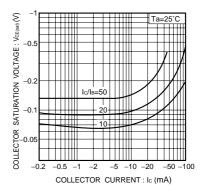


Fig.6 Collector-emitter saturation voltage vs. collector current (I)

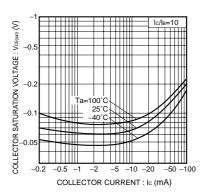


Fig.7 Collector-emitter saturation voltage vs. collector current (II)

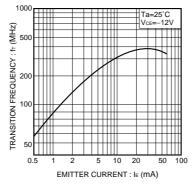


Fig.8 Gain bandwidth product vs. emitter current

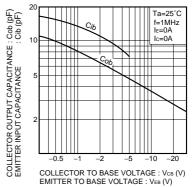


Fig.9 Collector output capacitance vs. collector-base voltage Emitter inputcapacitance vs. emitter-base voltage

www.mccsemi.com



Ordering Information:

Device	Packing
Part Number-TP	Tape&Reel 3 Kpcs/Reel

Note: Adding "-HF" suffix for halogen free, eg. Part Number-TP-HF

IMPORTANT NOTICE

Micro Commercial Components Corp. reserves the right to make changes without further notice to any product herein to make corrections, modifications, enhancements, improvements, or other changes. **Micro Commercial Components Corp.** does not assume any liability arising out of the application or use of any product described herein; neither does it convey any license under its patent rights, nor the rights of others. The user of products in such applications shall assume all risks of such use and will agree to hold **Micro Commercial Components Corp.** and all the companies whose products are represented on our website, harmless against all damages.

LIFE SUPPORT

MCC's products are not authorized for use as critical components in life support devices or systems without the express written approval of Micro Commercial Components Corporation.

CUSTOMER AWARENESS

Counterfeiting of semiconductor parts is a growing problem in the industry. Micro Commercial Components (MCC) is taking strong measures to protect ourselves and our customers from the proliferation of counterfeit parts. MCC strongly encourages customers to purchase MCC parts either directly from MCC or from Authorized MCC Distributors who are listed by country on our web page cited below. Products customers buy either from MCC directly or from Authorized MCC Distributors are genuine parts, have full traceability, meet MCC's quality standards for handling and storage. MCC will not provide any warranty coverage or other assistance for parts bought from Unauthorized Sources. MCC is committed to combat this global problem and encourage our customers to do their part in stopping this practice by buying direct or from authorized distributors.