




Data Sheet

April 2004



Features

- 850 nm oxide confined VCSEL
- Data rate up to 3.1 Gbps
- High fiber coupling efficiency
- · Optical field stable over temperature and current

Applications

- High speed Data Communication and Telecommunication
- Gigabit Ethernet / InfiniBand / FiberChannel / ATM

Ordering Information ZL60001/TBD TO-46 with lens -0°C to +70°C

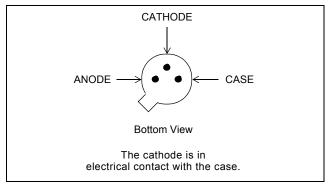


Figure 1 - Pin Diagram

Description

The ZL60001 is a high speed TO-46 assembled 850 nm VCSEL (Vertical Cavity Surface-Emitting Laser).

The product converts electrical current into optical power to be used for fibre optic communications.

The ZL60001 has a narrow beam divergence which is stable over temperature and current. This gives rise to high and stable fibre coupling efficiency without any additional lenses.



WARNING: Laser Radiation, avoid exposure to beam. Class 3B laser product, potential eye hazard. Warning labels in each box

ZL60001 Data Sheet

Optical and Electrical Characteristics – Case Temperature 25°C

Parameter	Symbol	Min.	Тур.	Max.	Unit	Test Condition		
Fiber-Coupled Power (50/125 μm fibre)	P _{fibre}	0.7			mW	I _F = 7 mA		
Optical Power	Po			3.5	mW	I _F = 7 mA		
Threshold Current (0 – 70°C)	I _{th}	1		4.5	mA			
Forward Voltage	V _F	1.6		2.2	V	I _F = 7 mA		
Centre wavelength	λ _C	830	850	860	nm	I _F = 7 mA		
RMS Spectral Width	Δλ			0.85	nm	I _F = 7 mA		
Differential resistance	R _{diff}			50	Ω	I _F = 7 mA		
Relative Intensity Noise	RIN			-120	dB/Hz	I _F = 7 mA, Note 1		
Optical Rise Time (20%-80%)	t _r		80	130	ps	Note 2		
Optical Fall Time (20%-80%)	t _f		100	140	ps	Note 2		
Beam divergence (1/e ²)	θ	5		15	0	Note 3		

Note 1: ANSI X3.230-1994 Note 2: InfiniBand sec. 8.5.3.2

Note 3: Over operating current and bias over threshold

Absolute Maximum Ratings

Parameter	Symbol	Limit	
Storage Temperature	T _S	-40 to +100°C	
Operating Temperature (case)	T _O	0 to +70°C	
Electrical Power Dissipation	P _{diss}	35 mW	
Continuous Forward Current (f<10 kHz)	I _F	15 mA	
Reverse Voltage	V _R	5 V	
Soldering Temperature (2 mm from case for 10 sec)	T _{sld}	260°C	

Thermal Characteristics

Parameter	Symbol	Min	Тур	Max	Unit
Thermal Resistance – Infinite Heat Sink	R _{thjc}		1300		°C/W
Thermal Resistance – No Heat Sink	R _{thja}		1600		°C/W
Temp. Coefficient - Wavelength	dλ/dT _j		0.06		nm/°C
Optical Power – Variation (0 – 70°C)	ΔΡΟ		±0.3		%/°C
Threshold Current – Variation (0 – 70°C)	Δl_{th}		±0.6		mA

ZL60001 Data Sheet

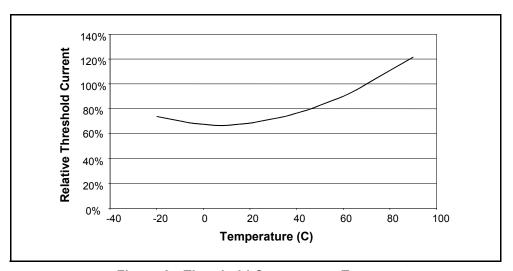


Figure 2 - Threshold Current over Temperature

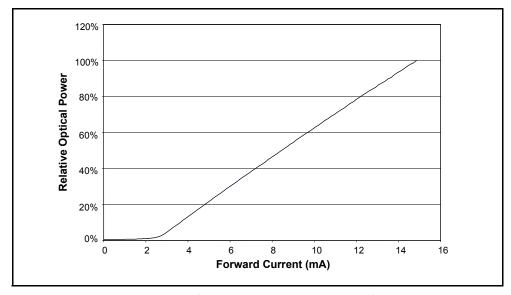
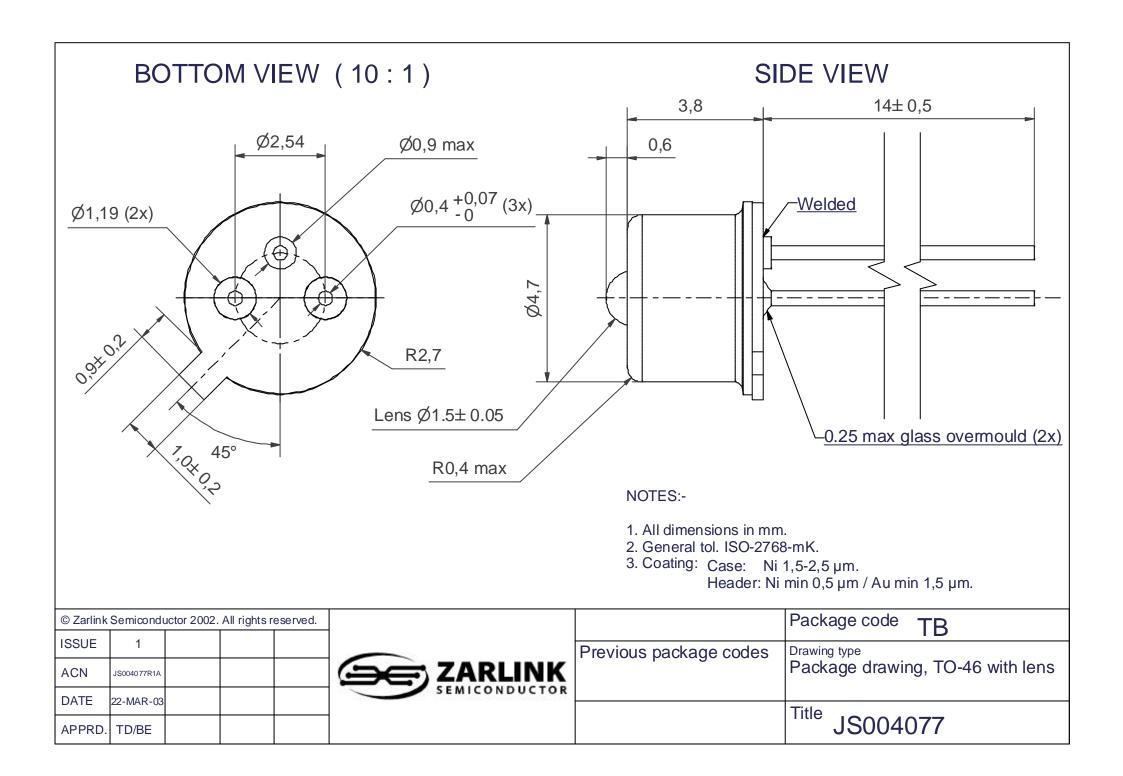


Figure 3 - Optical Power vs Forward Current





For more information about all Zarlink products visit our Web Site at www.zarlink.com

Information relating to products and services furnished herein by Zarlink Semiconductor Inc. or its subsidiaries (collectively "Zarlink") is believed to be reliable. However, Zarlink assumes no liability for errors that may appear in this publication, or for liability otherwise arising from the application or use of any such information, product or service or for any infringement of patents or other intellectual property rights owned by third parties which may result from such application or use. Neither the supply of such information or purchase of product or service conveys any license, either express or implied, under patents or other intellectual property rights owned by Zarlink or licensed from third parties by Zarlink, whatsoever. Purchasers of products are also hereby notified that the use of product in certain ways or in combination with Zarlink, or non-Zarlink furnished goods or services may infringe patents or other intellectual property rights owned by Zarlink.

This publication is issued to provide information only and (unless agreed by Zarlink in writing) may not be used, applied or reproduced for any purpose nor form part of any order or contract nor to be regarded as a representation relating to the products or services concerned. The products, their specifications, services and other information appearing in this publication are subject to change by Zarlink without notice. No warranty or guarantee express or implied is made regarding the capability, performance or suitability of any product or service. Information concerning possible methods of use is provided as a guide only and does not constitute any guarantee that such methods of use will be satisfactory in a specific piece of equipment. It is the user's responsibility to fully determine the performance and suitability of any equipment using such information and to ensure that any publication or data used is up to date and has not been superseded. Manufacturing does not necessarily include testing of all functions or parameters. These products are not suitable for use in any medical products whose failure to perform may result in significant injury or death to the user. All products and materials are sold and services provided subject to Zarlink's conditions of sale which are available on request.

Purchase of Zarlink's I²C components conveys a licence under the Philips I²C Patent rights to use these components in and I²C System, provided that the system conforms to the I²C Standard Specification as defined by Philips.

Zarlink, ZL and the Zarlink Semiconductor logo are trademarks of Zarlink Semiconductor Inc.

Copyright Zarlink Semiconductor Inc. All Rights Reserved.

TECHNICAL DOCUMENTATION - NOT FOR RESALE