

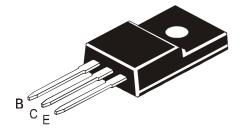
Continental Device India Limited

An ISO/TS 16949 and ISO 9001 Certified Company



NPN SILICON PLANAR POWER TRANSISTOR

CFD2059



TO-220FP Fully Isolated Plastic Package

General Purpose Application

Complementary CFB1367

ABSOLUTE MAXIMUM RATINGS (T_a=25°C unless specified otherwise)

ABSOLUTE MAXIMUM RATINGS (Ta=25°C)	uniess specified otnerw	ise)	
DESCRIPTION	SYMBOL	VALUE	UNIT
Collector Base Voltage	V _{CBO}	100	V
Collector Emitter Voltage	V _{CEO}	100	V
Emitter Base Voltage	V _{EBO}	5.0	V
RMS Isolation Voltage (for 1sec, R.H.	** V _{ISOL} (a)	3500	V_{RMS}
<30%, T _a = 25°C)	(b)	1500	V_{RMS}
Collector Current	I _C	5.0	А
Base Current	I _B	0.5	А
Collector Power Dissipation @T _c =25°C	P _C	30	W
Junction Temperature	T _j	150	°C
Storage Temperature Range	T _{stg}	- 55 to +150	°C

^{**} RMS Isolation Voltage: (a) 3500 V_{RMS} with Package in Clip Mounting Position (b) 1500 V_{RMS} with Package in Screw Mounting Position (for 1sec, R.H.<30%, T_a=25°C; Pulse Test: Pulse Width ≤300ms, Duty Cycle≤2%)

ELECTRICAL CHARACTERISTICS (T_a=25°C unless specified otherwise)

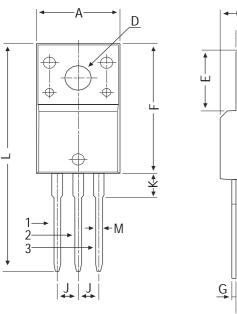
DESCRIPTION	SYMBOL	TEST CONDITION	MIN	TYP	MAX	UNIT
Collector Cut Off Current	I _{CBO}	$V_{CB}=100V, I_{E}=0$			100	μΑ
Emitter Cut Off Current	I _{EBO}	$V_{EB}=5V$, $I_{C}=0$			1.0	mΑ
Collector Emitter Voltage	V_{CEO}	$I_C = 50 \text{mA}, I_B = 0$	100			V
DC Current Gain	*h _{FE}	$V_{CE}=5V$, $I_{C}=1A$	40		240	
	h_{FE}	V_{CE} =5 V , I_{C} =4 A	20			
Collector Emitter Saturation Voltage	V _{CE (sat)}	$I_C=4A$, $I_B=0.4A$			2.0	V
Base Emitter On Voltage	V _{BE (on)}	$V_{CE}=5V$, $I_{C}=1A$			1.5	V
Transition Frequency	f _T	$V_{CE}=5V$, $I_{C}=1A$		12		MHz
Collector Output Capacitance	C_ob	V_{CB} = 10V, I_{E} =0, f =1MHz		100		pF

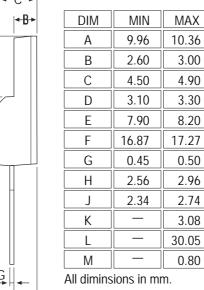
*h _{FE} Classification F	R : 40 - 80	O : 70 - 140	Y : 120 - 240	
-----------------------------------	-------------	--------------	---------------	--

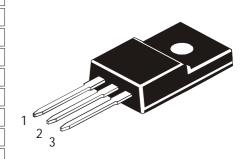
CFD2059Rev121103E

TO-220FP Fully Isolated Plastic Package

TO-220FP Fully Isolated Plastic Package



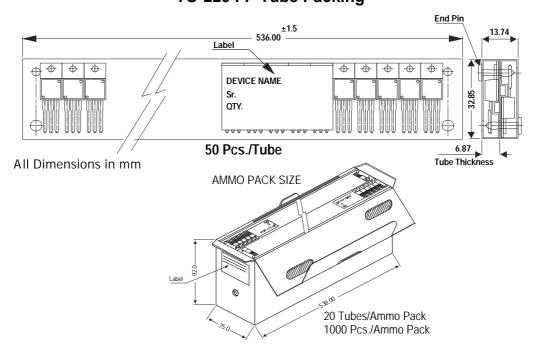




Pin Configuration

- 1. Base
- 2. Collector
- 3. Emitter

TO-220 FP Tube Packing



Packing Detail

PACKAGE	STANDARD PACK		INNER CARTON BOX		OUTER CARTON BOX		
	Details	Net Weight/Qty	Size	Qty	Size	Oty	Gr Wt
TO-220FP	200 pcs/polybag 50 pcs/tube	396 gm/200 pcs 135 gm/50 pcs	3" x 7.5" x 7.5" 3.5" x 3.7" x 21.5"	1K 1K	17" x 15" x 13.5" 19" x 19" x 19"	16K 10K	36 kgs 28 kgs

Notes CFD2059

TO-220FP Fully Isolated Plastic Package

Disclaimer

The product information and the selection guides facilitate selection of the CDIL's Discrete Semiconductor Device(s) best suited for application in your product(s) as per your requirement. It is recommended that you completely review our Data Sheet(s) so as to confirm that the Device(s) meet functionality parameters for your application. The information furnished in the Data Sheet and on the CDIL Web Site/CD are believed to be accurate and reliable. CDIL however, does not assume responsibility for inaccuracies or incomplete information. Furthermore, CDIL does not assume liability whatsoever, arising out of the application or use of any CDIL product; neither does it convey any license under its patent rights nor rights of others. These products are not designed for use in life saving/support appliances or systems. CDIL customers selling these products (either as individual Discrete Semiconductor Devices or incorporated in their end products), in any life saving/support appliances or systems or applications do so at their own risk and CDIL will not be responsible for any damages resulting from such sale(s).

CDIL strives for continuous improvement and reserves the right to change the specifications of its products without prior notice.



CDIL is a registered Trademark of
Continental Device India Limited
C-120 Naraina Industrial Area, New Delhi 110 028, India.
Telephone + 91-11-2579 6150, 5141 1112 Fax + 91-11-2579 5290, 5141 1119
email@cdil.com www.cdilsemi.com

CFD2059Rev121103E