

45 V, 100 mA PNP general-purpose transistors Rev. 1 — 21 February 2012

Product data sheet

1. **Product profile**

1.1 General description

PNP general-purpose transistors in a leadless ultra small SOT883B Surface-Mounted Device (SMD) plastic package.

Table 1. **Product overview**

Type number	Package	Package		
	NXP	JEITA	JEDEC	
BC857AMB	SOT883B	-	-	BC847AMB
BC857BMB	SOT883B	-	-	BC847BMB
BC857CMB	SOT883B	-	-	BC847CMB

1.2 Features and benefits

- Leadless ultra small SMD plastic Power dissipation comparable to SOT23 package
- Low package height of 0.37 mm
- AEC-Q101 qualified

1.3 Applications

- General-purpose switching and amplification
- Mobile applications

1.4 Quick reference data

Table 2.	Quick reference data					
Symbol	Parameter	Conditions	Min	Тур	Max	Unit
V _{CEO}	collector-emitter voltage	open base	-	-	-45	V
I _C	collector current		-	-	-100	mA
h _{FE}	DC current gain	$V_{CE} = -5 \text{ V}; \text{ I}_{C} = -2 \text{ mA}$				
	BC857AMB		125	-	250	
	BC857BMB		220	-	475	
	BC857CMB		420	-	800	



45 V, 100 mA PNP general-purpose transistors

2. Pinning information

Pinning	
Description	Simplified outline Graphic symbol
base	
emitter	
collector	
	Transparent 2
	top view 2 sym013
	Description base emitter

3. Ordering information

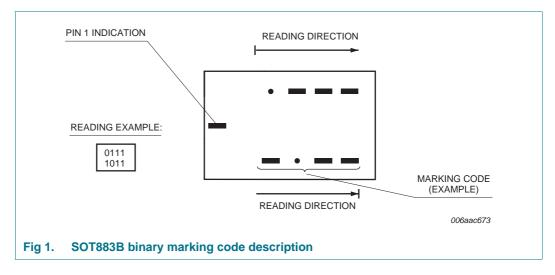
Table 4. Orderin	ng informat	tion	
Type number	Package		
	Name	Description	Version
BC857xMB series	-	leadless ultra small plastic package; 3 solder lands; body 1.0 \times 0.6 \times 0.37 mm	SOT883B

4. Marking

Type number	Marking code ^[1]
BC857AMB	0100 0100
BC857BMB	0100 0101
BC857CMB	0100 0110

[1] For SOT883B binary marking code description, see Figure 1.

4.1 Binary marking code description



45 V, 100 mA PNP general-purpose transistors

5. Limiting values

Table 6. In accorda	Limiting values nce with the Absolute Maximu	m Rating System	(IEC 60)134).		
Symbol	Parameter	Conditions		Min	Мах	Unit
V _{CBO}	collector-base voltage	open emitter		-	-50	V
V _{CEO}	collector-emitter voltage	open base		-	-45	V
V_{EBO}	emitter-base voltage	open collector		-	-5	V
I _C	collector current			-	-100	mA
I _{CM}	peak collector current	single pulse; $t_p \leq 1 \text{ ms}$		-	-200	mA
I _{BM}	peak base current	single pulse; $t_p \leq 1 \text{ ms}$		-	-100	mA
P _{tot}	total power dissipation	$T_{amb} \le 25 \ ^{\circ}C$	[1][2]	-	250	mW
Tj	junction temperature			-	150	°C
T _{amb}	ambient temperature			-55	+150	°C
T _{stg}	storage temperature			-65	+150	°C

[1] Device mounted on an FR4 Printed-Circuit Board (PCB), single-sided copper, tin-plated and standard footprint.

[2] Reflow soldering is the only recommended soldering method.

BC857XMB_SER
Product data sheet

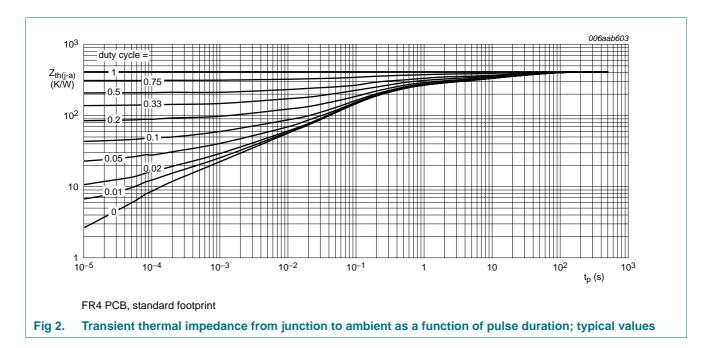
45 V, 100 mA PNP general-purpose transistors

6. Thermal characteristics

Table 7.	Thermal characteristics					
Symbol	Parameter	Conditions	Min	Тур	Max	Unit
R _{th(j-a)}	thermal resistance from junction to ambient	in free air	<u>[1][2]</u> _	-	500	K/W

[1] Device mounted on an FR4 PCB, single-sided copper, tin-plated and standard footprint.

[2] Reflow soldering is the only recommended soldering method.



4 of 14

45 V, 100 mA PNP general-purpose transistors

7. Characteristics

$T_{amb} = 25$	$5~{}^{\circ}\!$	pecified.					
Symbol	Parameter	Conditions		Min	Тур	Max	Unit
I _{CBO}	collector-base	$V_{CB} = -30 \text{ V}; \text{ I}_{E} = 0 \text{ A}$		-	-	-15	nA
	cut-off current	$\label{eq:VCB} \begin{array}{l} V_{CB} = -30 \ \text{V}; \ \textbf{I}_{E} = 0 \ \text{A}; \\ T_{j} = 150 \ ^{\circ}\text{C} \end{array}$		-	-	-5	μA
I _{EBO}	emitter-base cut-off current	$V_{EB} = -5 \text{ V}; \text{ I}_{C} = 0 \text{ A}$		-	-	-100	nA
h _{FE}	DC current gain	V_{CE} = -5 V; I _C = -2 mA					
	BC857AMB		125	-	250		
	BC857BMB			220	-	475	
	BC857CMB			420	-	800	
V _{CEsat}	collector-emitter	$I_{C} = -10 \text{ mA}; I_{B} = -0.5 \text{ mA}$		-	-	-200	mV
	saturation voltage	$I_{C} = -100 \text{ mA}; I_{B} = -5 \text{ mA}$	[1]	-	-	-400	mV
V_{BE}	base-emitter voltage	$I_C = -2 \text{ mA}; V_{CE} = -5 \text{ V}$		-600	-	-750	mV
		$I_C = -10 \text{ mA}; V_{CE} = -5 \text{ V}$		-	-	-820	mV
f _T	transition frequency	$V_{CE} = -5 \text{ V}; \text{ I}_{C} = -10 \text{ mA};$ f = 100 MHz		100	-	-	MHz
Cc	collector capacitance	$\label{eq:VCB} \begin{array}{l} V_{CB}=-10 \text{ V}; I_{E}=i_{e}=0 \text{ A}; \\ f=1 \text{ MHz} \end{array}$		-	-	2.5	pF
NF	noise figure	$\label{eq:lc} \begin{array}{l} I_{C} = -200 \ \mu A; \ V_{CE} = -5 \ V; \\ R_{S} = 2 \ k\Omega; \ f = 1 \ kHz; \\ B = 200 \ Hz \end{array}$		-	-	10	dB

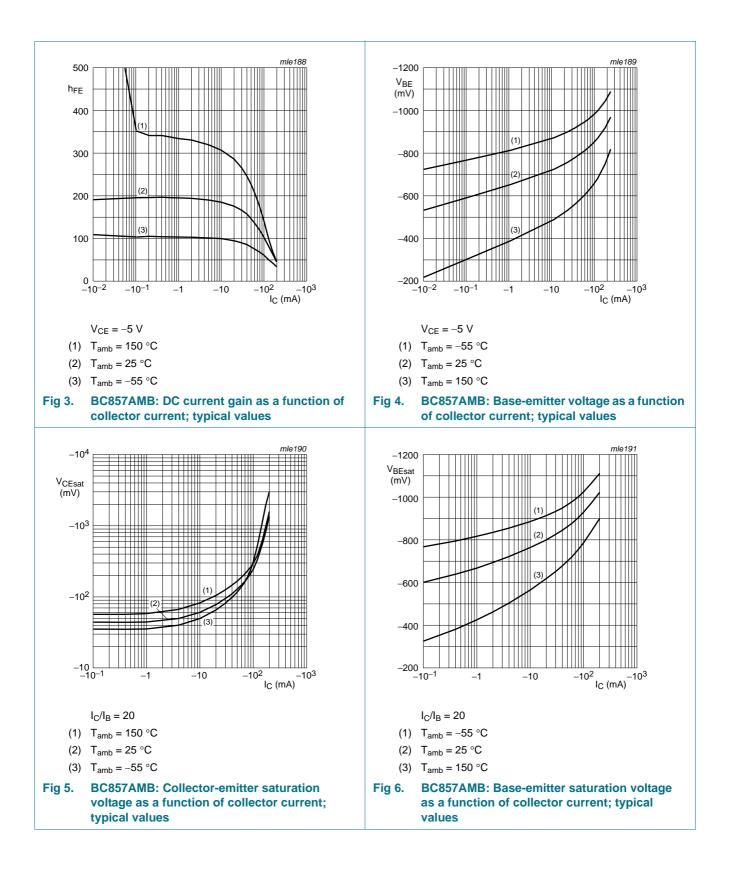
[1] Pulse test: $t_p \le 300 \ \mu s; \ \delta \le 0.02.$

BC857XMB_SER
Product data sheet

NXP Semiconductors

BC857xMB series

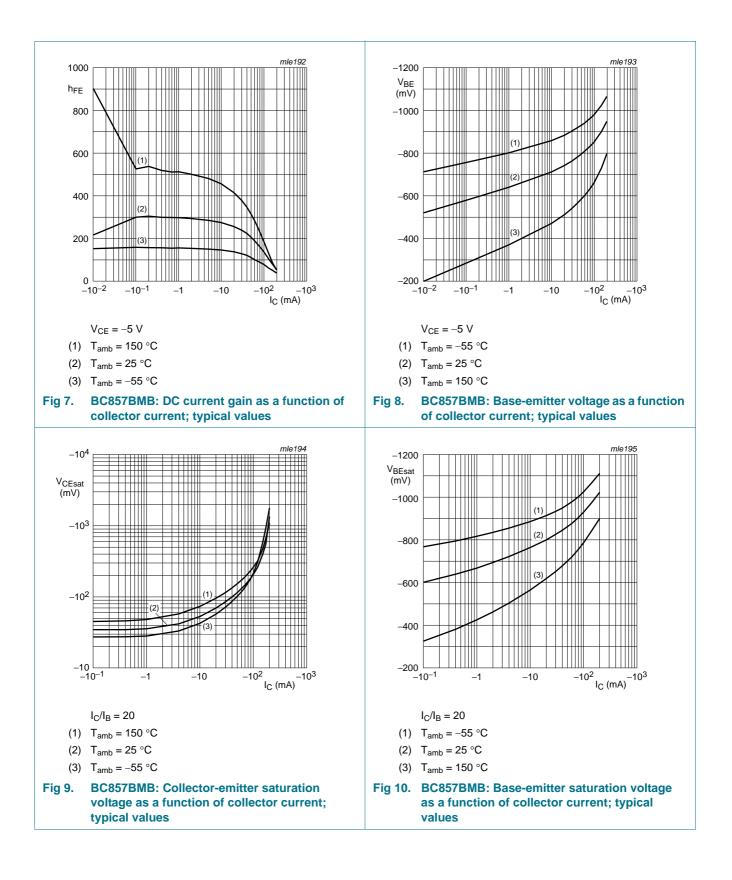
45 V, 100 mA PNP general-purpose transistors



NXP Semiconductors

BC857xMB series

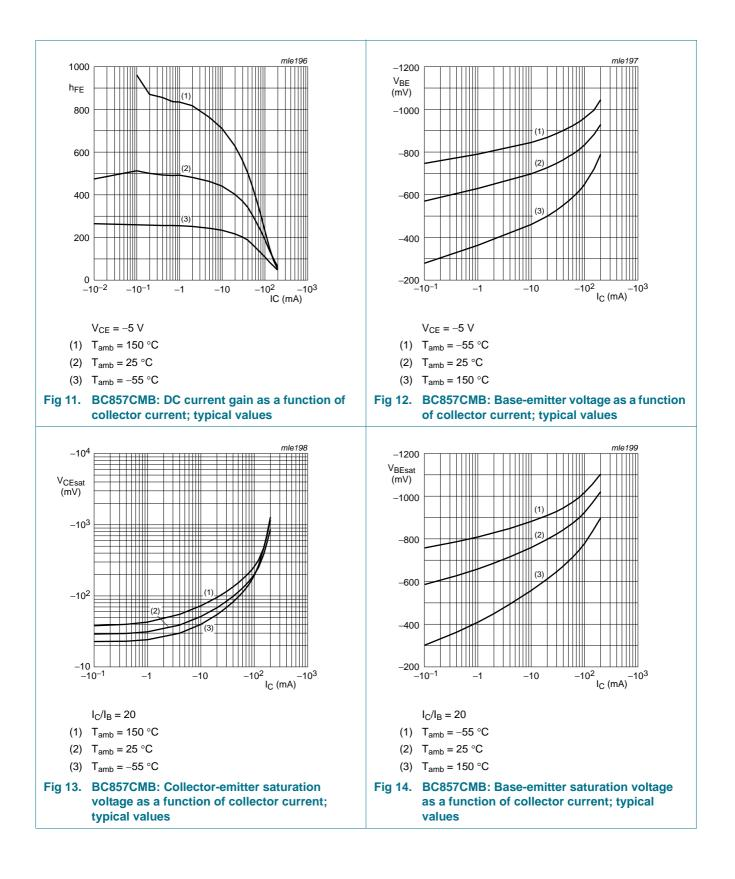
45 V, 100 mA PNP general-purpose transistors



NXP Semiconductors

BC857xMB series

45 V, 100 mA PNP general-purpose transistors



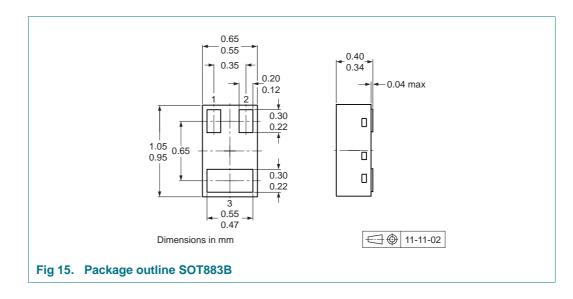
45 V, 100 mA PNP general-purpose transistors

8. Test information

8.1 Quality information

This product has been qualified in accordance with the Automotive Electronics Council (AEC) standard *Q101* - *Stress test qualification for discrete semiconductors*, and is suitable for use in automotive applications.

9. Package outline



10. Packing information

Table 9. Packing methods

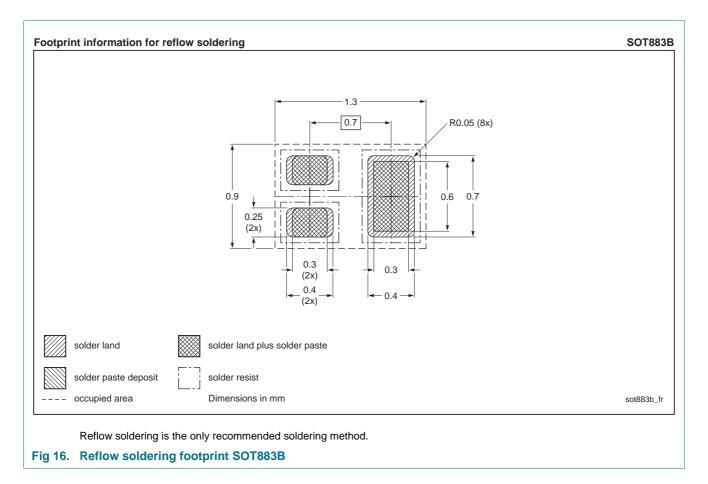
The indicated -xxx are the last three digits of the 12NC ordering code.[1]

Type number	Package	Description	Packing quantity
			10000
BC857xMB series	SOT883B	2 mm pitch, 8 mm tape and reel	-315

[1] For further information and the availability of packing methods, see Section 14.

45 V, 100 mA PNP general-purpose transistors

11. Soldering



45 V, 100 mA PNP general-purpose transistors

12. Revision history

Table 10. Revision hist	ory			
Document ID	Release date	Data sheet status	Change notice	Supersedes
BC857XMB_SER v.1	20120221	Product data sheet	-	•

45 V, 100 mA PNP general-purpose transistors

13. Legal information

13.1 Data sheet status

Document status[1][2]	Product status ^[3]	Definition
Objective [short] data sheet	Development	This document contains data from the objective specification for product development.
Preliminary [short] data sheet	Qualification	This document contains data from the preliminary specification.
Product [short] data sheet	Production	This document contains the product specification.

[1] Please consult the most recently issued document before initiating or completing a design.

[2] The term 'short data sheet' is explained in section "Definitions".

[3] The product status of device(s) described in this document may have changed since this document was published and may differ in case of multiple devices. The latest product status information is available on the Internet at URL http://www.nxp.com.

13.2 Definitions

Draft — The document is a draft version only. The content is still under internal review and subject to formal approval, which may result in modifications or additions. NXP Semiconductors does not give any representations or warranties as to the accuracy or completeness of information included herein and shall have no liability for the consequences of use of such information.

Short data sheet — A short data sheet is an extract from a full data sheet with the same product type number(s) and title. A short data sheet is intended for quick reference only and should not be relied upon to contain detailed and full information. For detailed and full information see the relevant full data sheet, which is available on request via the local NXP Semiconductors sales office. In case of any inconsistency or conflict with the short data sheet, the full data sheet shall prevail.

Product specification — The information and data provided in a Product data sheet shall define the specification of the product as agreed between NXP Semiconductors and its customer, unless NXP Semiconductors and customer have explicitly agreed otherwise in writing. In no event however, shall an agreement be valid in which the NXP Semiconductors product is deemed to offer functions and qualities beyond those described in the Product data sheet.

13.3 Disclaimers

Limited warranty and liability — Information in this document is believed to be accurate and reliable. However, NXP Semiconductors does not give any representations or warranties, expressed or implied, as to the accuracy or completeness of such information and shall have no liability for the consequences of use of such information. NXP Semiconductors takes no responsibility for the content in this document if provided by an information source outside of NXP Semiconductors.

In no event shall NXP Semiconductors be liable for any indirect, incidental, punitive, special or consequential damages (including - without limitation - lost profits, lost savings, business interruption, costs related to the removal or replacement of any products or rework charges) whether or not such damages are based on tort (including negligence), warranty, breach of contract or any other legal theory.

Notwithstanding any damages that customer might incur for any reason whatsoever, NXP Semiconductors' aggregate and cumulative liability towards customer for the products described herein shall be limited in accordance with the *Terms and conditions of commercial sale* of NXP Semiconductors.

Right to make changes — NXP Semiconductors reserves the right to make changes to information published in this document, including without limitation specifications and product descriptions, at any time and without notice. This document supersedes and replaces all information supplied prior to the publication hereof.

Suitability for use — NXP Semiconductors products are not designed, authorized or warranted to be suitable for use in life support, life-critical or safety-critical systems or equipment, nor in applications where failure or malfunction of an NXP Semiconductors product can reasonably be expected to result in personal injury, death or severe property or environmental damage. NXP Semiconductors and its suppliers accept no liability for inclusion and/or use of NXP Semiconductors products in such equipment or applications and therefore such inclusion and/or use is at the customer's own risk.

Applications — Applications that are described herein for any of these products are for illustrative purposes only. NXP Semiconductors makes no representation or warranty that such applications will be suitable for the specified use without further testing or modification.

Customers are responsible for the design and operation of their applications and products using NXP Semiconductors products, and NXP Semiconductors accepts no liability for any assistance with applications or customer product design. It is customer's sole responsibility to determine whether the NXP Semiconductors product sole and fit for the customer's applications and products planned, as well as for the planned application and use of customer's third party customer(s). Customers should provide appropriate design and operating safeguards to minimize the risks associated with their applications and products.

NXP Semiconductors does not accept any liability related to any default, damage, costs or problem which is based on any weakness or default in the customer's applications or products, or the application or use by customer's third party customer(s). Customer is responsible for doing all necessary testing for the customer's applications and products using NXP Semiconductors products in order to avoid a default of the applications and the products or of the application or use by customer's third party customer(s). NXP does not accept any liability in this respect.

Limiting values — Stress above one or more limiting values (as defined in the Absolute Maximum Ratings System of IEC 60134) will cause permanent damage to the device. Limiting values are stress ratings only and (proper) operation of the device at these or any other conditions above those given in the Recommended operating conditions section (if present) or the Characteristics sections of this document is not warranted. Constant or repeated exposure to limiting values will permanently and irreversibly affect the quality and reliability of the device.

Terms and conditions of commercial sale — NXP Semiconductors products are sold subject to the general terms and conditions of commercial sale, as published at http://www.nxp.com/profile/terms, unless otherwise agreed in a valid written individual agreement. In case an individual agreement is concluded only the terms and conditions of the respective agreement shall apply. NXP Semiconductors hereby expressly objects to applying the customer's general terms and conditions with regard to the purchase of NXP Semiconductors products by customer.

No offer to sell or license — Nothing in this document may be interpreted or construed as an offer to sell products that is open for acceptance or the grant, conveyance or implication of any license under any copyrights, patents or other industrial or intellectual property rights.

BC857XMB_SER

45 V, 100 mA PNP general-purpose transistors

Export control — This document as well as the item(s) described herein may be subject to export control regulations. Export might require a prior authorization from competent authorities.

Quick reference data — The Quick reference data is an extract of the product data given in the Limiting values and Characteristics sections of this document, and as such is not complete, exhaustive or legally binding.

14. Contact information

For more information, please visit: http://www.nxp.com

For sales office addresses, please send an email to: salesaddresses@nxp.com

13.4 Trademarks

Notice: All referenced brands, product names, service names and trademarks are the property of their respective owners.

45 V, 100 mA PNP general-purpose transistors

15. Contents

1	Product profile 1
1.1	General description 1
1.2	Features and benefits 1
1.3	Applications 1
1.4	Quick reference data 1
2	Pinning information 2
3	Ordering information 2
4	Marking 2
4.1	Binary marking code description 2
5	Limiting values 3
6	Thermal characteristics 4
7	Characteristics 5
8	Test information 9
8.1	Quality information 9
9	Package outline 9
10	Packing information 9
11	Soldering 10
12	Revision history 11
13	Legal information 12
13.1	Data sheet status 12
13.2	Definitions 12
13.3	Disclaimers
13.4	Trademarks 13
14	Contact information 13
15	Contents 14

Please be aware that important notices concerning this document and the product(s) described herein, have been included in section 'Legal information'.

© NXP B.V. 2012.

All rights reserved.

For more information, please visit: http://www.nxp.com For sales office addresses, please send an email to: salesaddresses@nxp.com

Date of release: 21 February 2012 Document identifier: BC857XMB_SER