

SK10200FC

Technical Data Data Sheet N0967, Rev. - **Green Products**

SK10200FC SCHOTTKY RECTIFIER

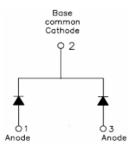
Applications:

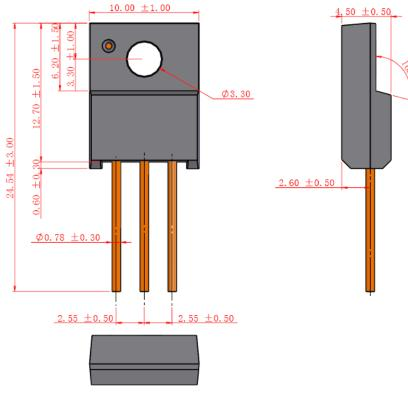
- Switching power supply
- Converters
- Free-Wheeling diodes
- Reverse battery protection

Features:

- 150°C TJ operation
- Center tap configuration
- Low forward voltage drop
- High purity, high temperature epoxy encapsulation for enhanced mechanical strength and moisture resistance
- High frequency operation
- Guard ring for enhanced ruggedness and long term reliability
- This is a Pb Free Device
- All SMC parts are traceable to the wafer lot
- Additional testing can be offered upon request

Mechanical Dimensions (In mm):







Weiqi Street, Airport Development Zone, Jiangning District, Nanjing, China 211113 [(86) 25-87123907 •
FAX (86) 25-87123900 • World Wide Web Site - http://www.sangdest.com.cn • E-Mail Address - sales@ sangdest.com.cn •



Technical Data Data Sheet N0967, Rev. -

Marking Diagram:

SK1 0200FC G

Cautions: Molding resin Epoxy resin UL:94V-0

Ordering Information:

Device	Package	Shipping
SK10200FC	ITO-220AB (Pb-Free)	50 pcs / tube

For information on tape and reel specifications, including part orientation and tape sizes, please refer to our Tape and Reel Packaging Specification.

Maximum Ratings:

Characteristics	Symbol	Condition	Max.	Units
Peak Inverse Voltage	V_{RWM}	-	200	V
Max. Average Forward	I _{F(AV)}	50% duty cycle @T _C =105°C, rectangular wave form	10	A
Max. Peak One Cycle Non-Repetitive Surge Current (per leg)	I _{FSM}	8.3 ms, half Sine pulse	128	A

SK10200FC

Green Products

Where XXXXX is YYWWL

SK	= Device Type
10	= Forward Current (10A)
200	= Reverse Voltage (200V)
FC	= Configuration
SSG	= SSG
YY	= Year
WW	= Week
L	= Lot Number





Technical Data Data Sheet N0967, Rev. -

*

Green Products

Electrical Characteristics:

Characteristics	Symbol	Condition	Max.	Units
Max. Forward Voltage Drop	V _{F1}	@ 5A, Pulse, T _J = 25 °C	0.98	V
(per leg) *	V _{F2}	@ 5 A, Pulse, T _J = 125 °C	0.78	V
Max. Reverse Current (per		$@V_R = rated V_R$	1.00	mA
leg) *	I _{R1}	$T_J = 25 \ ^{\circ}C$	1.00	mA
		$@V_R = rated V_R$	7.0	س ۸
	I _{R2}	T _J = 125 °C	7.0	mA
Max. Junction Capacitance	Ст	$@V_{R} = 5V, T_{C} = 25 \ ^{\circ}C$	150	pF
(per leg)		f _{SIG} = 1MHz		
Typical Series Inductance	L _S	Measured lead to lead 5 mm from	8.0	nH
(per leg)		package body		
Max. Voltage Rate of Change	dv/dt	-	10,000	V/µs

Pulse Width < 300 μ s, Duty Cycle <2%

Thermal-Mechanical Specifications:

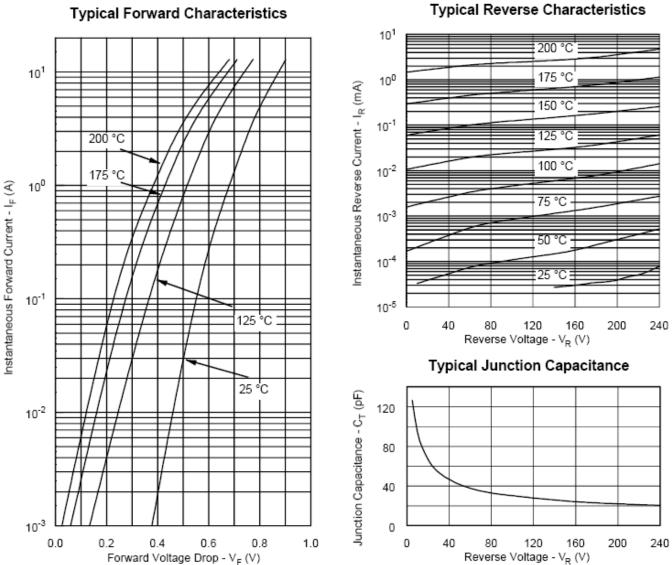
Characteristics	Symbol	Condition	Specification	Units
Max. Junction Temperature	ΤJ	-	-55 to +150	°C
Max. Storage Temperature	T _{stg}	-	-55 to +150	°C
Maximum Thermal				
Resistance Junction to Case	$R_{ ext{ heta}JC}$	DC operation	3.5	°C/W
(per leg)				
Maximum Thermal				
Resistance Junction to Case	$R_{ ext{ heta}JC}$	DC operation	1.75	°C/W
(per package)				
Approximate Weight	wt	-	2	g
Case Style		ITO-220AB		

Weiqi Street, Airport Development Zone, Jiangning District, Nanjing, China 211113 [(86) 25-87123907 •
FAX (86) 25-87123900 • World Wide Web Site - http://www.sangdest.com.cn • E-Mail Address - sales@ sangdest.com.cn •



SK10200FC

Technical Data Data Sheet N0967, Rev. - Green Products



Typical Forward Characteristics

• Weiqi Street, Airport Development Zone, Jiangning District, Nanjing, China 211113 🛽 (86) 25-87123907 • • FAX (86) 25-87123900 • World Wide Web Site - http://www.sangdest.com.cn • E-Mail Address - sales@ sangdest.com.cn •



Green Products

DISCLAIMER:

1- The information given herein, including the specifications and dimensions, is subject to change without prior notice to improve product characteristics. Before ordering, purchasers are advised to contact the SMC - Sangdest Microelectronics (Nanjing) Co., Ltd sales department for the latest version of the datasheet(s).

2- In cases where extremely high reliability is required (such as use in nuclear power control, aerospace and aviation, traffic equipment, medical equipment, and safety equipment), safety should be ensured by using semiconductor devices that feature assured safety or by means of users' fail-safe precautions or other arrangement.

3- In no event shall SMC - Sangdest Microelectronics (Nanjing) Co., Ltd be liable for any damages that may result from an accident or any other cause during operation of the user's units according to the datasheet(s). SMC - Sangdest Microelectronics (Nanjing) Co., Ltd assumes no responsibility for any intellectual property claims or any other problems that may result from applications of information, products or circuits described in the datasheets.

4- In no event shall SMC - Sangdest Microelectronics (Nanjing) Co., Ltd be liable for any failure in a semiconductor device or any secondary damage resulting from use at a value exceeding the absolute maximum rating.

5- No license is granted by the datasheet(s) under any patients or other rights of any third party or SMC - Sangdest Microelectronics (Nanjing) Co., Ltd.

6- The datasheet(s) may not be reproduced or duplicated, in any form, in whole or part, without the expressed written permission of SMC -Sangdest Microelectronics (Nanjing) Co., Ltd.

7- The products (technologies) described in the datasheet(s) are not to be provided to any party whose purpose in their application will hinder maintenance of international peace and safety nor are they to be applied to that purpose by their direct purchasers or any third party. When exporting these products (technologies), the necessary procedures are to be taken in accordance with related laws and regulations..