

■ Features :

- Wide input range 180~528VAC
- · Built-in active PFC function
- High efficiency up to 91%
- Protections: Short circuit / Over current / Over voltage / Over temperature
- · Cooling by free air convection
- OCP point adjustable through output cable or internal potentiometer
- IP67 / IP65 design for indoor or outdoor installations
- Three in one dimming function (0~10Vdc or 10V PWM signal or resistance)
- Suitable for LED lighting and street lighting applications
- · Compliance to worldwide safety regulations for lighting
- Suitable for dry / damp / wet locations
- 5 years warranty (Note.8)



HVG-150-12A

A: IP65 rated. Output voltage and constant current level can be adjusted through internal potentiometer.

B: IP67 rated. Constant current level adjustable through output cable with 0~10Vdc or 10V PWM signal or resistance.

D (option): IP67 rated. Timer dimming function, contact MEAN WELL for details.

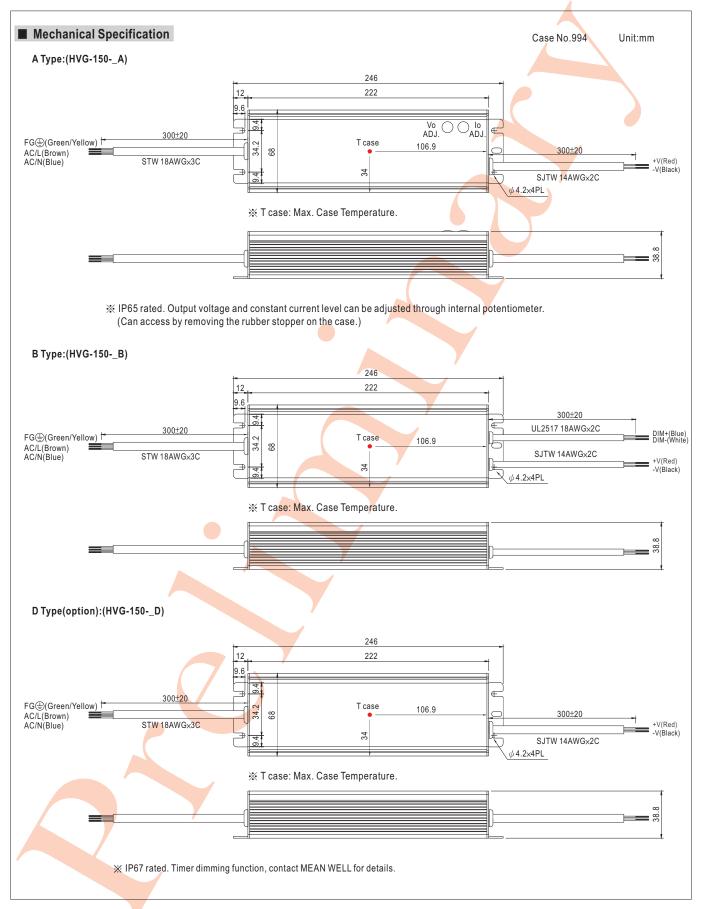
SPECIFICATION

MODEL		HVG-150-12	HVG-150-15	HVG-150-20	HVG-150-24	HVG-150-30	HVG-150-36	HVG-150-42	HVG-150-48	HVG-150-54				
	DC VOLTAGE	12V	15V	20V	24V	30V	36V	42V	48V	54V				
	RATED CURRENT	10A	10A	7.5A	6.25A	5A	4.17A	3.58A	3.13A	2.78A				
	RATED POWER	120W	150W	150W	150W	150W	150.12W	150.36W	150.24W	150.12W				
	RIPPLE & NOISE (max.) Note.2	150mVp-p	150mVp-p	150mVp-p	150mVp-p	200mVp-p	200mVp-p	200mVp-p	200mVp-p	200mVp-p				
	VOLTAGE ADJ. RANGE Note.5	10.8 ~ 13.5V	13.5 ~ 17V	17 ~ 22V	22 ~ 27V	27 ~ 33V	33 ~ 40V	38 ~ 46V	43 ~ 53V	49 ~ 58V				
OUTDUT	OUDDENT AD L DANGE	Can be adjusted by internal potentiometer or through output cable												
OUTPUT	CURRENT ADJ. RANGE	5.5 ~ 10A	5.5 ~ 10A	4.13 ~ 7.5A	3.44 ~ 6.25A	2.75 ~ 5A	2.29 ~ 4.17A	1.97 ~ 3.58A	1.72 ~ 3.13A	1.53 ~ 2.78A				
	VOLTAGE TOLERANCE Note.3	±2.5%	±2.0%	±1.0%	±1.0%	±1.0%	±1.0%	±1.0%	±1.0%	±1.0%				
	LINE REGULATION	±0.5%	±0.5%	±0.5%	±0.5%	±0.5%	±0.5%	±0.5%	±0.5%	±0.5%				
	LOAD REGULATION	±2.0%	±1.5%	±1.0%	±0.5%	±0.5%	±0.5%	±0.5%	±0.5%	±0.5%				
	SETUP, RISE TIME	2500ms, 80ms at full load 480VAC / 347VAC; B type 3000ms, 280ms at 95% load 480VAC / 347VAC												
	HOLD UP TIME (Typ.)	16ms at full lo	ad 480VAC	347V <mark>A</mark> C										
	VOLTAGE RANGE Note.4	180 ~ 528VAC	254VDC	~ 747VDC	7									
	FREQUENCY RANGE	47 ~ 63Hz												
	POWER FACTOR (Typ.)	PF ≥ 0.98/230VAC, PF ≥ 0.97/277VAC, PF ≥ 0.95/347VAC, PF ≥ 0.93/480VAC at full load (Please refer to "Power Factor Characteristic" curve)												
INPUT	EFFICIENCY (Typ.)	87%	88%	89%	90%	90%	90%	90%	90%	91%				
	AC CURRENT (Typ.)	0.48A/347VAC												
	INRUSH CURRENT (Typ.)	COLD START 55A / 480VAC												
	LEAKAGE CURRENT	<0.75mA / 480VAC												
	OVED CURRENT	95 ~ 108%												
	OVER CURRENT	Protection type: Constant current limiting, recovers automatically after fault condition is removed												
	SHORT CIRCUIT	Constant current limiting, recovers automatically after fault condition is removed												
PROTECTION	OVER VOLTAGE	14.4 ~ 16.8V	18 ~ 21V	23 ~ 27V	28 ~ 34V	34 ~ 38V	41 ~ 46V	47 ~ 53V	54 ~ 60V	59 ~ 65V				
		Protection type: Shut down o/p voltage with auto-recovery or re-power on to recovery												
	01/50 754050 47405	100°C ±10°C	(RTH2)											
	OVER TEMPERATURE	Protection type : Shut down o/p voltage, recovers automatically after temperature goes down												
	WORKING TEMP.	AP40 ~ +70°C (Refer to "Derating Curve")												
	WORKING HUMIDITY	20 ~ 95% RH	non-condensir	ng										
ENVIRONMENT	STORAGE TEMP., HUMIDITY	-40 ~ +80°C,	10 ~ 95% RH											
	TEMP. COEFFICIENT	±0.03%/℃ (0	~50°C)											
	VIBRATION	10 ~ 500Hz, 5G 12min./1cycle, period for 72min. each along X, Y, Z axes												
	SAFETY STANDARDS Note.6													
SAFETY & EMC	WITHSTAND VOLTAGE	I/P-O/P:3.75	KVAC I/P-F0	G:1.88KVAC	O/P-FG:0.5K	VAC								
	ISOLATION RESISTANCE	I/P-O/P, I/P-F	G, O/P-FG:10	00M Ohms / 50	0VDC / 25°C /	70% RH								
	EMC EMISSION	Compliance to	EN55015, EN	161000-3-2 Cla	ass C (≧55% I	load,≧60% loa	ad only for 12V	model); EN61	000-3-3, FCC	part 15 class E				
	EMC IMMUNITY	Compliance to	EN61000-4-2	,3,4,5,6,8,11, I	EN61547, light	industry level ((surge 4KV), ci	riteria A						
	MTBF	Khrs min.	MIL-HDBK-2											
OTHERS	DIMENSION	246*68*38.8	mm (L*W*H)											
	PACKING	Kg	· · · · ·											
NOTE	1. All parameters NOT special	ly mentioned are measured at 347VAC input, rated load and 25°C of ambient temperature.												

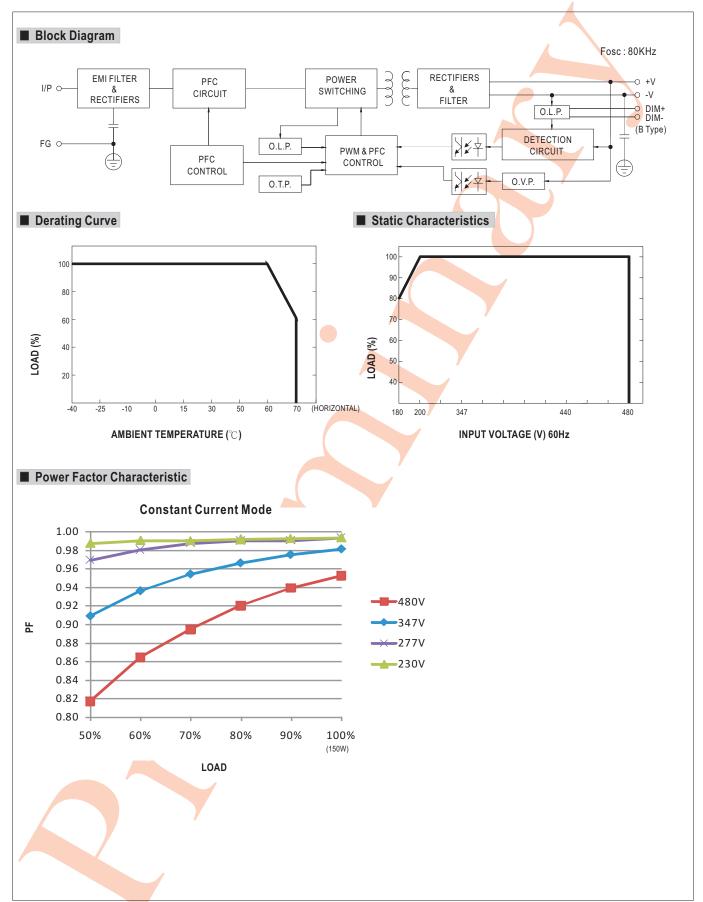
NOTE

- 2. Ripple & noise are measured at 20MHz of bandwidth by using a 12" twisted pair-wire terminated with a 0.1uf & 47uf parallel capacitor.
- 3. Tolerance: includes set up tolerance, line regulation and load regulation.
- 4. Derating may be needed under low input voltages. Please check the static characteristics for more details.
- 6. Safety and EMC design refer to EN60598-1, CNS15233, GB7000.1.
- 7. The power supply is considered as a component that will be operated in combination with final equipment. Since EMC performance will be affected by the complete installation, the final equipment manufacturers must re-qualify EMC Directive on the complete installation again.
- 8. Refer to warranty statement.





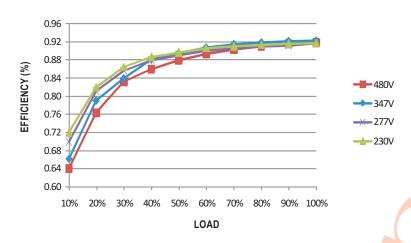






■ EFFICIENCY vs LOAD (48V Model)

HVG-150 series possess superior working efficiency that up to 91% can be reached in field applications.

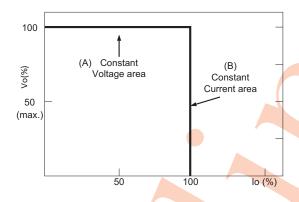


■ DRIVING METHODS OF LED MODULE

There are two major kinds of LED drive method "direct drive" and "with LED driver".

A typical LED power supply may either work in "constant voltage mode (CV) or constant current mode (CC)" to drive the LEDs.

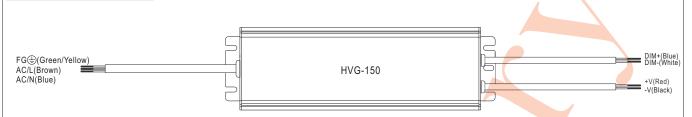
Mean Well's LED power supply with CV+ CC characteristic can be operated at both CV mode (with LED driver, at area (A) and CC mode (direct drive, at area (B).



Typical LED power supply I-V curve







- Built-in 3 in 1 dimming function, IP67 rated. Output constant current level can be adjusted through output cable by connecting a resistance or 0 ~ 10Vdc or 10V PWM signal between DIM+ and DIM-.
- \times Please DO NOT connect "DIM-" to "-V".
- \times Reference resistance value for output current adjustment (Typical)

Resistance	Single driver	10K Ω	20K Ω	30K Ω	40K Ω	50K Ω	60K Ω	70K Ω	80KΩ	90ΚΩ	100K Ω	OPEN
value	Multiple drivers	10KΩ/N	20KΩ/N	30KΩ/N	40KΩ/N	50KΩ/N	60K Ω /N	70KΩ/N	80KΩ/N	90KΩ/N	100KΩ/N	
Percentage	e of rated current	10%	20%	30%	40%	50%	60%	70%	80%	90%	100%	102%~108%

※ 0 ~ 10V dimming function for output current adjustment (Typical)

Dimming value	0V	1V	2V	3V	4V	5V	6V	7V	8V	9V	10V	OPEN
Percentage of rated current	0%	10%	20%	30%	40%	50%	60%	70%	80%	90%	100%	102%~108%

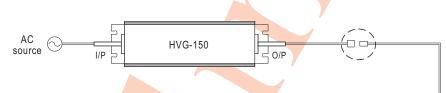
* 10V PWM signal for output current adjustment (Typical): Frequency range: 100Hz ~ 3KHz

Duty value	10%	20%	30%	40%	50%	60%	70%	80%	90%	100%	OPEN
Percentage of rated current	10%	20%	30%	40%	50%	60%	70%	80%	90%	100%	102%~108%

■ WATERPROOF CONNECTION

O Waterproof connector

Waterproof connector can be assembled on the output cable of HVG-150 to operate in dry/wet/damp or outdoor environment.



Size	Pin Configura	tion (Female)			
M12	00	000			
IVITZ	4-PIN	5-PIN			
	5A/PIN	5A/PIN			
Order No.	M12-04	M12-05			
Suitable Current	10A max.	10A max.			

Size	Pin Configuration (Female)					
M15	00					
MITO	2-PIN					
7	12A/PIN					
Order No.	M15-02					
Suitable Current	12A max.					

