High Current Fuses



ZCASE SINGLE MEGA/STARTER



Description

The Single Zcase is a Minimal Footprint Bolt Down Fuse with a wide rating range up to 600A in the same packaging size. The Time Current characteristic is similar to the well known Mega Design and can used as full wire protection until 250A. Higher ratings mostly used for typically Starter Fuse application as a protector fuse. The fuse design is optimized for a one bolt connection M6 (125 A - 250 A) or M8 (300 A - 600 A) and can used directly on a battery post or busbar connection. Littlefuse is offering a complete solution for the necessary stud and different busbar connections including some battery clamps.

Specifications

Cover/Base Material:	PPA
Insulating Tube:	Out
Terminal:	Tin
Voltage Rating:	32V
Interrupting Rating:	200
Operating temperature:	-40
Mounting Torque M6:	9.81
Mounting Torque M8:	14N

PPA (33% GF) Out of ceramic Tin plated Copper 32V DC 2000A @ 32V VDC -40 to 125°C 9.8Nm±1.4Nm 14Nm±2Nm

Ordering Information

Part Number	Package Size
3298XXX.ZXSTA	480
3298XXX.Z	480

Time-Current Characteristics

% of Rating	Opening Time Min / Max (s)				
· ·	125A - 250A	300A - 600A			
50	- / -	14,400 /-			
100	14,400 /-	- / -			
135	120 / 1800	- / -			
200	1 / 15	1 / 40			
350	0.300 / 5	0.300 / 5			
500	- / -	0.100 / 1 (only for 500A)			
600	0.100 / 1	0.100 / 1 (except 600A)			

Ratings

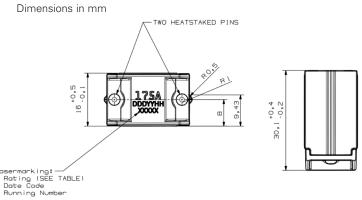
Part number	Current Rating	Wire size	Max. Voltage Drop	Average Cold Resistance	l²t
3298125.Z	125 A	16 mm²	110 mV	0.39 mOhm	45000 A²s
3298150.Z	150 A	25 mm²	110 mV	0.32 mOhm	75000 A²s
3298175.Z	175 A	25 mm²	110 mV	0.26 mOhm	140000 A²s
3298200.Z	200 A	35 mm²	110 mV	0.231 mOhm	235000 A²s
3298225.Z	225 A	35 mm²	110 mV	0.175 mOhm	95000 A²s
3298250.Z	250 A	50 mm²	110 mV	0.167 mOhm	160000 A²s
3298300.ZXSTA	300 A	35 mm²	70 mV	0.128 mOhm	310000 A²s
3298350.ZXSTA	350 A	35 mm²	70 mV	0.103 mOhm	570000 A²s
3298400.ZXSTA	400 A	50 mm²	70 mV	0.084 mOhm	870000 A²s
3298500.ZXSTA	500 A	50 mm²	70 mV	0.065 mOhm	1550000 A²s
3298600.ZXSTA	600 A	50 mm²	70 mV	0.049 mOhm	3000000 A²s
3298900.Z	SHUNT	50 mm²	-	-	-

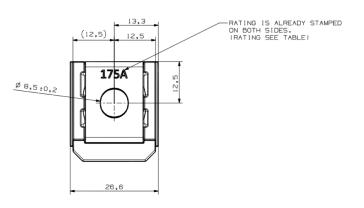


High Current Fuses

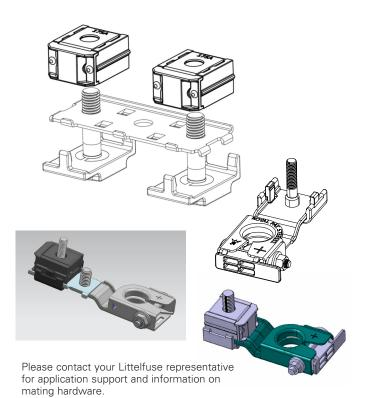
ZCASE SINGLE MEGA/STARTER

Dimensions

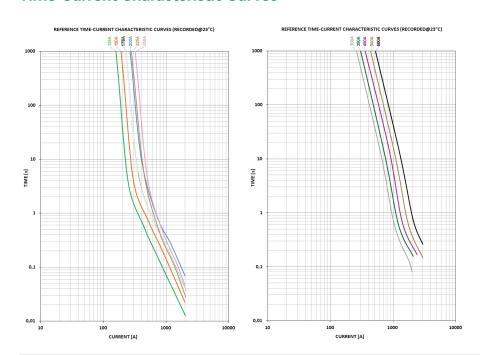




Examples of Single ZCASE Applications



Time-Current Characteristic Curves



All ZCase Starters T/C curves were performed on the left or right side of the metal bar as shown in pictures above. A 50mm² Cu wire was mounted at the mid hole (M8) of the metal bar as current feed.

www.littelfuse.com