LV0111CF

Monolithic Linear IC

Photo IC for Micro-sized illumination Sensor



http://onsemi.com

Overview

LV0111CF is a Photo IC for micro-sized illumination sensor which has the characteristics of spectral response similar to that of human eyes. It is suitable for the applications like mobile phone (for Digital-TV, One-segment), LCD-TV, laptop computer, PDA, DSC and Camcorder. It is goods for a free halogen.

Functions

- Logarithm current output
- Excellent luminous efficiency function
- Built-in sleep function
- Low current consumption

Specifications

Absolute Maximum Ratings at Ta = 25°C

Parameter	Symbol	Conditions	Ratings	Unit
Maximum supply voltage	V _{CC} max		6	V
Operating temperature	Topr		-30 to +85	°C
Storage temperature	Tstg		-40 to +100	°C

Stresses exceeding Maximum Ratings may damage the device. Maximum Ratings are stress ratings only. Functional operation above the Recommended Operating Conditions is not implied. Extended exposure to stresses above the Recommended Operating Conditions may affect device reliability.

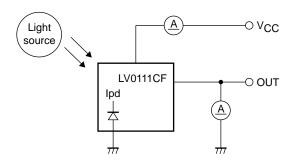
Recommended Operating Conditions and Operating Voltage Range at $Ta = 25^{\circ}C$

Parameter	Symbol Conditions	Condition -	Ratings			11-3
		min	typ	max	Unit	
Recommended supply voltage	V _{CC}		2.3	2.5	5.5	V
SW pin low voltage	VI	Sleep mode	0		0.4	V
SW pin high voltage	Vh	Normal mode	1.5		Vcc	V

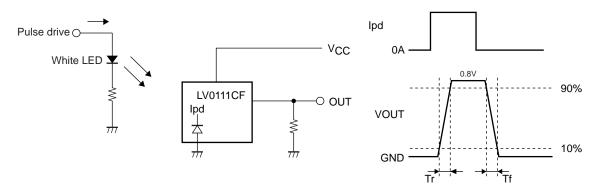
Electrical and optical characteristics at $Ta=25^{\circ}C,\ V_{\sc CC}=2.5V$

Parameter	Cumbal	Conditions	Ratings			I I = i4
	Symbol	Symbol Conditions	min	typ	max	Unit
Current dissipation *1, *3	ICC	Ev = 1000 lx, $R_L = 27k\Omega$	50	75	100	μΑ
Sleep current	Isl	Ev = 0 lx		0.01	0.1	μΑ
Output current (1) *1, *3	I _O 1	Ev = 100 lx	18	21	24	μΑ
Output current (2) *1, *3	I _O 2	Ev = 1000 lx	27	31	35	μΑ
Dark current	I _{leak}	Ev = 0 lx		0.35	0.5	μΑ
Temperature coefficient *2	Itc	Ev = 100 lx		0.1		%/°C
Rise time *4	Tr1	Ev = 1000 lx		40	100	μs
Fall time *4	Tf1	Ev = 1000 lx		2	5	ms
Peak sensitivity wave length *2	λр			550		nm

- *1. Measured with the standard light source A. White LED is used instead in the mass production line.
- *2. Design guaranteed item
- *3. Test circuit for measuring current dissipation and output current



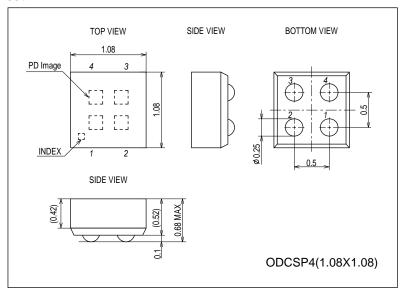
*4. Measuring method of rise time (Tr) and fall time (Tf)



Package Dimensions


unit: mm (typ)

3371

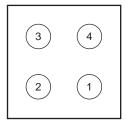


Pad Layout

<Top View>



<Bottom View>




Pin No.	Pin Name	Function
1	VCC	Power supply
2	EN	Enable
3	GND	Ground
4	OUT	Output


Ball pitch : 0.5mm, Ball size : 0.25mm\$\phi\$

Pad Layout (Photos)

<Top View>

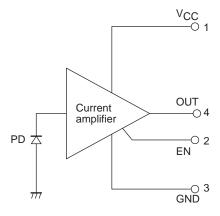


<Bottom View>

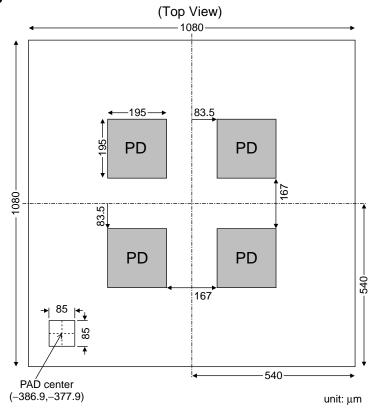


^{*} The position with PAD becomes pin 1.

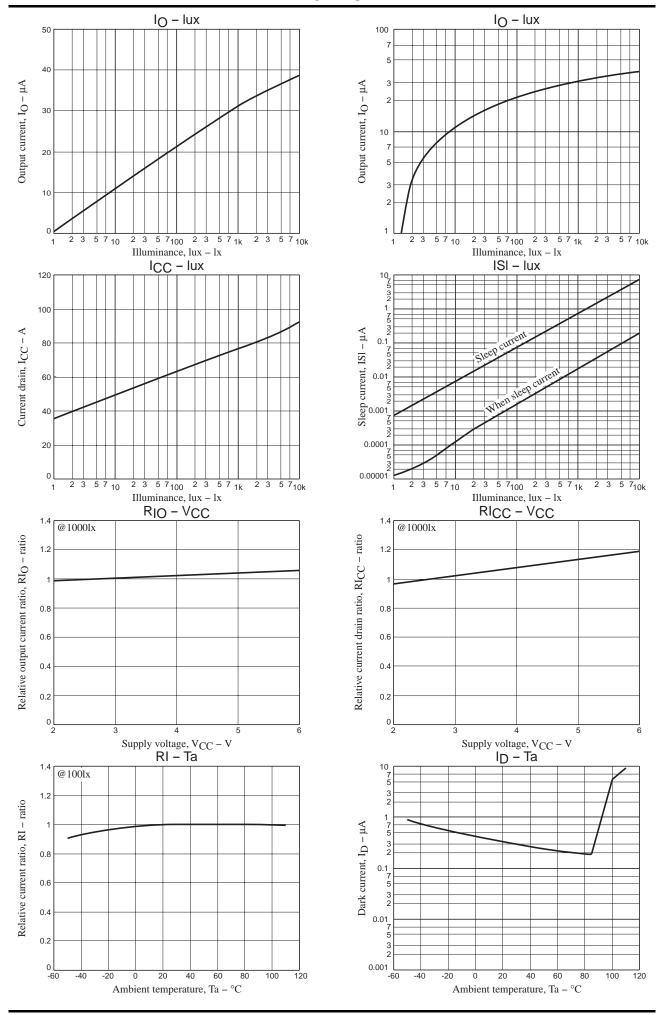
Internal Block Diagram



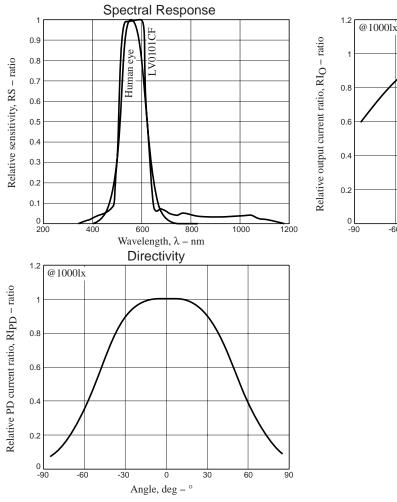
Chip Pattern Diagram

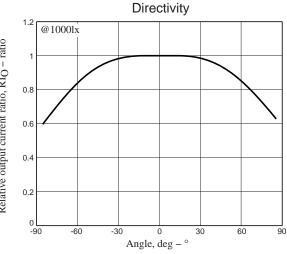


* The PAD becomes pin 1.



LV0101CF





ON Semiconductor and the ON logo are registered trademarks of Semiconductor Components Industries, LLC (SCILLC). SCILLC owns the rights to a number of patents, trademarks, copyrights, trade secrets, and other intellectual property. A listing of SCILLC's product/patent coverage may be accessed at www.onsemi.com/site/pdf/Patent-Marking.pdf. SCILLC reserves the right to make changes without further notice to any products herein. SCILLC makes no warranty, representation or guarantee regarding the suitability of its products for any particular purpose, nor does SCILLC assume any liability arising out of the application or use of any product or circuit, and specifically disclaims any and all liability, including without limitation special, consequential or incidental damages. "Typical" parameters which may be provided in SCILLC data sheets and/or specifications can and do vary in different applications and actual performance may vary over time. All operating parameters, including "Typicals" must be validated for each customer application by customer's technical experts. SCILLC does not convey any license under its patent rights nor the rights of others. SCILLC products are not designed, intended, or authorized for use as components in systems intended for surgical implant into the body, or other applications intended to support or sustain life, or for any other application in which the failure of the SCILLC product could create a situation where personal injury or death may occur. Should Buyer purchase or use SCILLC products for any such unintended or unauthorized application, Buyer shall indemnify and hold SCILLC and its officers, employees, subsidiaries, affiliates, and distributors harmless against all claims, costs, damages, and expenses, and reasonable attorney fees arising out of, directly or indirectly, any claim of personal injury or death associated with such unintended or unauthorized use, even if such claim alleges that SCILLC was negligent regarding the design or manufacture of the part. SCILLC is an Equa

Mouser Electronics

Authorized Distributor

Click to View Pricing, Inventory, Delivery & Lifecycle Information:

ON Semiconductor: