PRODUCT SPECIFICATION DATE:05/18/2004 SMD LED : NO. 61L01001 REV. cosmo KL191YGX

ELECTRONICS CORPORATION

Features

Package: 1.6x0.8x0.6mm(0603) standard package

Feature of the device: extremely wide viewing angle

; ideal for backlighting and coupling

in light guides

Wavelength: 570nm(Yellow Green)

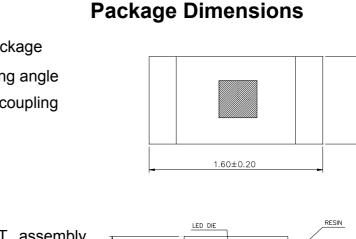
Viewing angle: Extremely Wide(120°)

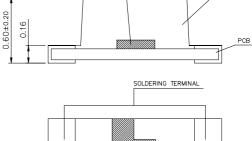
Grouping parameter: luminous intensity

Assembly methods: suitable for all SMT assembly methods

Soldering methods: IR reflow soldering

Taping: Package in 8mm tape on 7" diameter reel





CATHODE MARK

0.25

SHEET 1 OF 8

1

0.80±0.2

Applications

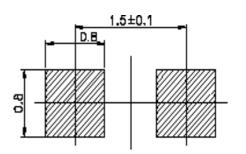
Automotive : Dashboards , stop lamps , turn signals **Backlighting** : LCDs , Key pads , advertising Status indicators : Comsumer, Key pads, advertising

Absolute Maximum Ratings (Ta=25°C) For reflow soldering

Parameter	Symbol	Spec	Unit	
Reverse Voltage	VR	5	V	
Forward Current	IF	30	mA	
Operating Temperature	Тор	-25~+80	°C	
Storage Temperature	Tstg	-30~+85	°C	
Power Dissipation	Pd	78	mW	
Peak Forward Current (Duty $\leq 1/10$, t ≤ 0.1 msec)	lFp	100	mA	

0.25

Polarity



Notes: Tolerances Unless Dimension ±0.1mm,Angle±0.5",Unit=mm

DATE:05/18/2004

cosmo
ELECTRONICS CORPORATION

KL191YGX

NO. 61L01001 SHEET 2 OF 8

OF 8 1

REV.

Electro-optical Characteristics at Ta=25 $^\circ\!\!\mathbb{C}$

SMD LED :

Code for Lighting	Electro-op Data (20)		20mA) vva			Wavelength (nm) typ				
	Lighting color	Material		Vf I		V	(Reverse Current
parts	COIOI		Тур.	Max	Min	Тур.	λd	λp	ſ	IR(uA)@VR=5V
									λ	
KL-191YGX	Yellow Green	GaP	2.2	2.6	6	15	570	568	30	100

The Reliability criteria of SMD LED

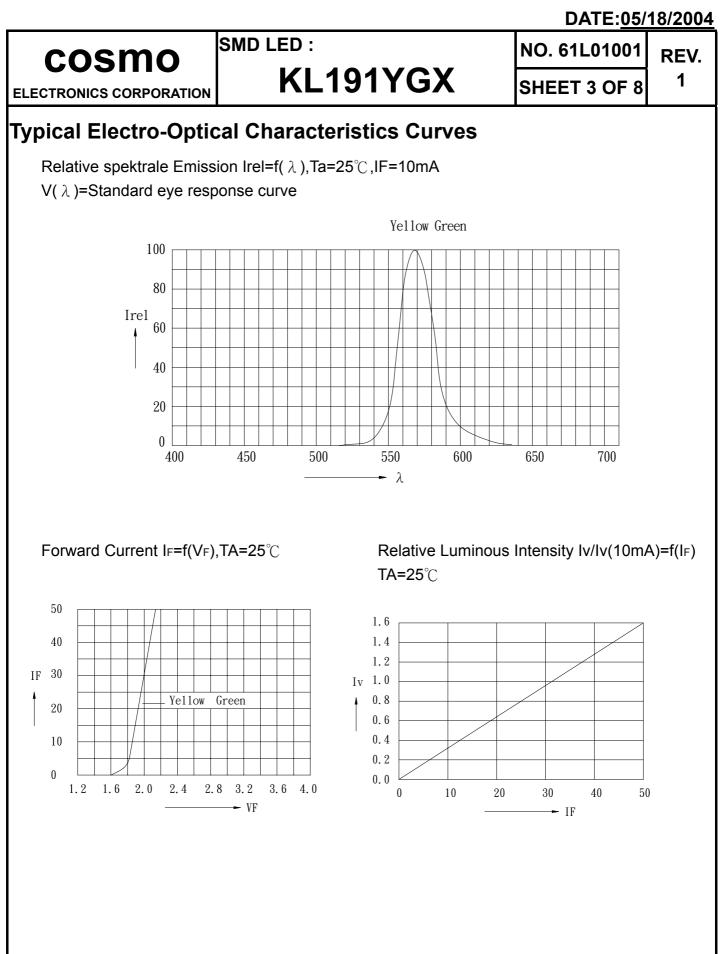
Item	Symbol	Test Condition	Limit		
			Min	Max	
Forward Voltage	VF	IF=10mA	—	U.S.L*1.2	
Reverse Current	IR	VR=5V	—	U.S.L*2.0	
Power	PO	IF=10mA	L.S.L*0.7	_	

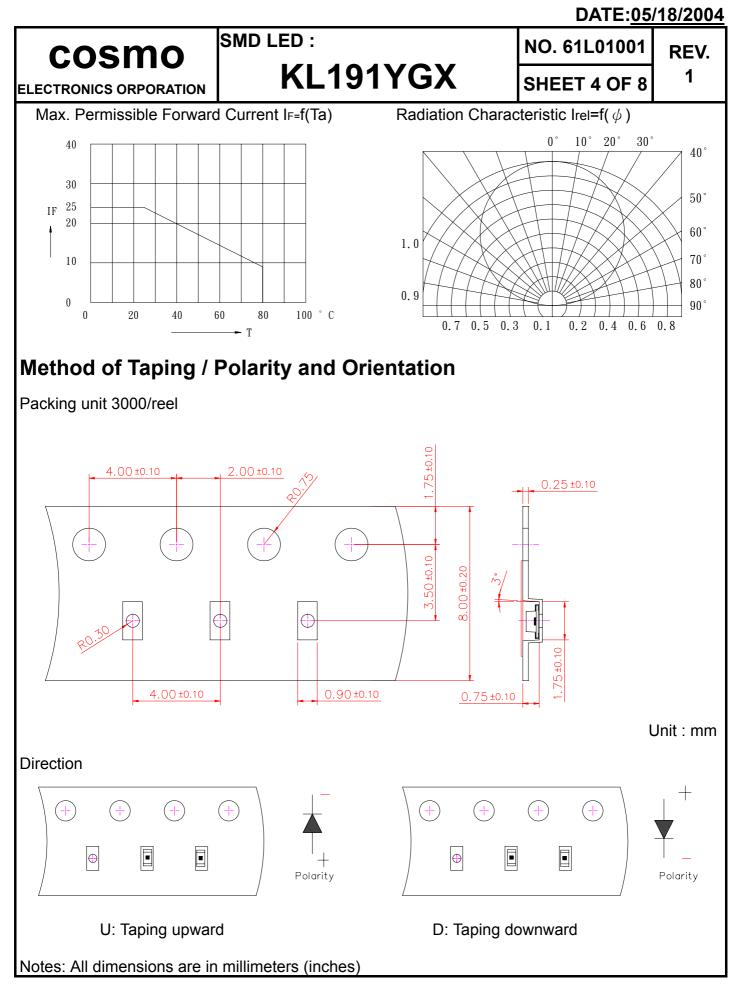
*U.S.L: Upper Standard Level

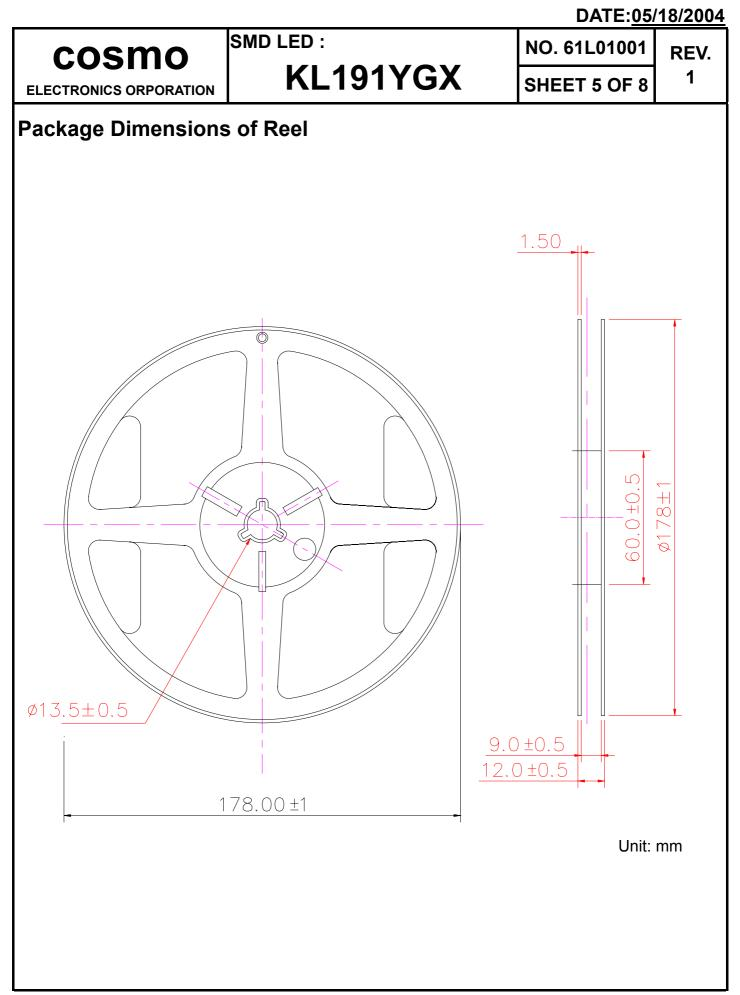
*L.S.L: Lower Standard Level

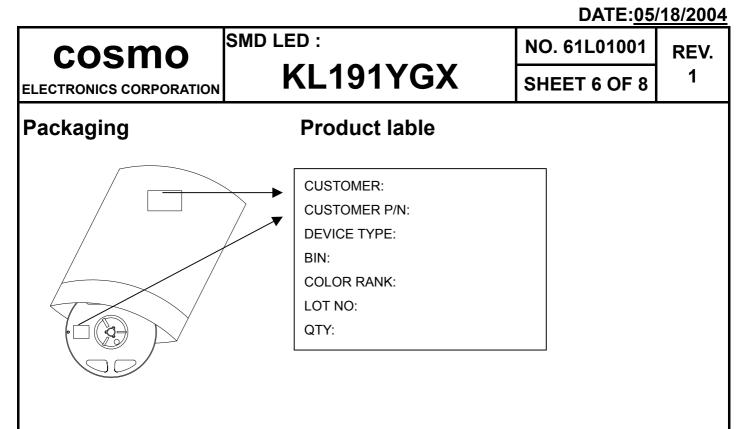
Results of Reliability Test

NO	Item	Test Condition	TestHours/ Cycles	Sample NO	Ac / Re
1	Temperature Cycle	H:+100°C 30min ∫ 5min L: -40°C 30min	100CYCES	11 PCS	0 / 1
2	High Temperature Storage	Temp : 100 ℃	500HRS	11 PCS	0 / 1
3	Low Temperature Storage	Temp : -40℃	500HRS	11 PCS	0 / 1
4	DC Operating Life	IF: 20mA	500HRS	11 PCS	0 / 1
5	High Temperature / High Humidity	60℃ / 90% RH	500HRS	11 PCS	0 / 1





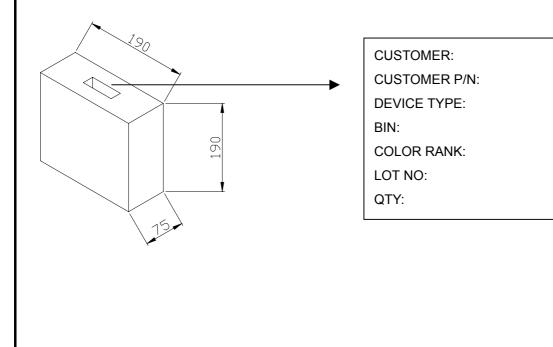




CAUTION: After open the aluminum laminate bag the lamps should be storage in the Follow condition Temperautre:5 to 30 °C,Humidity:70%,Storage time:72hrs max

Backing condition :If backing is necessary , we recommended the backing condition is 60 +/- 5 $^\circ\!{\rm C}$ 10hours

Packing



DATE:05/18/2004

cosmo

KL191YGX

NO. 61L01001 SHEET 7 OF 8

REV. 1

ELECTRONICS CORPORATION

Cautions for use

Over-current-proof

Customer must apply resistors for protection ,others slight voltage shit will cause big current change (Burn out will happen).

Storage time

The operation of temperature and RH are : $5^{\circ}C \sim 35^{\circ}C$, RH60%.

Once the package is opened , the products should be used within a week.

SMD LED :

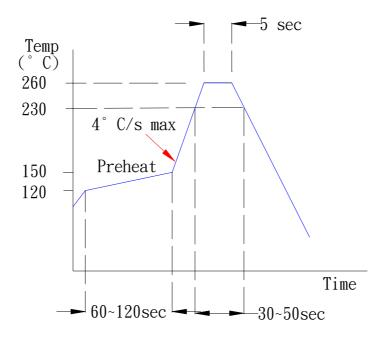
Otherwise, they should be kept in a damp proof box with descanting agent.

Considering the tape life , we suggest our customers to use our products within a year(from production date) If opened more than one week in an atmosphere $5^{\circ}C \sim 35^{\circ}C_{\circ}$, RH60%, they should be treated at $60^{\circ}C_{\circ} \pm 5^{\circ}C_{\circ}$ for 15 hrs.

COSMO-Innotek will not be held responsible for any damage to the user that may result from accidents or any other reasons during operation of the user's unit if use to exceed the absolute maximum ratings, or not keep the matters that demand special attention.

Others

Soldering Heat Reliability Available for Pb free soldering process Please refer to the following figure :



DATE:05/18/2004

REV.

1

NO. 61L01001

SHEET 8 OF 8

cosmo

ELECTRONICS CORPORATION

KL191YGX

SMD LED :

Soldering Iron

Basic spec is ≤ 5 sec when 260°C. If temperature is higher, time shorter (+10°C \rightarrow -1sec). Power dissipation of Iron should be smaller than 15W, and temperature should be controllable. Surface temperature of the device should be under 230°C.

Rework

Customer must finish rework within 5sec under 245° C. The head of Iron can not touch copper foil. Twin-head type is preferred.

