PME271E

• EMI suppressor, class X1, metallized paper

• 0.01 - 0.22 μF, 300 VAC, +110 °C

- The highest possible safety regarding active and passive flammability.
- Self-extinguishing UL 94V-0 encapsulation material.
- Excellent self-healing properties. Ensures long life even when subjected to frequent overvoltages.

TYPICAL APPLICATIONS

The capacitors are intended for use as interference suppressors in X1 (across-theline) applications.

- · Good resistance to ionisation due to impregnated dielectric.
- High dU/dt capability.
- · Small dimensions.
- Safety approvals for worldwide use.
- The capacitors meet the most stringent • IEC humidity class, 56 days.

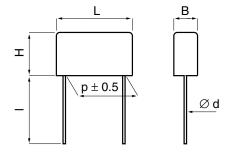
CONSTRUCTION

Multi-layer metallized paper. Encapsulated and impregnated in self-extinguishing material meeting the requirements of UL 94V-0.

TECHNICAL DATA							
Rated voltage VAC, 50/60Hz	300						
Capacitance range µF	0.01–0.22						
Temperature range °C	-40/+110						
Climatic category IEC	40/110/56/B						
Capacitance tolerance	\pm 10% for C > 0.1 $\mu\text{F},$ code K. \pm 20% for C \leq 0.1 $\mu\text{F},$ code M						
Approvals	ENEC, UL						
Dissipation factor tan δ	\leq 1.3 % at 1 kHz						
Insulation resistance	$C \le 0.33~\mu F \ge 12000~M\Omega$ $C > 0.33~\mu F \ge 4000~s$ Measured at 500 VDC after 60 s, +23°C						
In DC applications	Recommended voltage: $\leq 630 \text{ VDC}$						
Resonance frequency	Tabulated self-resonance frequencies $\rm f_{\rm 0}$ refer to 5 mm lead lengths.						
Test voltage between	The 100% screening factory test is carried out at 2150 VDC. The voltage level is selected to meet the requirements in applicable equipment standards. All electrical characteristics are checked after the test.						

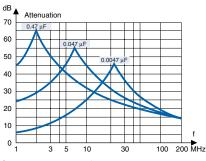
• The impregnated paper ensures excellent stability giving outstanding reliability properties, especially in applications having continuous operation.

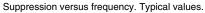
Complian



d = 0.6 for p = 10.20.8 for p = 15.2, 20.3, 22.5 1.0 for p = 25.4

- I = standard: 30 +5/-0 mm (code R30)
 - option 1: short leads, tolerance +0/-1 mm (standard 6 mm, code R06) Other lead lengths on request
 - option 2: 30 mm insulated solid leads, ordering code: replace R30 with R300PS in std P/N





ENVIRONMENTAL TEST DATA								
Vibration	IEC 60068-2-6, Test Fc	3 directions at 2 hour each, 10 – 500 Hz at 0.75 mm or 98 m/s²	No visible damage, No open or short circuit					
Bump	IEC 60068-2-29, Test Eb	4000 bumps at 390 m/s ²	No visible damage, No open or short circuit					
Solderability	IEC 60068-2-20, Test Ta	Solder globule method	Wetting time	for $d \le 0.8 < 1 \text{ s}$ for $d > 0.8 < 1.5 \text{ s}$				
Active flammability	EN/IEC 60384-14:2005							
Passive flammability	EN/IEC 60384-14:2005							
Humidity	IEC 60068-2-3, Test Ca	+40°C and 90 – 95% R.H.	56 days					

ARTICLE TABLE

Capaci- Max dimensions				Quant	Quantity per package reel				Max		
tance μF	in m B		L	р	R30 pcs	R06 pcs	taped pcs	Weight g	f _o MHz	dU/dt V/µs	Article code
0.010	5.2	10.5	18.5	15.2	500	1000	600	1.7	16	1200	PME271E510MR30
0.015	5.2	10.5	18.5	15.2	500	1000	600	1.7	13	1200	PME271E515MR30
0.022	7.3	13.0	19.0	15.2	400	800	400	3.0	9.8	1200	PME271E522MR30
0.033	7.3	13.0	19.0	15.2	400	800	400	3.0	7.0	1200	PME271E533MR30
0.047	8.5	14.3	18.5	15.2	300	500	350	3.8	6.4	1200	PME271E547MR30
0.068	7.6	14.0	24.0	20.3	250	1500	250	4.5	5.2	600	PME271E568MR30
0.10	11.3	16.5	24.0	20.3	150	1000	180	7.0	4.1	600	PME271E610MR30
0.068	8.0	17.0	27.0	22.5	200	1200	250	5.5	4.7	600	PME271ED5680MR30
0.10	8.0	17.0	27.0	22.5	200	1200	250	5.5	4.1	600	PME271ED6100MR30
0.15	10.0	19.0	27.0	22.5	150	1000	200	5.5	3.2	600	PME271ED6150KR30
0.22	12.0	22.0	27.0	22.5	100	800		5.5	2.5	600	PME271ED6220KR30
0.15	10.6	16.1	30.5	25.4	150	1000		8.6	3.3	400	PME271E615KR30
0.22	12.1	19.0	30.5	25.4	100	800		10.0	2.6	400	PME271E622KR30

	APPROVALS					
Certification Body	Specification					
ENEC	EN/IEC 60384-14:2005					
UL	UL 1283	(U _R = 250 VAC)				

MARKING

- RIFA
- RIFA article code
- Rated capacitance
- Rated voltage
- X1
- SH, for self-healing
- Climatic category according to IEC 60068-1, appendix A
- Passive flammability class
- Approval marks
- Manufacturing code (year, month)

ORDERING INFORMATION

The article code for the standard part is given in the article table. For other options, see page 11.

