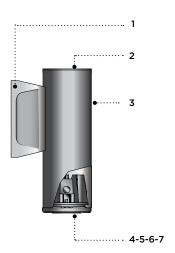


Wall up or down light

TYPE:	QUANTI	TY: P	ROJECT:					
CATALOG								
NUMBER:								
	FIXTURE	WATTAGE	VOLTAGE	FINISH	OPTION	OPTION	OPTION	OPTION



- 1- Cast aluminum driver housing, includes galvanized steel wall mount pressure plate.
- 2- Cast aluminum top cover.
- 3- Extruded aluminum cylindrical housing.
- 4- Sealed cast aluminum light assembly.
- 5- Sealed cast aluminum lens frame.
- 6- Clear tempered glass lens
- 7- Faceted specular aluminum reflector.

All stainless steel hardware



MATERIALS

Syrios LED is made of corrosion resistant 356 aluminum alloy with a copper (CU) content of less than 0.1%.

The main housing is made of seamless extruded aluminum, with an integrally sealed LED light module designed for optimal heat dissipation, and lighting performance.

Syrios LED SY300 series is standard with 26º optic. See options section for alternate selection.

ELECTRICAL

Standard 0-10V dimmable LED driver is 120/277V multi volt DRIVER

(50-60HZ) with operating temperatures of -30°C/-22°F to 60°C/140°F. Output over voltage. Output over current and output short circuit protection with auto-recovery.

Standard 4000K LED engine included. Optional 3000K, LED

3500K & 5000K. Removable modular LED platform.

LIFE

54,000hrs $L_{75}B_{50}$ (based on IESNA TM-21 Test Method and LM-80 data). 68,000hrs $L_{70}B_{50}$ (calculated projection from LM-80 data).

FINISH

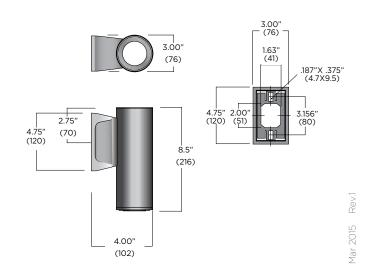
Five-stage preparation process including preheating of cast aluminum parts for air extraction, and an environmentally friendly alloy sealant. Polyester powder coating is applied through an electrostatic process and oven cured for long term finish.

MOUNTING

The mounting plate is designed to fit on a 2X4" (51x102) rectangular electrical box using 3.156" (80) C/C mounting holes. Optional trimming plate for octagonal jbox (option MT4).

CERTIFICATION

Tested to UL1598 and CSA 22.2 #250. ETL listed wet location. Rated IP66. CE Certification on request.

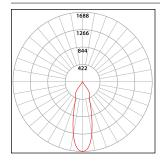


LUMINIS | Toll free: 866.586.4647 Fax: 514.683.8872 Email: info@luminis.com 260 Labrosse, Pointe-Claire (QC) Canada H9R 5L5

LUMINIS.COM

TYPICAL PHOTOMETRY SUMMARY

ADA Compliant



Descriptive Information

SY300-L1W11r0
Total Lms: 1078 Lumens
Total Input Watts: 12.2 W
Source: LED
Efficacy: 88.36 Lumens/Watt
BUG: B1-U0-G0
CCT/CRI: 4000K/80
Maximum Candela: 1688 @ 0 deg

Please visit our web site www.luminis.com for complete I.E.S. formatted download data.

LUMINAIRE SELECTION

		FINISH	
		STANDARD COLORS	
SUFFIX INPUT WATTS DELIVERED LUMENS CRI CCT *K L1W11r0 12W 1078 80 4000K	120V 277V	STANDARD COLORS WHT Snow white BKT Jet black BZT Bronze MST Matte silver GRT Titanium gray DGT Gun metal CHT Champagne (Refer to color chart) OPTIONAL COLORS CS Custom color RAL RAL# color SS3 #316 Stainless steel body	

OPTIONS

ELECTRICAL			LIGHT & OPTICS			
□ FS	Fuse	Alternate K3 K35 K5	CCT ⁹ K LED (LCF: Lumen conversion factor) 3000K CCT 90 CRI (LCF: 0.78) 3500K CCT 80 CRI (LCF: 0.983) 5000K CCT 80 CRI (LCF: 1.01)			
MOUNTING		□ RGBW	RGBW color changing with DMX512 ready			
□ SWK □ MT4	Adaptor box for surface 3/4" conduit feed Trimming plate for octagonal box	Alternate □ R40 □ LSL	reflector optics (26° Standard reflector) 40° flood optic Linear spread lens			
COLOR FILTER						
□ R3 □ G3 □ B3	Red color filter Green color filter Blue color filter					



Mar 2015 Rev