

SDURF1640CT(CTR)

#### Technical Data Data Sheet N0407, Rev. -

**Green Products** 

## SDURF1640CT(CTR) ULTRAFAST PLASTIC RECTIFIER

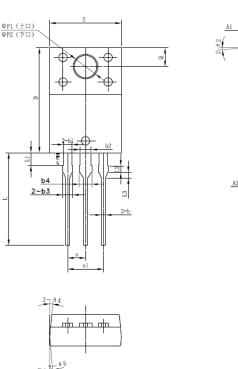
#### **Applications:**

- Antiparallel diode for high frequency switching devices
- Anti saturation diode
- Snubber diode
- Free wheeling diode in converters and motor control circuits
- Rectifiers in switch mode power supplies (SMPS)
- Inductive heating and melting
- Uninterruptible power supplies (UPS)
- Ultrasonic cleaners and welders

#### Features:

- Fully Molded Isolation
- Dual Diodes-Anode Common
- Ultra-Fast Recovery
- Low Forward Voltage Drop
- High Surge Capability
- 200 Volts thru 600 Volts Types Available
- This is a Pb Free Device
- All SMC parts are traceable to the wafer lot
- Additional testing can be offered upon request

#### **Mechanical Dimensions: In mm**



SYMBOL	MIN.	TYP.	MAX.
А	4.30	4.50	4.70
A1	1.10	1.30	1.50
A2	2.80	3.00	3.20
A3	2.50	2.70	2.90
b	0.50	0.60	0.75
b1	1.10	1.20	1.35
b2	1.50	1.60	1.75
b3	1.20	1.30	1.45
b4	1.60	1.70	1.85
С	0.55	0.60	0.75 15.20
D	14.80	15.00	15.20
E	9.96	10.16	10.36
е		2.55	
e1		5.10	
H1	6.50	6.70	6.90
L	12.70	13.20	13.70
L1	1.60	1.80	2.00
L2	0.80	1.00	1.20
L3	0.60	0.80	1.00
ΦΡ1(上口)	3.30	3.50	3.70
<b>ΦΡ2</b> (下口)	2.99	3.19	3.39
Q	2.50	2.70	2.90
Θ1		5°	
Θ2		4°	
Θ3		10°	
Θ4		5°	
Θ5		5°	

### ITO-220AB

SDURF1640CT

SDURF1640CTR

2. Anode

3.Cathode

1.Cathode




## SANGDEST MICROELECTRONICS


## SDURF1640CT(CTR)

#### **Green Products**

#### Technical Data Data Sheet N0407, Rev. -

### **Marking Diagram:**





SDURF1640CT

Cautions: Molding resin

SDURF1640C

Where XXXXX is YYWWL

SDUR	= Device Type
F	= Package Type
16	= Forward Current (16A)
40	= Reverse Voltage (400V)
CT/CTR	= Configuration
SSG	= SSG
YY	= Year
WW	= Week
L	= Lot Number
SSG YY	= SSG = Year = Week

# Ordering Information:

Epoxy resin UL:94V-0

Device	Package	Shipping
SDURF1640CT/CTR	ITO-220AB	EQnos (tubo
	(Pb-Free)	50pcs / tube

For information on tape and reel specifications, including part orientation and tape sizes, please refer to our Tape and Reel Packaging Specification.

## **Maximum Ratings:**

Characteristics	Symbol	Condition	Max.	Units
Peak Inverse Voltage	V <sub>RWM</sub>	-	400	V
Max. Average Forward	I <sub>F (AV)</sub>	50% duty cycle @Tc=100°C, rectangular wave form	16	А
Max. Peak One Cycle Non- Repetitive Surge Current (Per leg)	I <sub>FSM</sub>	8.3ms, Half Sine pulse	80	А



#### Technical Data Data Sheet N0407, Rev. -

### **Green Products**

## **Electrical Characteristics:**

Characteristics	Symbol	Condition	Max.	Units
Max. Forward Voltage	V <sub>F1</sub>	@8A, Pulse, T <sub>J</sub> = 25°C	1.3	V
Drop(Per leg)*	V <sub>F2</sub>	@8A, Pulse, T <sub>J</sub> = 125°C	1.2	V
	I <sub>R1</sub>	@V <sub>R</sub> = rated V <sub>R</sub>	10	μA
Max. Reverse Current*		T <sub>J</sub> = 25°C		
	I <sub>R2</sub>	@V <sub>R</sub> = rated V <sub>R</sub>	500	μA
		T <sub>J</sub> = 125°C		
Max. Reverse Recovery Time	t <sub>rr</sub>	$I_F$ =500mA, $I_R$ =1A,and $I_{rm}$ =250mA	45	ns

\* Pulse width < 300  $\mu$ s, duty cycle < 2%

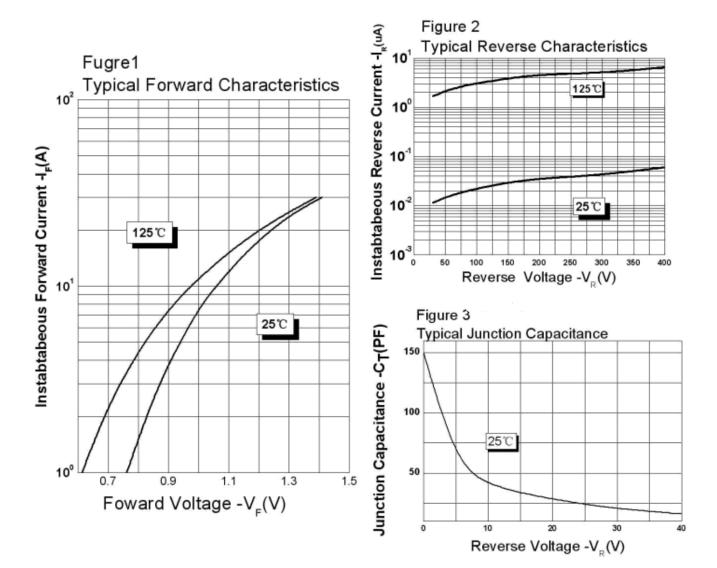
## **Thermal-Mechanical Specifications:**

Characteristics	Symbol	Condition	Specification	Units
Max. Junction Temperature	TJ	-	-55 to +150	°C
Max. Storage Temperature	T <sub>stg</sub>	-	-55 to +150	°C
Maximum Thermal Resistance Junction to Case	R <sub>θJC</sub>	DC operation	5.0	°C/W
Approximate Weight	wt	-	2	g
Case Style		ITO-220AB		



## SDURF1640CT(CTR)

Technical Data Data Sheet N0407, Rev. - **Green Products** 





### SANGDEST MICROELECTRONICS

## SDURF1640CT(CTR)

#### Technical Data Data Sheet N0407, Rev. -

#### Green Products

#### DISCLAIMER:

1- The information given herein, including the specifications and dimensions, is subject to change without prior notice to improve product characteristics. Before ordering, purchasers are advised to contact the SMC - Sangdest Microelectronics (Nanjing) Co., Ltd sales department for the latest version of the datasheet(s).

2- In cases where extremely high reliability is required (such as use in nuclear power control, aerospace and aviation, traffic equipment, medical equipment, and safety equipment), safety should be ensured by using semiconductor devices that feature assured safety or by means of users' fail-safe precautions or other arrangement.

3- In no event shall SMC - Sangdest Microelectronics (Nanjing) Co., Ltd be liable for any damages that may result from an accident or any other cause during operation of the user's units according to the datasheet(s). SMC - Sangdest Microelectronics (Nanjing) Co., Ltd assumes no responsibility for any intellectual property claims or any other problems that may result from applications of information, products or circuits described in the datasheets.

. 4- In no event shall SMC - Sangdest Microelectronics (Nanjing) Co., Ltd be liable for any failure in a semiconductor device or any secondary damage resulting from use at a value exceeding the absolute maximum rating.

5- No license is granted by the datasheet(s) under any patents or other rights of any third party or SMC - Sangdest Microelectronics (Nanjing) Co., Ltd.

6- The datasheet(s) may not be reproduced or duplicated, in any form, in whole or part, without the expressed written permission of SMC - Sangdest Microelectronics (Nanjing) Co., Ltd.

7- The products (technologies) described in the datasheet(s) are not to be provided to any party whose purpose in their application will hinder maintenance of international peace and safety nor are they to be applied to that purpose by their direct purchasers or any third party. When exporting these products (technologies), the necessary procedures are to be taken in accordance with related laws and regulations.