

SDB2080PI

Schottky Barrier Rectifier

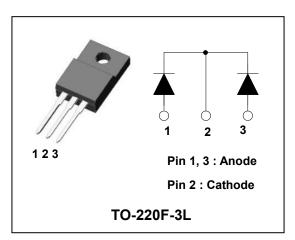
DUAL COMMON CATHODE SCHOTTKY RECTIFIER

Features

- Low forward voltage drop and leakage current
- Low power loss and High efficiency
- High surge capacity
- · Dual common cathode rectifier
- Full lead (Pb)-free and RoHS compliant device

Applications

- Power supply Output rectification
- Converter
- Free-wheeling diode
- Reverse battery protection
- Power inverters



Product Characteristics

I _{F(AV)}	2 X 10A		
V_{RRM}	80V		
V _{FM} at 125℃	0.65V (Typ.)		
I _{FSM}	150A		

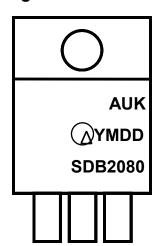
Description

The SDB2080PI has two schottky barriers arranged in a common cathode configuration. Typical applications are in switching power supplies, converters, free-wheeling diodes, and reverse battery protection.

Ordering Information

Device Marking Code		Package	Packaging	
SDB2080PI SDB2080		TO-220F-3L	Tube	

Marking Information



AUK = Manufacture Logo

 Δ = Control Code of Manufacture

YMDD = Date Code Marking

-. Y = Year Code

-. M = Monthly Code

-. D = Daily Code

SDB2080 = Specific Device Code

KSD-D0O030-001

Absolute Maximum Ratings (Limiting Values, Per diode)

Characteristic		Symbol	Value	Unit	
Maximum repetitive reverse voltage Maximum working peak reverse voltage Maximum DC blocking voltage		V _{RRM} V _{RWM} V _R	80	V	
Maximum average forward rectified current	per diode		10	А	
Maximum average forward rectified current	total device	I _{F(AV)}	20		
Peak forward surge current 8.3ms single half sine-wave superimposed on rated load per diode		I _{FSM}	150	Α	
Storage temperature range		T _{stg}	-45℃ to +150℃	${\mathbb C}$	
Maximum operating junction temperature		T _j	150	${\mathbb C}$	

Thermal Characteristics

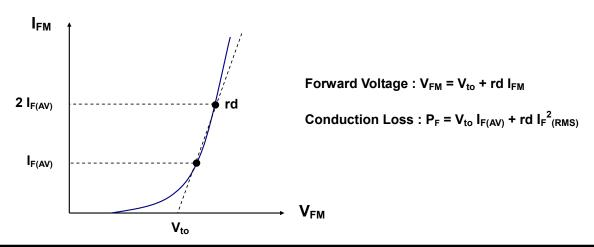
Characteristic		Symbol	Value	Unit
Maximum thermal registeres investigates to age	per diode	D	4.0	°C/W
Maximum thermal resistance junction to case	total device	$R_{th(j-c)}$	3.6	

Electrical Characteristics (Per Diode)

Characteristic	Symbol	Test Condition		Min.	Тур.	Max.	Unit
Peak forward voltage drop	V _{FM} ⁽¹⁾	I _{FM} = 10A	T _j =25℃	-	0.70	0.80	V
reak lorward voltage drop			T _j =125℃	-	0.65	0.72	٧
Reverse leakage current	I _{RM} ⁽¹⁾	$V_R = V_{RRM}$	T _j =25℃	-	-	0.6	mA
			T _j =125℃	-	-	100	mA
Junction capacitance	C _j	$V_R = 1V_{DC}$, $f=1MHz$		-	550	-	pF

Note : (1) Pulse test : $t_P\!\leq\!380~\mu\!\text{s},\,Duty~cycle}\!\leq\!2\%$

To evaluate the conduction losses use the following equation: $P_F = 0.36 \times I_{F(AV)} + 0.0335 I_{F(RMS)}^2$



KSD-D00030-001 2

Rating and Characteristic Curves

Fig. 1) Typical Forward Characteristics (Per diode)

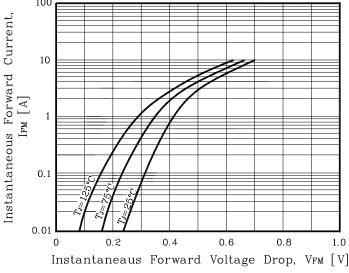
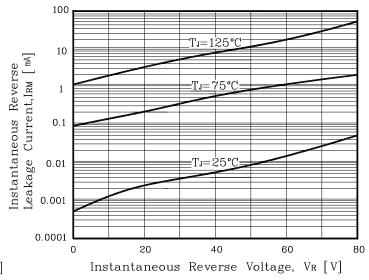


Fig. 2) Typical Reverse Characteristics (Per diode)



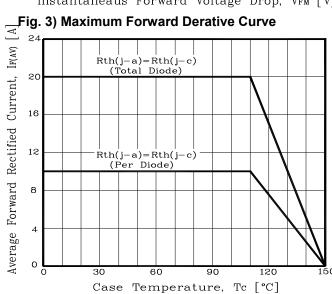


Fig. 4) Forward Power Dissipation (Per diode)

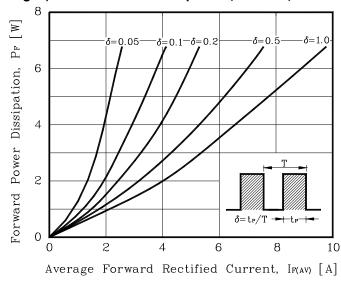


Fig. 5) Maximum Non-Repetitive Peak Forward Surge Current (Per diode)

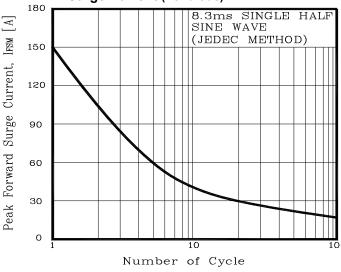
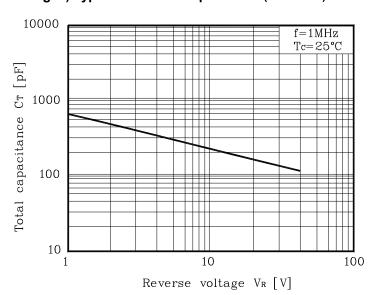


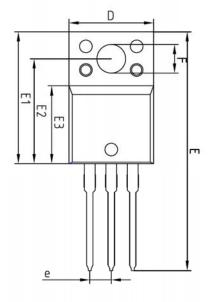
Fig. 6) Typical Junction Capacitance (Per diode)

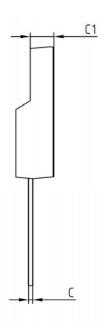


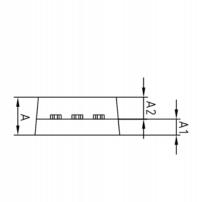
3 KSD-D00030-001

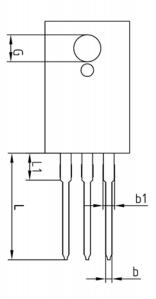
SDB2080PI

Package Outline Dimension









		NOTE		
SYMBOL	MINIMUM	NOMINAL	MAXIMUM	NOIE
Α	-	-	4.60	
A1	2.45	2.50	2.55	
A2	1.95	2.00	2.05	
b	0.65	0.75	0.85	
ь1	1.07	1.27	1.47	
С	0.40	0.50	0.60	
C1	2.70	2.80	2.90	
D	9.90	10.00	10.10	
Ε	28.00	_	28.60	
E1	15.50	15.60	15.70	
E2	12.30	12.40	12.50	
E3	9.15	9.20	9.25	
F	3.30	3.40	3.50	
G	3.10	3.20	3.30	
е				
L	12.40			
L1				
L1				

SDB2080PI

The AUK Corp. products are intended for the use as components in general electronic equipment (Office and communication equipment, measuring equipment, home appliance, etc.).

Please make sure that you consult with us before you use these AUK Corp. products in equipments which require high quality and / or reliability, and in equipments which could have major impact to the welfare of human life(atomic energy control, airplane, spaceship, transportation, combustion control, all types of safety device, etc.). AUK Corp. cannot accept liability to any damage which may occur in case these AUK Corp. products were used in the mentioned equipments without prior consultation with AUK Corp..

Specifications mentioned in this publication are subject to change without notice.

KSD-D0O030-001 5