



Dual Common Cathode Schottky Rectifier

FEATURES

- Low power loss, high efficiency
- Guardring for overvoltage protection
- High surge current capability
- Compliant to RoHS Directive 2011/65/EU and in accordance to WEEE 2002/96/EC
- Halogen-free according to IEC 61249-2-21 definition





TO-220AB

PIN 1 O



MECHANICAL DATA

Case: TO-220AB

Molding compound, UL flammability classification rating 94V-0 Base P/N with suffix "G" on packing code - halogen-free Base P/N with prefix "H" on packing code - AEC-Q101 qualified **Terminal:** Matte tin plated leads, solderable per JESD22-B102

Meet JESD 201 class 1A whisker test,

with prefix "H" on packing code meet JESD 201 class 2 whisker test

Polarity: As marked

Mounting torque: 5 in-lbs maximum **Weight:** 1.88 g (approximately)

MAXIMUM RATINGS AND ELECTRICAL CHARACTERISTICS (T _A =25°ℂ unless otherwise noted)										
		MBR	MBR	MBR	MBR	MBR	MBR	MBR	MBR	
PARAMETER	SYMBOL	1035	1045	1050	1060	1090	10100	10150	10200	UNIT
		СТ	СТ	СТ	СТ	СТ	СТ	СТ	СТ	
Maximum repetitive peak reverse voltage	V_{RRM}	35	45	50	60	90	100	150	200	V
Maximum RMS voltage	V_{RMS}	24	31	35	42	63	70	105	140	V
Maximum DC blocking voltage	V_{DC}	35	45	50	60	90	100	150	200	V
Maximum average forward rectified current	I _{F(AV)}	10				Α				
Peak repetitive forward current Rated VR, Square Wave, 20KHz)	I _{FRM}	10					А			
Peak forward surge current, 8.3 ms single half sine-wave superimposed on rated load	I _{FSM}	120					Α			
Peak repetitive reverse surge current (Note 1)	I _{RRM}	,	1 0.5				Α			
Maximum instantaneous forward voltage (Note 2) $_{F}$ = 5 A, T_{J} =25 $^{\circ}$ C		0.	70	0.	80	0.	85	0.8	88	
_F = 5 A, T _J =125℃	V_{F}	0.	57	0.	65	0.	75	0.	78	V
_F = 10 A, T _J =25°ℂ		0.	80	0.	90	0.	95	0.9	98	
_F = 10 A, T _J =125℃		0.	67	0.	75	0.	85	0.	88	
Maximum reverse current @ rated VR T _J =25 °C	_	0.1							A	
T _J =125 ℃	I _R	1	5	1	0		2	į	5	mA
/oltage rate of change (Rated V _R)	dV/dt	10000				V/µs				
Typical thermal resistance	$R_{ heta JC}$	1.5				°C/W				
Operating junction temperature range	T_J	- 55 to +150			οС					
Storage temperature range	T _{STG}	- 55 to +150			οС					
	1									

Note 1: $tp = 2.0 \mu s$, 1.0KHz

Note 2: Pulse test with PW=300µs, 1% duty cycle



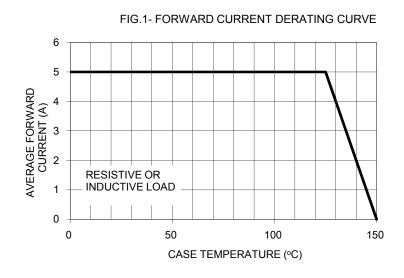
ORDERING INFORMATION							
PART NO.	AEC-Q101 QUALIFIED	PACKING CODE	GREEN COMPOUND CODE	PACKAGE	PACKING		
MBR10xxCT (Note 1)	Prefix "H"	C0	Suffix "G"	TO-220AB	50 / Tube		

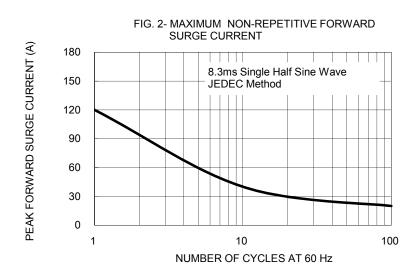
Note 1: "xx" defines voltage from 35V (MBR1035CT) to 200V (MBR10200CT)

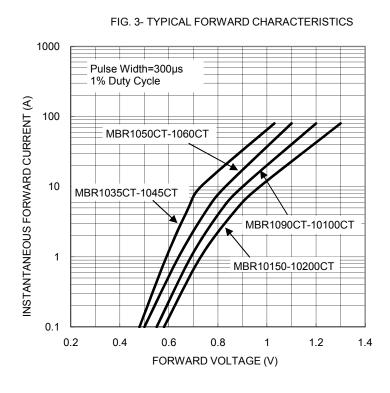
EXAMPLE							
PREFERRED P/N	PART NO.	AEC-Q101 QUALIFIED	PACKING CODE	GREEN COMPOUND CODE	DESCRIPTION		
MBR1060CT C0	MBR1060CT	2071211 122	C0	0022			
MBR1060CT C0G	MBR1060CT		C0	G	Green compound		
MBR1060CTHC0	MBR1060CT	Н	C0		AEC-Q101 qualified		

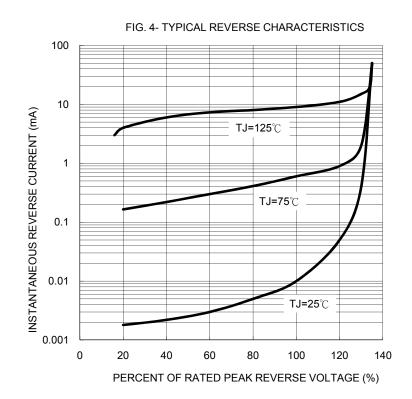
RATINGS AND CHARACTERISTICS CURVES

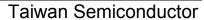
(TA=25°C unless otherwise noted)



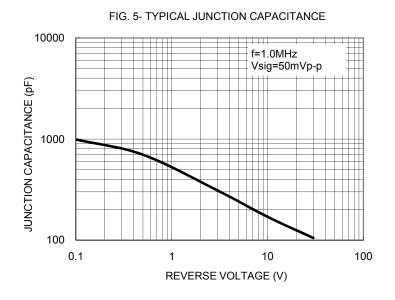


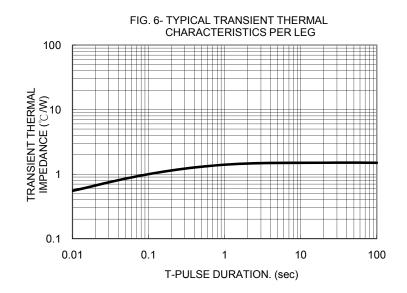




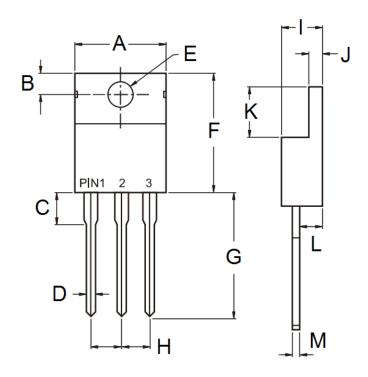








PACKAGE OUTLINE DIMENSIONS



DIM.	Unit	(mm)	Unit (inch)		
DIIVI.	Min	Max	Min	Max	
Α	-	10.50	1	0.413	
В	2.62	3.44	0.103	0.135	
С	2.80	4.20	0.110	0.165	
D	0.68	0.94	0.027	0.037	
Е	3.54	4.00	0.139	0.157	
F	14.60	16.00	0.575	0.630	
G	13.19	14.79	0.519	0.582	
Н	2.41	2.67	0.095	0.105	
I	4.42	4.76	0.174	0.187	
J	1.14	1.40	0.045	0.055	
K	5.84	6.86	0.230	0.270	
L	2.20	2.80	0.087	0.110	
М	0.35	0.64	0.014	0.025	

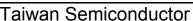
MARKING DIAGRAM



P/N = Marking Code G = Green Compound YWW = Date Code

F = Factory Code

Document Number: DS_D1308060





Notice

Specifications of the products displayed herein are subject to change without notice. TSC or anyone on its behalf, assumes no responsibility or liability for any errors inaccuracies.

Information contained herein is intended to provide a product description only. No license, express or implied,to any intellectual property rights is granted by this document. Except as provided in TSC's terms and conditions of sale for such products, TSC assumes no liability whatsoever, and disclaims any express or implied warranty, relating to sale and/or use of TSC products including liability or warranties relating to fitness for a particular purpose, merchantability, or infringement of any patent, copyright, or other intellectual property right.

The products shown herein are not designed for use in medical, life-saving, or life-sustaining applications. Customers using or seling these products for use in such applications do so at their own risk and agree to fully indemnify TSC for any damages resulting from such improper use or sale.

Document Number: DS_D1308060 Version: K13