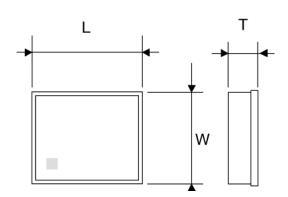
#### **Spec Sheet**

## **SAW Filter**

# F5KA847M0D4ML



#### Features

- Item Summary LTE , Tx, 504
- Lifecycle Stage
  Mass Production
- Standard packaging quantity (minimum)
  Taping Embossed 3000, 15000pcs

#### ■ Products characteristics table

Temperature Range	-30 to +85℃
Band(3GPP)	B20
Use	LTE
Transmitting / Receiving	Tx Filter
Insertion Loss	1.7dB
Attenuation	52dB
RoHS Compliance	Yes
Halogen Free	Yes
Soldering Method	Reflow

#### External Dimensions

L	1.4mm +0.1:-0.1
W	1mm +0.1:-0.1
Т	0.5mm max

The data is reference only. Electrical characteristics vary depending on environment or measurement condition. TAIYO YUDEN reserves the right to make change to the Date at any time without notice. Before making final selection, please check product specification.





Customer Name	Standard Specification	TAIYO YUDEN Mobile Technology Co.,Ltd		
System	Band 20 Tx	Date	Dec. 22, 2011	
Part Number	F5KA847M0D4ML	Version 2.1b	Final	

### **Table 1 Electrical Specification**

	Passband: 832 ~ 862 MHz						
Item		Condition	Condition Specification		on	Unit	Damanda
	lem	(MHz)	Min.	Тур.	Max.	Onit	Remarks
Insertion I	Loss	832~862	-	1.7	2.3	dB	(*1)
Ripple		832~862	-	0.7	1.3	dB	
Absolute A	Attenuation	0~791	40	61	-	dB	
		791~821	40	52	-	dB	
		925~960	38	48	-	dB	
		1570~1580	35	57	-	dB	
		1664~1724	30	57	-	dB	
		1805~1880	30	55	-	dB	
		2110~2170	25	55	-	dB	
		2400~2690	25	45	-	dB	
		3328~3448	20	57	-	dB	
		4160~4310	20	41	-	dB	
		5000~6000	10	19	-	dB	
VSWR	Input		-	2.0	2.3	-	
	Output	832~862	-	2.0	2.3	-	
Input Imp	Input Impedance Single-ended 50		ohm				
Output Im	Output Impedance Single-ended 50			ohm			
Operating Temperature		-30 to +85 °C					

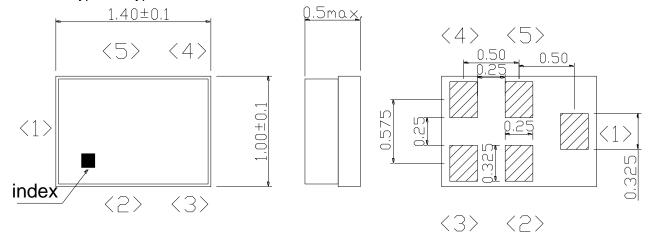
<sup>(\*1)</sup> Specification of insertion loss includes loss that comes from the test board.(0.05dB)



Customer Name	Standard Specification	TAIYO YUDEN Mobil	e Technology Co.,Ltd.
System	Band 20 Tx	Date	Dec. 22, 2011
Part Number	F5KA847M0D4ML	Version 2.1b	Final

#### **Dimensions**

Device size: 1.4typ. x 1.0typ. x 0.5max.

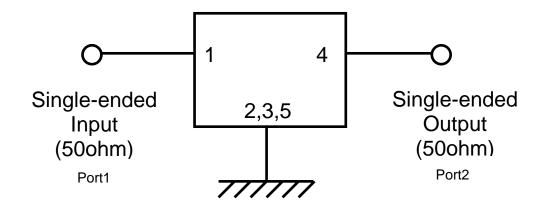


Unit: mm

## **Pin Configuration**

Pin No.	Symbol	Function
1	IN	Single-ended pin
2	GND	Ground
3	GND	Ground
4	OUT	Single-ended pin
5	GND	Ground

### **Evaluation Condition**



Customer Name	Standard Specification	TAIYO YUDEN Mobile Technology Co., Lt	
System	Band 20 Tx	Date	Dec. 22, 2011
Part Number	F5KA847M0D4ML	Version 2.1b	Final

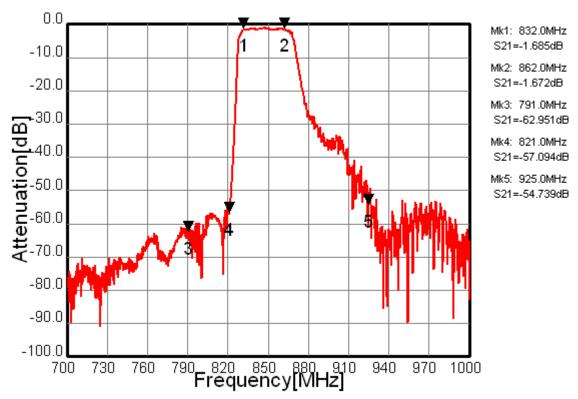


Fig.1 Pass-band Characteristic

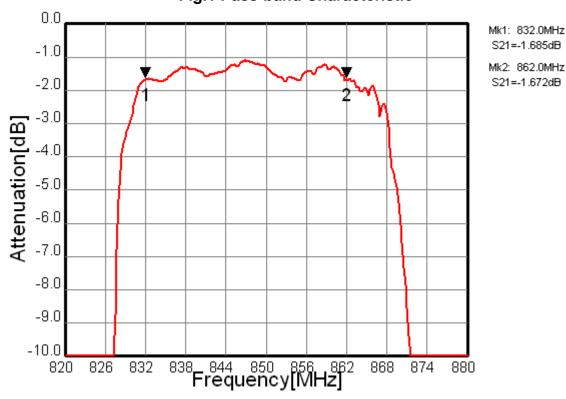


Fig.2 In-band Characteristic



Customer Name	Standard Specification	TAIYO YUDEN Mobile Technology Co., L		
System	Band 20 Tx	Date	Dec. 22, 2011	
Part Number	F5KA847M0D4ML	Version 2.1b	Final	

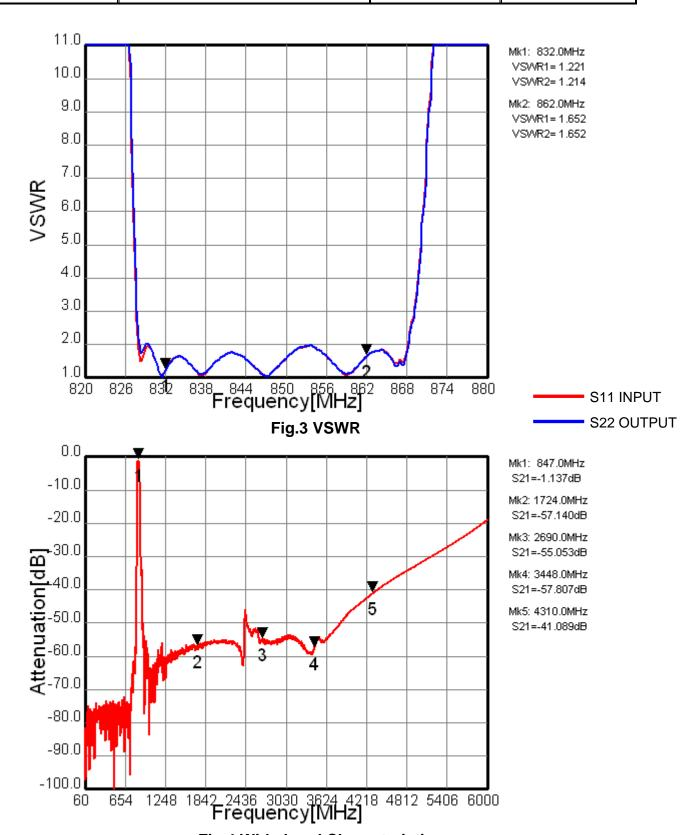


Fig.4 Wide-band Characteristic

Customer Name	Standard Specification	TAIYO YUDEN Mobil	e Technology Co.,Ltd.
System	Band 20 Tx	Date	Dec. 22, 2011
Part Number	F5KA847M0D4ML	Version 2.1b	Final

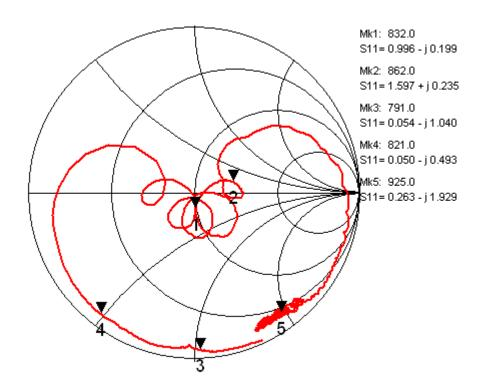


Fig.5 Impedance (S11 INPUT)

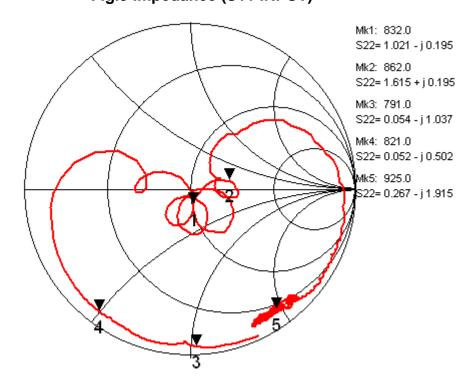


Fig.6 Impedance (S22 OUTPUT)



Customer Name	Standard Specification	TAIYO YUDEN Mobile Technology Co.,Ltd.		
System	Band 20 Tx	Date	Dec. 22, 2011	
Part Number	F5KA847M0D4ML	Version 2.1b	Final	

## **Ordering Code**

Ordering Code	Packing	Reel size	Status
F5KA847M0D4ML-Z	Tape & Reel	3,000pcs.	MP
F5KA847M0D4ML-ZA	Tape & Reel	less than 3,000 pcs.	MP
F5KA847M0D4ML-Y	Tape & Reel	15,000pcs	MP
F5KA847M0D4ML-Q	Bulk	few pcs.	MP

<sup>\*</sup>Minimum order quantity (MOQ) is assigned for each inquiry, Please contact to Sales Representatives..

### **Notice**

All of the contents specified herein are subject to change without notice due to technical improvements, etc.

Please contact TAIYO YUDEN Co., Ltd. for further details of product specifications.

Please conduct validation and verification of products in actual condition of mounting and operating environment before commercial shipment of the equipment.



<sup>\*</sup>MP : Mass Production