

Green Products

MBRD10200CT SCHOTTKY RECTIFIER

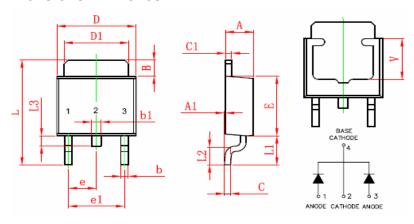
Applications:

- Switching power supply
- Converters
- Free-Wheeling diodes
- Reverse battery protection

Features:

- 150 °C T_J operation
- Center tap configuration
- Low forward voltage drop
- High purity, high temperature epoxy encapsulation for enhanced mechanical strength and moisture resistance
- High frequency operation
- · Guard ring for enhanced ruggedness and long term reliability
- This is a Pb Free Device
- All SMC parts are traceable to the wafer lot
- · Additional testing can be offered upon request

Mechanical Dimensions: In Inches / mm



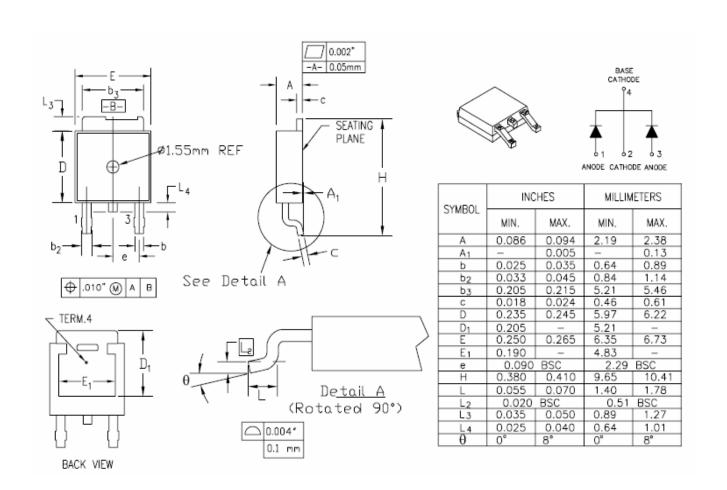
Symbol	Dimensions In Millimeters		Dimensions In Inches	
	Min.	Max.	Min.	Max.
A	2.200	2.400	0.087	0.094
A1	0.000	0.127	0.000	0.005
В	1.350	1.650	0.053	0.065
b	0.500	0.700	0.020	0.028
b1	0.700	0.900	0.028	0.035
С	0.430	0.580	0.017	0.023
c1	0.430	0.580	0.017	0.023
D	6.350	6.650	0.250	0.262
D1	5.200	5.400	0.205	0.213
E	5.400	5.700	0.213	0.224
е	2.300 TYP.		0.091	TYP.
e1	4.500	4.700	0.177	0.185
L	9.500	9.900	0.374	0.390
L1	2.550	2.900	0.100	0.114
L2	1.400	1.780	0.055	0.070
L3	0.600	0.900	0.024	0.035
V	3.800 REF.		0.150	REF.

OPTION 1

[•] Weiqi Street, Airport Development Zone, Jiangning District, Nanjing, China 211113 🗏 (86) 25-87123907 •

[•] FAX (86) 25-87123900 • World Wide Web Site - http://www.sangdest.com.cn • E-Mail Address - sales@ sangdest.com.cn •

Green Products

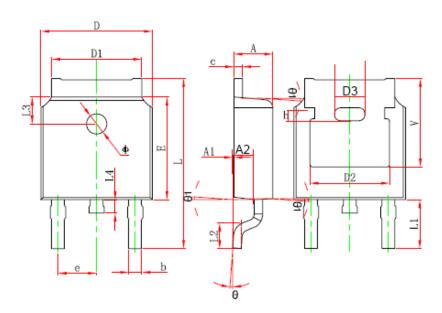


OPTION 2

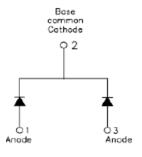
[•] Weiqi Street, Airport Development Zone, Jiangning District, Nanjing, China 211113 🗏 (86) 25-87123907 •

[•] FAX (86) 25-87123900 • World Wide Web Site - http://www.sangdest.com.cn • E-Mail Address - sales@ sangdest.com.cn •

Green Products



Symbol	Dimensions In Millimeters		Dimensions In Inches		
Symbol	Min.	Max.	Min.	Max.	
A	2.200	2.380	0.087	0.094	
A1	0.000	0.100	0.000	0.004	
b	0.710	0.810	0.028	0.032	
С	0.460	0.560	0.018	0.022	
D	6.500	6.700	0.256	0.264	
D1	5.130	5.460	0.202	0.215	
D2	4.830 REF.		0.190	REF.	
E	6.000	6.200	0.236	0.244	
е	2.186	2.386	0.086	0.094	
L	9.800	10.400	0.386	0.409	
L1	2.900	REF.	0.114 REF.		
L2	1.400	1.700	0.055	0.067	
L3	1.600 REF.		0.063	REF.	
L4	0.600	1.000	0.024	0.039	
Φ	1.100	1.300	0.043	0.051	
θ	0°	8°	0°	8°	
A2	0.910	1.110	0.036	0.044	
V	5.350 REF. 0.211 REF.		REF.		
D3	1.778	1.778REF. 0.070REF.		REF.	
h	0.762	0.762REF. 0.030REF.		REF.	
0 1	7°		7	•	



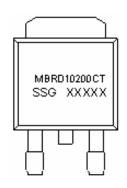
OPTION 3(CJ)

DPAK



Green Products

Marking Diagram:



Where XXXXX is YYWWL

MBR = Device Type D = Package type

10 = Forward Current (10A) 200 = Reverse Voltage (200V)

CT = Configuration

SSG = SSG YY = Year WW = Week L = Lot Number

Cautions: Molding resin

Epoxy resin UL:94V-0

Ordering Information:

Device	Package	Shipping
MBRD10200CT	DPAK (Pb-Free)	2500pcs / reel

For information on tape and reel specifications, including part orientation and tape sizes, please refer to our Tape and Reel Packaging Specification.

Maximum Ratings:

Characteristics	Symbol	Condition	Max.	Units
Peak Inverse Voltage	V_{RWM}	-	200	V
Max. Average Forward	I _{F(AV)}	50% duty cycle @T _C =105°C, rectangular wave form	5(Per leg) 10(Per device)	А
Max. Peak One Cycle Non- Repetitive Surge Current (per leg)	I _{FSM}	8.3 ms, half Sine pulse	128	А

[•] Weiqi Street, Airport Development Zone, Jiangning District, Nanjing, China 211113 🗏 (86) 25-87123907 •

[•] FAX (86) 25-87123900 • World Wide Web Site - http://www.sangdest.com.cn • E-Mail Address - sales@ sangdest.com.cn •



Green Products

Electrical Characteristics:

Characteristics	Symbol	Condition	Max.	Units
Max. Forward Voltage Drop	V_{F1}	@ 5 A, Pulse, T _J = 25 °C	0.9	V
(per leg)*	V_{F2}	@ 5 A, Pulse, T _J = 125 °C	0.74	V
Max. Reverse Current (per	I _{R1}	$@V_R = rated V_R$	1	mA
leg)*		T _J = 25 °C		
	I _{R2}	$@V_R = rated V_R$	25	mA
		T _J = 125 °C		
Max. Junction Capacitance	C _T	@V _R = 5V, T _C = 25 °C	150	pF
(per leg)		$f_{SIG} = 1MHz$		
Typical Series Inductance	Ls	Measured lead to lead 5 mm from	8.0	nΗ
(per leg)		package body		
Max. Voltage Rate of Change	dv/dt	-	10,000	V/µs

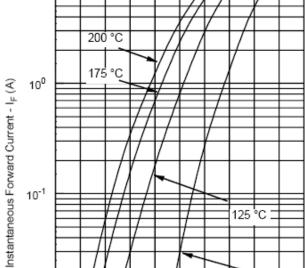
^{*} Pulse Width < 300µs, Duty Cycle <2%

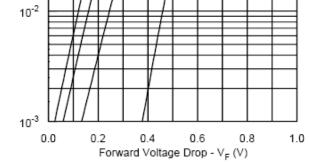
Thermal-Mechanical Specifications:

Characteristics	Symbol	Condition	Specification	Units
Junction Temperature Range	T_J	-	-55 to +150	°C
Storage Temperature Range	T_{stg}	-	-55 to +150	°C
Maximum Thermal Resistance Junction to Case (per leg)	R _{θJC}	DC operation	3.5	°C/W
Maximum Thermal Resistance Junction to Case (per package)	R _{θJC}	DC operation	2.0	°C/W
Maximum Thermal Resistance, Case to Heat Sink	R _{ecs}	Mounting surface, smooth and greased (only for TO-220)	1.0	°C/W
Approximate Weight	wt	-	0.39	g
Case Style		DPAK		

Green Products

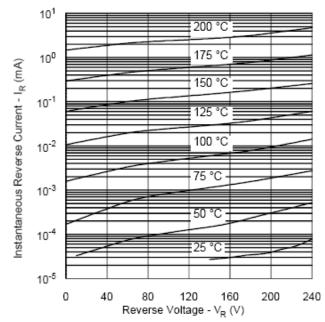
Typical Forward Characteristics



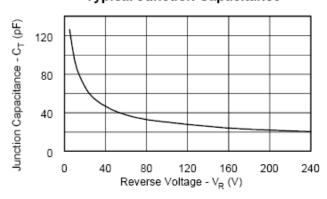


25 °C

Typical Reverse Characteristics



Typical Junction Capacitance



[•] Weiqi Street, Airport Development Zone, Jiangning District, Nanjing, China 211113 🗏 (86) 25-87123907 •

[•] FAX (86) 25-87123900 • World Wide Web Site - http://www.sangdest.com.cn • E-Mail Address - sales@ sangdest.com.cn •



MBRD10200CT

Technical Data Data Sheet N0120, Rev. - **Green Products**

DISCLAIMER:

- 1- The information given herein, including the specifications and dimensions, is subject to change without prior notice to improve product characteristics. Before ordering, purchasers are advised to contact the SMC Sangdest Microelectronics (Nanjing) Co., Ltd sales department for the latest version of the datasheet(s).
- 2- In cases where extremely high reliability is required (such as use in nuclear power control, aerospace and aviation, traffic equipment, medical equipment, and safety equipment), safety should be ensured by using semiconductor devices that feature assured safety or by means of users' fail-safe precautions or other arrangement.
- 3- In no event shall SMC Sangdest Microelectronics (Nanjing) Co., Ltd be liable for any damages that may result from an accident or any other cause during operation of the user's units according to the datasheet(s). SMC Sangdest Microelectronics (Nanjing) Co., Ltd assumes no responsibility for any intellectual property claims or any other problems that may result from applications of information, products or circuits described in the datasheets.
- 4- In no event shall SMC Sangdest Microelectronics (Nanjing) Co., Ltd be liable for any failure in a semiconductor device or any secondary damage resulting from use at a value exceeding the absolute maximum rating.
- 5- No license is granted by the datasheet(s) under any patents or other rights of any third party or SMC Sangdest Microelectronics (Nanjing) Co., Ltd.
- 6- The datasheet(s) may not be reproduced or duplicated, in any form, in whole or part, without the expressed written permission of SMC Sangdest Microelectronics (Nanjing) Co., Ltd.
- 7- The products (technologies) described in the datasheet(s) are not to be provided to any party whose purpose in their application will hinder maintenance of international peace and safety nor are they to be applied to that purpose by their direct purchasers or any third party. When exporting these products (technologies), the necessary procedures are to be taken in accordance with related laws and regulations..

[•] FAX (86) 25-87123900 • World Wide Web Site - http://www.sangdest.com.cn • E-Mail Address - sales@ sangdest.com.cn •