

600V N-Channel MOSFET

Description

The MSF10N60 is a N-channel enhancement-mode MOSFET , providing the designer with the best combination of fast switching, ruggedized device design, low on-resistance and cost effectiveness. The TO-220F package is universally preferred for all commercial-industrial applications

Features

- Low On Resistance
- · Simple Drive Requirement
- · Low Gate Charge
- Fast Switching Characteristic
- RoHS compliant package

Application

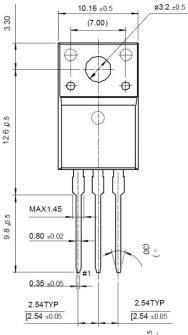
- Power Factor Correction
- LCD TV Power
- · Full and Half Bridge Power

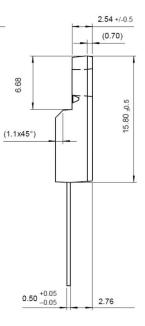
Packing & Order Information

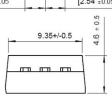
50/Tube ; 1,000/Box



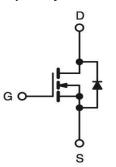








Graphic symbol



MAXIMUM RATINGS AND ELECTRICAL CHARACTERISTICS

Absolute Maximum Ratings (Tc=25°C unless otherwise noted)						
Symbol	Parameter	Value	Unit			
V _{DS}	Drain-Source Voltage	600	V			
V _{GS}	Gate-Source Voltage	±30	V			
1	Drain Current -Continuous (TC=25°C)	9.5	А			
ID	Drain Current -Continuous (TC=100°C)	5.7	А			
I _{DM}	Drain Current Pulsed	38	А			
E _{AS}	Single Pulsed Avalanche Energy	700	mJ			
I _{AR}	Avalanche Current	9.5	A			
E _{AR}	Repetitive Avalanche Energy	15.6	mJ			
dV/dt	Peak Diode Recovery dV/dt	4.5	V/ns			



600V N-Channel MOSFET

Absolute Maximum Ratings (Tc=25°C unless otherwise noted)							
Symbol	Parameter	Value	Unit				
P _D	Power Dissipation (TC = 25 °C)	50	W				
	Power Dissipation (TC=100°C)	0.38	W/°C				
T_J, T_{STG}	Operating and Storage Temperature Range	-55 to +150	°C				

NOTE:

1. Repetitive Rating: Pulse width limited by maximum junction temperature

- 2. IAS=9.5A, VDD=50V, RG=25Ω, Starting TJ =25°C
- 3. ISD≤9.5A, di/dt≤300A/µs, VDD≤BVDSS, Starting TJ =25 °C
- 4. Pulse test : Pulse Width \leq 300µs, Duty Cycle \leq 2%

5. Essentially Independent of Operating temperature

Thermal characteristics (Tc=25°C unless otherwise noted)						
Symbol	bol Parameter Max. Units					
$R_{ extsf{ heta}JC}$	Junction-to-Case	2.25	0000			
$R_{ extsf{ heta}JA}$	Junction-to-Ambient	62.5	- °C/W			

On Characteristics							
Symbol	Parameter	Test Conditions	Min	Тур.	Max.	Units	
V _{GS}	Gate Threshold Voltage	$V_{DS}=V_{GS}$, $I_{D}=250\mu A$	3.0		5.0	V	
R _{DS(ON)}	Static Drain-Source On-Resistance	V _{GS} =10V,I _D =3A		1.95	2.4	Ω	

Off Characteristics						
Symbol	Parameter	Test Conditions	Min	Тур.	Max.	Units
BV _{DSS}	Drain-Source Breakdown Voltage	V_{GS} =0 V , I _D =250 μ A	900			V
∆BV _{dss} /∆Tj	Breakdown Voltage Temperature Coefficient	I_D =250µA, Referenced to 25°C		1.03		V/°C
I _{DSS}	Zero Gate Voltage Drain Current	V _{DS} =900V , V _{GS} = 0 V V _{DS} =720V , T _C = 125°C			10 100	μA
I _{GSSF}	Gate-Body Leakage Current, Forward	V _{GS} =30V , V _{DS} =0 V			100	nA
I _{GSSR}	Gate-Body Leakage Current, Reverse	V_{GS} =-30V , V_{DS} =0 V			-100	nA

Dynamic Characteristics						
Symbol	Parameter	Test Conditions	Min	Тур.	Max.	Units
C _{ISS}	Input Capacitance	V _{DS} =25V, V _{GS} =0V, f=1.0MHz		1500	2010	pF
C _{OSS}	Output Capacitance			145	190	pF
C _{RSS}	Reverse Transfer Capacitance			15	20	pF



600V N-Channel MOSFET

Dynamic Characteristics							
Symbol	Parameter	Test Conditions	Min	Тур.	Max.	Units	
t _{d(on)}	Turn-On Time	V _{DS} =450 V, I _D =6A, R _G =25Ω		40	80	ns	
t _r	Turn-On Time			120	240	ns	
t _{d(off)}	Turn-Off Delay Time			60	120	ns	
tf	Turn-Off Fall Time			70	140	ns	
Qg	Total Gate Charge	V _{DS} =720V,I _D =6A, V _{GS} =10 V		33	45	nC	
Q _{gs}	Gate-Source Charge			10		nC	
Q _{gd}	Gate-Drain Charge	VGS-IO V		13		nC	

Source-Drain Diode Maximum Ratings and Characteristics							
Symbol	Parameter	Test Conditions	Min	Тур.	Max.	Units	
ls	Continuous Source-Drain Diode Forward Current 6.0				•		
I _{SM}	ISM Pulsed Source-Drain Diode Forwa			24.0	A		
V _{SD}	Source-Drain Diode Forward Voltage	I _S =6A , V _{GS} = 0V			1.4	V	
t _{rr}	Reverse Recovery Time	I _S =6A , V _{GS} = 0V		780		ns	
Q _{rr}	Reverse Recovery Charge	diF/dt=100A/µs		9.0		μC	

Notes;

1. Repetitive Rating: Pulse width limited by maximum junction temperature

2. L=34mH, I_{AS} =6A, V_{DD} =50V, R_G =25 Ω , Starting T_J =25°C

3. $I_{SD} \leq 6A$, di/dt $\leq 200A/\mu s$, $V_{DD} \leq BV_{DSS}$, Starting $T_{J} = 25^{\circ}C$

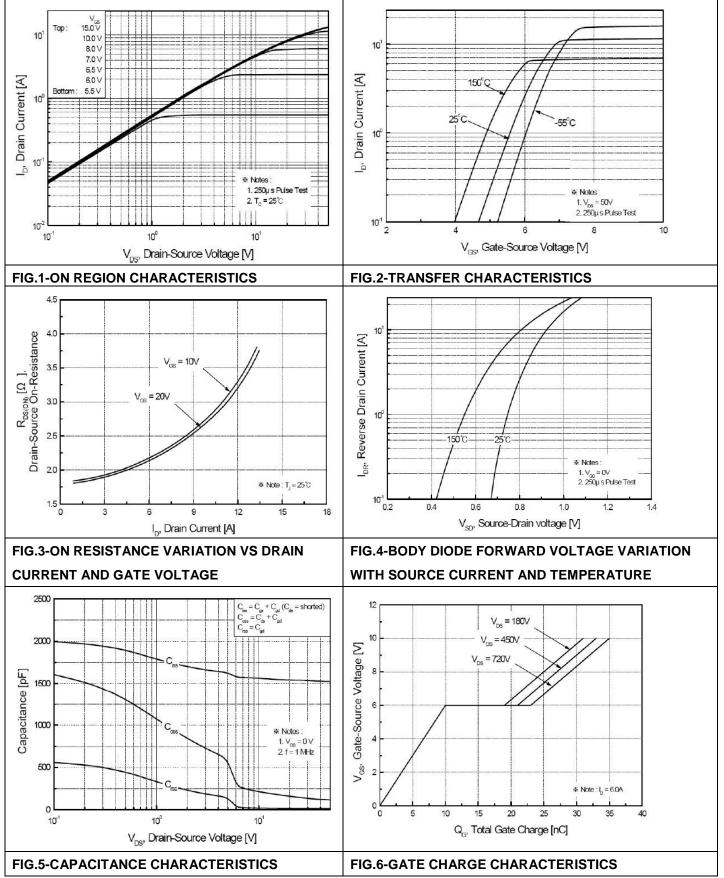
4. Pulse Test: Pulse Width ≦ 300µs, Duty Cycle≦ 2%

5. Essentially Independent of Operating Temperature



600V N-Channel MOSFET

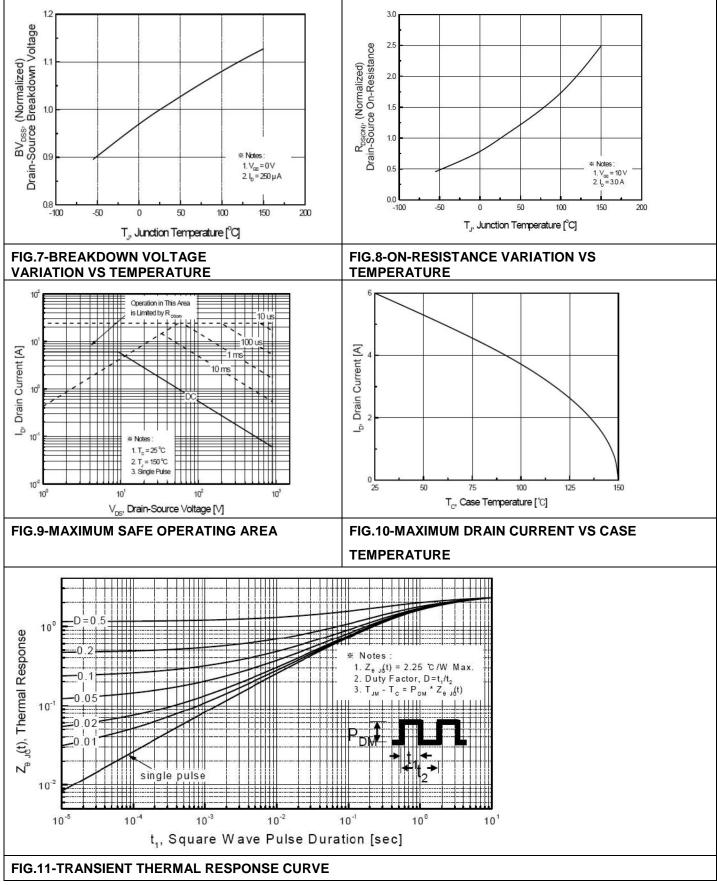
Characteristics Curve





600V N-Channel MOSFET

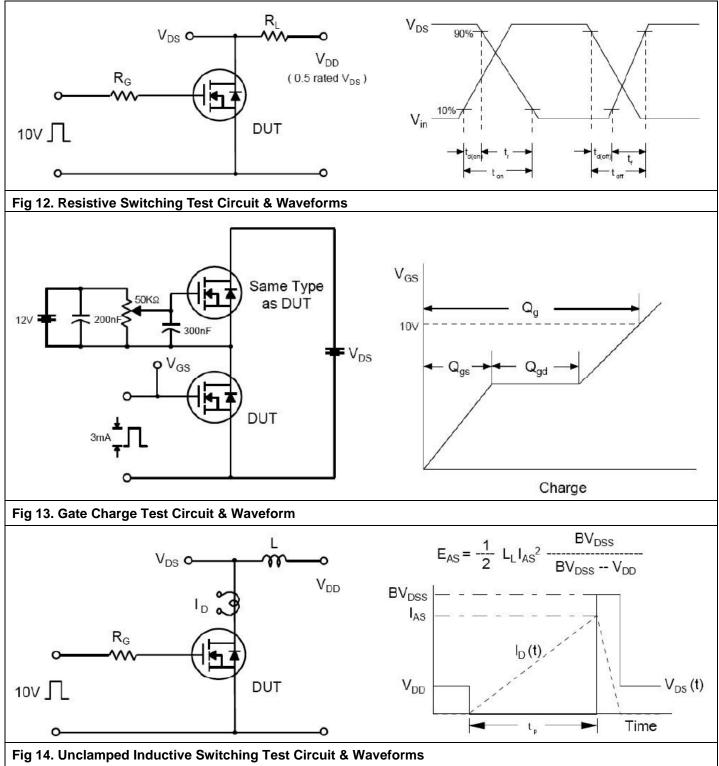
Characteristics Curve





600V N-Channel MOSFET

Characteristics Test Circuit & Waveform





600V N-Channel MOSFET

Disclaimer

ALL PRODUCT, PRODUCT SPECIFICATIONS AND DATA ARE SUBJECT TO CHANGE WITHOUT NOTICE TO IMPROVE RELIABILITY, FUNCTION OR DESIGN OR OTHERWISE. Bruckewell Technology Inc., its affiliates, agents, and employees, and all persons acting on its or their behalf (collectively, "Bruckewell"), disclaim any and all liability for any errors, inaccuracies or incompleteness contained in any datasheet or in any other disclosure relating to any product. Bruckewell makes no warranty, representation or guarantee regarding the suitability of the products for any particular purpose or the continuing production of any product. To the maximum extent permitted by applicable law, Bruckewell disclaims

- (i) Any and all liability arising out of the application or use of any product.
- (ii) Any and all liability, including without limitation special, consequential or incidental damages.

(iii) Any and all implied warranties, including warranties of fitness for particular purpose, non-infringement and merchantability.

Statements regarding the suitability of products for certain types of applications are based on Bruckewell's knowledge of typical requirements that are often placed on Bruckewell products in generic applications.

Such statements are not binding statements about the suitability of products for a particular application. It is the customer's responsibility to validate that a particular product with the properties described in the product specification is suitable for use in a particular application. Parameters provided in datasheets and/or specifications may vary in different applications and performance may vary over time.

Product specifications do not expand or otherwise modify Bruckewell's terms and conditions of purchase, including but not limited to the warranty expressed therein.