



SURFACE MOUNT SCHOTTKY POWER RECTIFIER

FEATURES

- · Guardring for stress protection
- Optimized for very low forward voltage
- Lead free in compliance with EU RoHS 2011/65/EU directive
- Green molding compound as per IEC61249 Std. . (Halogen Free)

MECHANICAL DATA

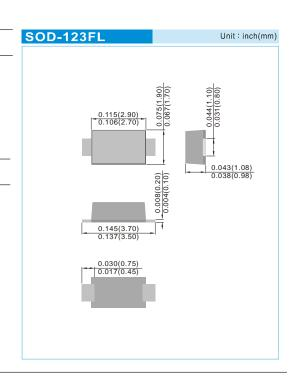
• Case: SOD-123FL, Plastic

• Terminals: Solderable per MIL-STD-750, Method 2026

• Approx. Weight: 0.00061 ounces, 0.0172 grams

• Marking code: RL





MAXIMUM RATINGS

RATING	SYMBOL	VALUE	UNITS	
Peak Repetitive Reverse Voltage	VRRM	20	V	
Average Rectified Forward Current (See Figure 1)	l F(AV)	F(AV) 1.0		
Non-Repetitive Peak Surge Current (Surge Applied at Rated Load Conitions, Halfwave, Single Phase, 60Hz)	I FSM	45	А	
Voltage Rate of Change (Rated V _R)	dv/dt	1000	V/µs	
Operating Junction and Storage Temperature Range	ТЈ,Тѕтс	-55 to + 125	°C	

THERMAL CHARACTERISTICS

CHARACTERISTIC	SYMBOL	VALUE	UNITS
Typical thermal Resistance-Junction-to-Ambient (Note1) Typical thermal Resistance-Junction-to-Lead (Note2)	R⊕ja R⊕jl	200 70	°C/W

- 1. Mounted with minmum recommended pad size, PC Board FR4
- 2. Mounted on a FR4 PCB, single-sided copper, with 10cm*10cm copper pad area

ELECTRICAL CHARACTERISTICS

CHARACTERISTIC	SYMBOL	TJ=25°C	TJ=85°C	UNITS
Maximum Instantaneous Forward Voltage (Note3) I F=0.1A I F=0.5A I F=1.0A	VF	0.275 0.315 0.340	0.205 0.270 0.300	V
Maximum Instantaneous Reverse Current (Note3) (Rated DC Voltage)	I R	0.60	15	m A

3.Pulse Test : Pulse Width = $300\mu s$, Duty Cycle < 2%





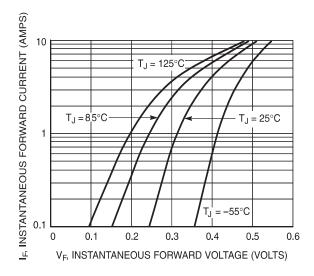


Figure 1. Typical Forward Voltage

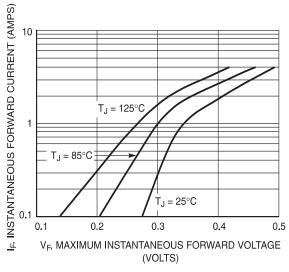


Figure 2. Maximum Forward Voltage

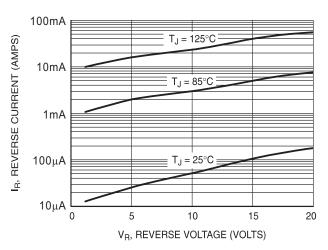


Figure 3. Typical Reverse Current

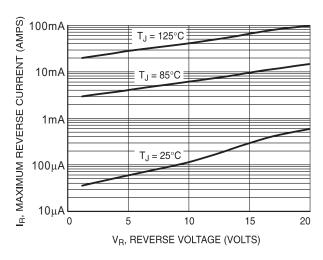


Figure 4. Maximum Reverse Current

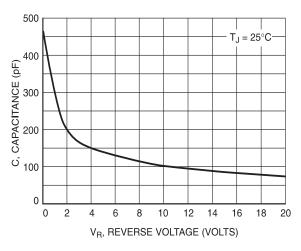
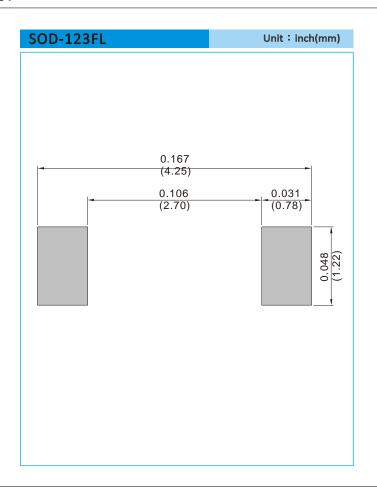


Figure 7. Capacitance





MOUNTING PAD LAYOUT



ORDER INFORMATION

· Packing information

T/R - 10K per 13" plastic Reel

T/R - 3K per 7" plastic Reel





Part No_packing code_Version

MBR1020VL_R1_00001 MBR1020VL_R2_00001

For example:



Packing Code XX			Version Code XXXXX			
Packing type	1 st Code	Packing size code	2 nd Code	HF or RoHS	1 st Code	2 nd ~5 th Code
Tape and Ammunition Box (T/B)	Α	N/A	0	HF	0	serial number
Tape and Reel (T/R)	R	7"	1	RoHS	1	serial number
Bulk Packing (B/P)	В	13"	2			
Tube Packing (T/P)	Т	26mm	X			
Tape and Reel (Right Oriented) (TRR)	S	52mm	Y			
Tape and Reel (Left Oriented) (TRL)	L	PANASERT T/B CATHODE UP (PBCU)	U			
FORMING	F	PANASERT T/B CATHODE DOWN (PBCD)	D			





Disclaimer

- Reproducing and modifying information of the document is prohibited without permission from Panjit International Inc..
- Panjit International Inc. reserves the rights to make changes of the content herein the document anytime without notification. Please refer to our website for the latest document.
- Panjit International Inc. disclaims any and all liability arising out of the application or use of any product including damages incidentally and consequentially occurred.
- Panjit International Inc. does not assume any and all implied warranties, including warranties
 of fitness for particular purpose, non-infringement and merchantability.
- Applications shown on the herein document are examples of standard use and operation.
 Customers are responsible in comprehending the suitable use in particular applications.
 Panjit International Inc. makes no representation or warranty that such applications will be suitable for the specified use without further testing or modification.
- The products shown herein are not designed and authorized for equipments requiring high level of reliability or relating to human life and for any applications concerning life-saving or life-sustaining, such as medical instruments, transportation equipment, aerospace machinery et cetera. Customers using or selling these products for use in such applications do so at their own risk and agree to fully indemnify Panjit International Inc. for any damages resulting from such improper use or sale.
- Since Panjit uses lot number as the tracking base, please provide the lot number for tracking when complaining.