

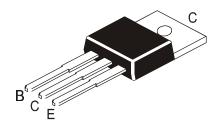
# Continental Device India Limited

An ISO/TS 16949, ISO 9001 and ISO 14001 Certified Company





## **DARLINGTON PLASTIC POWER TRANSISTORS**



BD901 NPN BD902 PNP

TO-220 Plastic Package

### ABSOLUTE MAXIMUM RATINGS (T<sub>c</sub>=25°C)

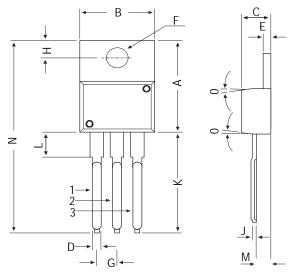
DESCRIPTION	SYMBOL	VALUE	UNIT
Collector Base Voltage	V <sub>CBO</sub>	100	V
Collector Emitter Voltage	V <sub>CEO</sub>	100	V
Emitter Base Voltage	V <sub>EBO</sub>	5.0	V
Collector Current Continuous	I <sub>C</sub>	8.0	Α
Base Current	I <sub>B</sub>	0.3	Α
Power Dissipation upto T <sub>c</sub> =25°C	P <sub>tot</sub>	70	W
Junction Temperature	T <sub>j</sub>	- 65 to 150	۰C
Storage Temperature		- 65 to 150	°C

### ELECTRICAL CHARACTERISTICS (T<sub>c</sub>=25°C unless specified otherwise)

DESCRIPTION	SYMBOL	TEST CONDITION	MIN	TYP	MAX	UNIT
Collector Emitter Voltage	V <sub>CEO</sub>	I <sub>C</sub> =100mA, I <sub>B</sub> =0	100			V
Collector Cut Off Current	I <sub>CEO</sub>	V <sub>CE</sub> =50V, I <sub>B</sub> =0			0.5	mA
Emitter Cut Off Current	I <sub>EBO</sub>	V <sub>EB</sub> =5V, I <sub>C</sub> =0			2.0	mA
Collector Cut Off Current	I <sub>CBO</sub>	V <sub>CB</sub> =100V, I <sub>E</sub> =0			2.0	mA
DC Current Gain	h <sub>FE</sub>	$I_C=3A$ , $V_{CE}=3V$	750			
Collector Emitter Saturation Voltage	V <sub>CE (sat)</sub>	I <sub>C</sub> =3A, I <sub>B</sub> =12mA			2.5	V
Base Emitter on Voltage	V <sub>BE (on)</sub>	I <sub>C</sub> =3A, V <sub>CE</sub> =3V			2.5	V
Parallel Diode Forward Voltage	V <sub>F</sub>	I <sub>F</sub> =8A			3.5	V

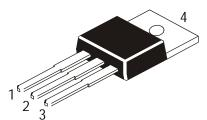
BD901\_902Rev261208E

# **TO-220 Plastic Package**



DIM	MIN	MAX		
Α	14.42	16.51		
В	9.63	10.67		
С	3.56	4.83		
D	_	0.90		
E	1.15	1.50		
F	3.53	4.10		
G	2.29	2.79		
Н	2.54	3.43		
J	0.36	0.61		
K	12.70	14.73		
L	2.80	6.35		
M	2.00	2.92		
N	_	31.24		
0	7 DEG			

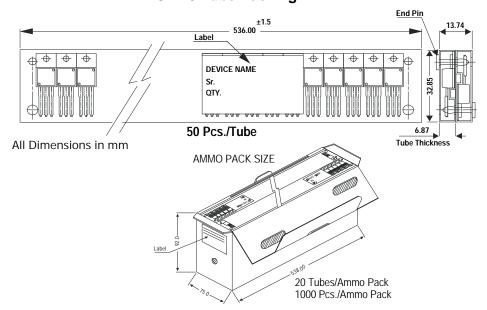
All diminsions in mm.



# Pin Configuration

- 1. Base
- 2. Collector
- 3. Emitter
- 4. Collector

# **TO-220 Tube Packing**



### **Packing Detail**

PACKAGE	STANDARDPACK		INNER CARTON BOX		OUTER CARTON BOX		
	Details	Net Weight/Oty	Size	Oty	Size	Oty	GrWt
TO-220	200 pcs/polybag	396gm/200pcs	3"x7.5"x7.5"	1.OK	17" x 15" x 13.5"	16.0K	36 kgs
	50 pcs/tube	120 gm/50 pcs	3.5" x 3.7" x 21.5"	1.OK	19" x 19" x 19"	10.0K	29 kgs

BD901\_902Rev261208E

TO-220 Plastic Package

#### **Component Disposal Instructions**

- 1. CDIL Semiconductor Devices are RoHS compliant, customers are requested to please dispose as per prevailing Environmental Legislation of their Country.
- 2. In Europe, please dispose as per EU Directive 2002/96/EC on Waste Electrical and

#### **Disclaimer**

The product information and the selection guides facilitate selection of the CDIL's Semiconductor Device(s) best suited for application in your product(s) as per your requirement. It is recommended that you completely review our Data Sheet(s) so as to confirm that the Device(s) meet functionality parameters for your application. The information furnished in the Data Sheet and on the CDIL Web Site/CD are believed to be accurate and reliable. CDIL however, does not assume responsibility for inaccuracies or incomplete information. Furthermore, CDIL does not assume liability whatsoever, arising out of the application or use of any CDIL product; neither does it convey any license under its patent rights nor rights of others. These products are not designed for use in life saving/support appliances or systems. CDIL customers selling these products (either as individual Semiconductor Devices or incorporated in their end products), in any life saving/support appliances or systems or applications do so at their own risk and CDIL will not be responsible for any damages resulting from such sale(s).

CDIL strives for continuous improvement and reserves the right to change the specifications of its products without prior notice.

CDIL is a registered Trademark of

Continental Device India Limited
C-120 Naraina Industrial Area, New Delhi 110 028, India.
Telephone + 91-11-2579 6150, 4141 1112 Fax + 91-11-2579 5290, 4141 1119
email@cdil.com www.cdilsemi.com

BD901\_902Rev261208E