1.SCOPE

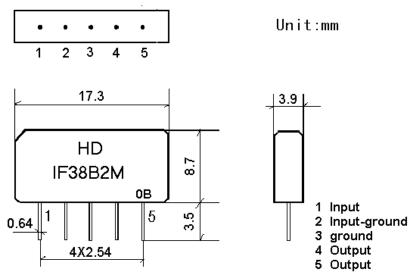
Shoulder's SAW filter series have broad line up products meeting all broadcast standard including NTSC,PAL and SECAM systems. These filters are composed of two interdigital transducers on a single-crystal. piezoelectrical chip. they are used in electronic equipments such as TV and so on.

2.Construction

2.1 Dimension and materials

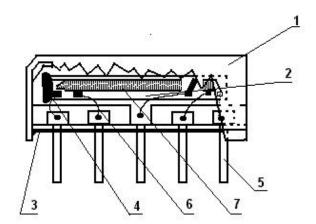
Manufacturer's name: SHOULDER ELECTRONICS Co. LTD(CHINA)

Type: IF38B2M



0: year(0,1,2,3,4,5,6,7,8,9)

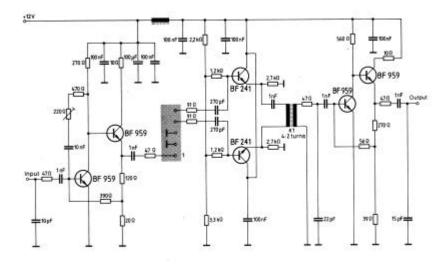
B:product in this quarter(A:1~3,B:4~6,C:7~9,D:10~12)



Components	Materials
1.Outer casing	PPS
2.Substrate	Lithium niobate
3.Base	Epoxy resin
4.Absorber	Epoxy resin
5.Lead	Cu alloy+Au plate
6.Bonding wire	AlSi alloy
7.Electrode	Al

2.2. Circuit construction, measurement circuit

1



Test circuit for SIP-5 filter Input impedance of the symmetrical post-amplifier: 2 k Ω in parallel with 3 pF

3. Characteristics

Standard atmospheric conditions

Unless otherwise specified, the standard rang of atmospheric conditions for making measurements and tests is as follows;

Ambient temperature : 15 to 35
Relative humidity : 25% to 85%
Air pressure : 86kPa to 106kPa

Operating temperature rang

Operating temperature rang is the rang of ambient temperatures in which the filter can be

operated continuously. -10 ~ +60

Storage temperature rang

Storage temperature rang is the rang of ambient temperatures at which the filter can be stored

without damage.

Conditions are as specified elsewhere in these specifications. $-40 \sim +70$

Reference temperature +25

3.1 Maximum Rating

DC voltage	VDC	12	${f V}$	Between any terminals
AC voltage	Vpp	10	V	Between any terminals

3.2 Electrical Characteristics

Zs=50Source impedance $Z_L=2k$ Load impedance //3pF $T_A=25$ Items Freq Min max typ Insertion attenuation dB36.50MHz 15.5 19.5 17.5 Reference level dB 38.00MHz 4.5 6.0 7.5 dB 33.57MHz 1.0 2.5 4.0

dB 32.50MHz 14.0 16.0 18.0 Relative attenuation dB 31.50MHz 14.0 16.0 18.0 dB 30.00MHz 40.0 52.0 dB 39.50MHz 40.0 51.0 dB 25.00~30.00MHz 35.0 41.0 Sidelobe 39.50~45.00MHz dB 31.0 37.0 -72 Temperature coefficient Ppm/k

3.3 Environmental Performance Characteristics

Item Test condition	Allowable change of absolute Level at center frequency(dB)
High temperature test 70 1000H	< 1.0
Low temperature test -40 1000H	< 1.0
Humidity test 40 90-95% 1000H	< 1.0
Thermal shock -20 ==25 ==80 20 cycle 30M 10M 30M	< 1.0
Solder temperature test Sold temp.260 for 10 sec.	< 1.0
Soldering Immerse the pins melt solder at 260 +5/-0 for 5 sec.	More then 95% of total area of the pins should be covered with solder

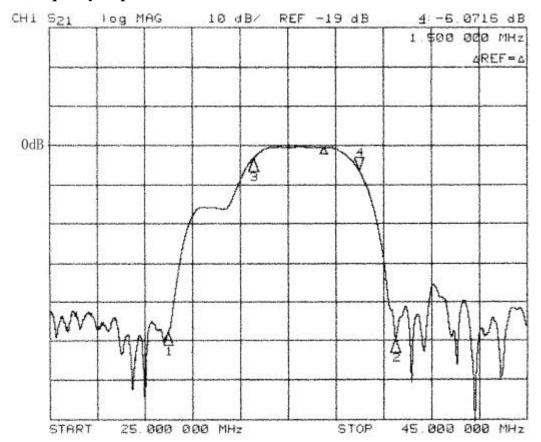
3.4 Mechanical Test

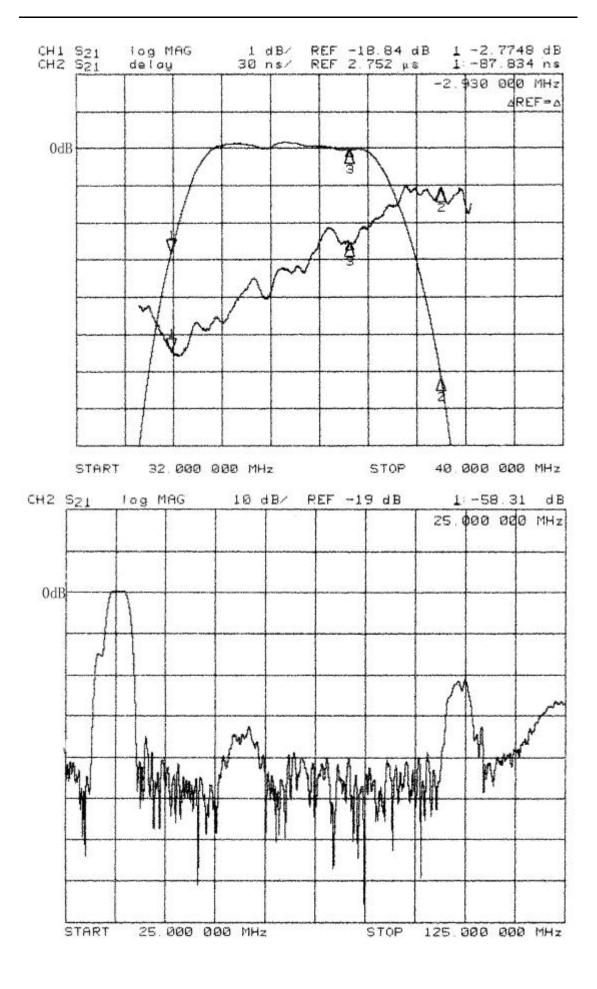
Item	Allowable change of absolute
Test condition	Level at center frequency(dB)
Vibration test	
600-3300rpm amplitude 1.5mm	<1.0
3 directions 2 H each	
Drop test	<1.0
On maple plate from 1 m high 3 times	<1.0
Lead pull test	<1.0
Pull with 1 kg force for 30 seconds	<1.0
Lead bend test	<1.0
90° bending with 500g weigh 2 times	<1.0

3.5 Voltage Discharge Test

Item	Allowable change of absolute
Test condition	Level at center frequency(dB)
Surge test	
Between any two electrode	
1000pF 4Mohm	<1.0

3.6 Frequency response





Time domain response:

