

#### **Description**

The BD2425N50100AHF is a low cost, low profile sub-miniature unbalanced to balanced transformer designed for differential inputs and output locations on modern chipsets in an easy to use surface mount package. The BD2425N50100AHF is ideal for high volume manufacturing and delivers higher performance than traditional ceramic baluns. The BD2425N50100AHF has an unbalanced port impedance of  $50\Omega$  and a  $100\Omega$  balanced port impedance. This transformation enables single ended signals to be applied to differential ports on modern integrated chipsets. The output ports have equal amplitude (-3dB) with 180 degree phase differential. The BD2425N50100AHF is available on tape and reel for pick and place high volume manufacturing.

Detailed Electrical Specifications: Specifications subject to change without notice

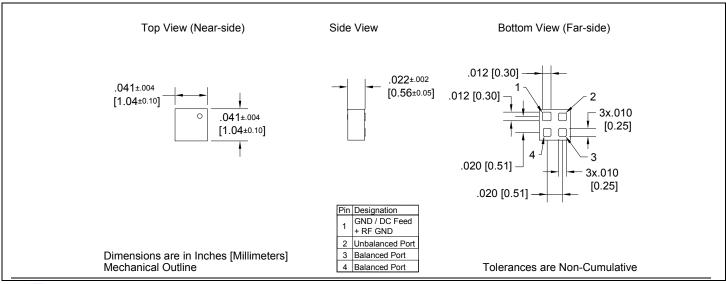
	eatur	es.	
•	2400 -	- 2500	МН

- 2400 = 2500 WHZ
- 0.56 mm Height Profile
- 50 Ohm to 2 x 50 Ohm
- Low Insertion Loss
- 802.11 b+q
- MIMO b+g
- Bluetooth
- Zigbee
- Surface Mountable
- Tape & Reel
- Non-conductive Surface
- RoHS Compliant
- Halogen-Free

	R	ROOM (25°C)		
Parameter	Min.	Тур.	Max	Unit
Frequency	2400		2500	MHz
Unbalanced Port Impedance		50		Ω
Balanced Port Impedance		100		Ω
Return Loss	18	25		dB
Insertion Loss*		0.6	0.7	dB
Amplitude Balance		0.2	0.6	dB
Phase Balance		1	3	Degrees
CMRR		37		dB
Power Handling			1.0	Watts
Operating Temperature	-55		+85	°C

<sup>\*</sup> Insertion Loss stated at room temperature (Insertion Loss is approximately 0.1 dB higher at +85 °C)

#### **Outline Drawing**





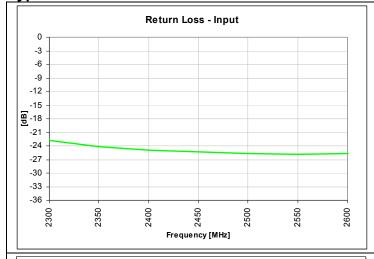


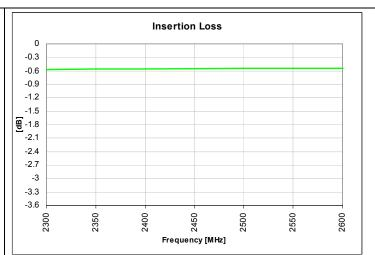
Available on Tape and Reel for Pick and Place Manufacturing.

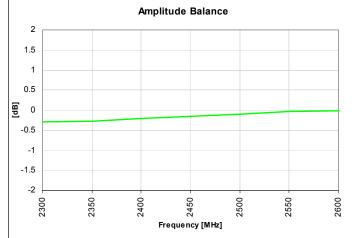
USA/Canada: (315) 432-8909 Toll Free: (800) 411-6596 Europe: +44 2392-232392

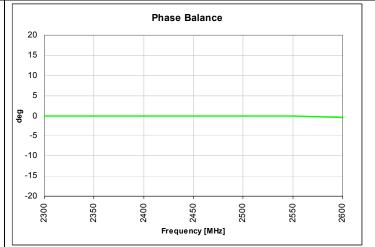


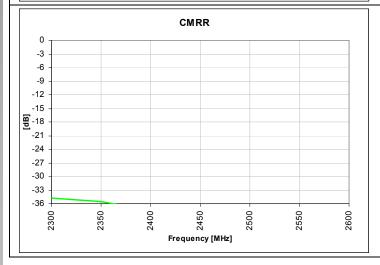
# Typical Performance:2300 MHz. to 2600 MHz.







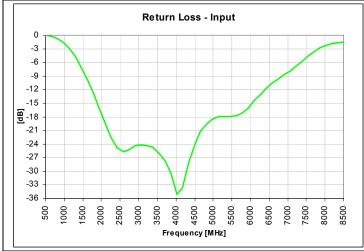


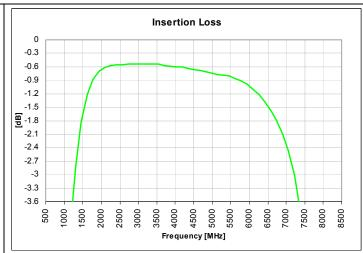


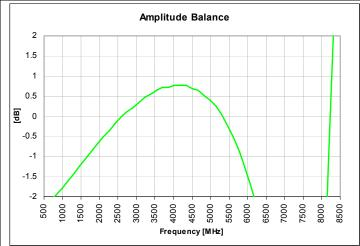


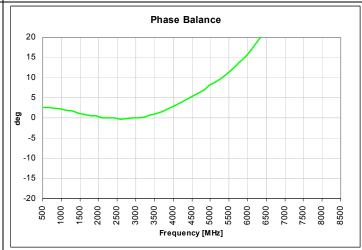


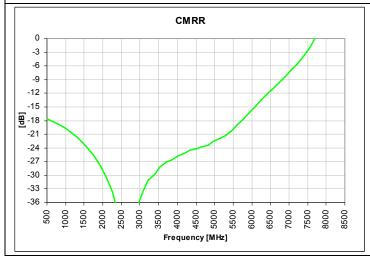
### Wide Band Performance: 500 MHz. to 8500 MHz.













USA/Canada:
nd Toll Free:
Europe:

(315) 432-8909 (800) 411-6596 +44 2392-232392

## Model BD2425N50100AHF

Rev A

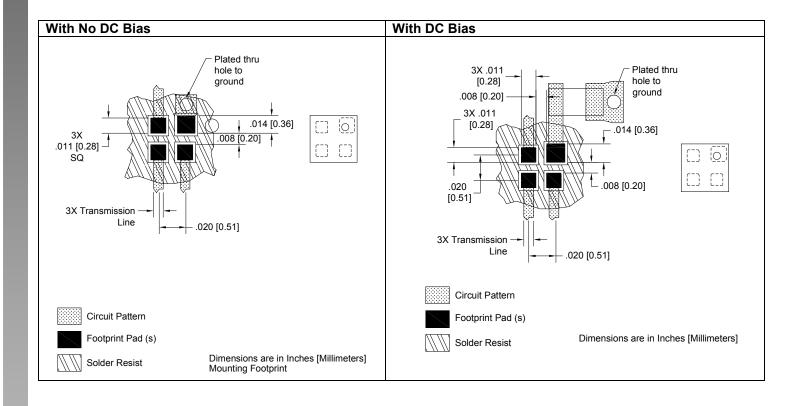


### **Mounting Configuration:**

In order for Xinger surface mount components to work optimally, the proper impedance transmission lines must be used to connect to the RF ports. If this condition is not satisfied, insertion loss, Isolation and VSWR may not meet published specifications.

All of the Xinger components are constructed from ceramic filled PTFE composites which possess excellent electrical and mechanical stability having X and Y thermal coefficient of expansion (CTE) of 17 ppm/°C.

An example of the PCB footprint used in the testing of these parts is shown below. An example of a DC-biased footprint is also shown below. In specific designs, the transmission line widths need to be adjusted to the unique dielectric coefficients and thicknesses as well as varying pick and place equipment tolerances.



USA/Canada: Toll Free: Europe: (315) 432-8909 (800) 411-6596 +44 2392-232392

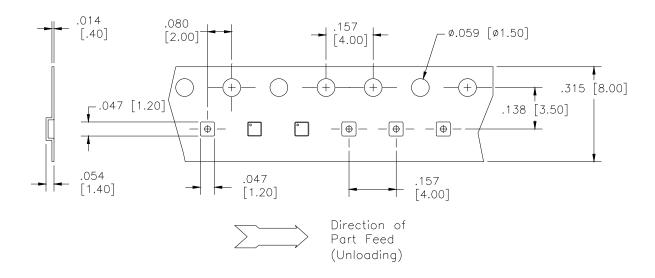
Available on Tape and Reel for Pick and Place Manufacturing.

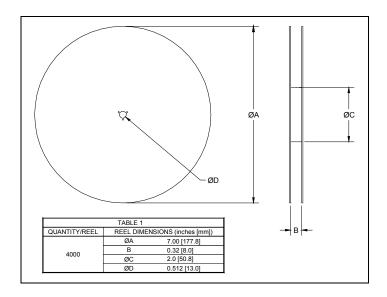




### **Packaging and Ordering Information**

Parts are available in reel and are packaged per EIA 481-2. Parts are oriented in tape and reel as shown below. Minimum order quantities are 4000 per reel. See Model Numbers below for further ordering information.







USA/Canada: (315) 432-8909 Toll Free: (800) 411-6596 Europe: +44 2392-232392

# **Mouser Electronics**

**Authorized Distributor** 

Click to View Pricing, Inventory, Delivery & Lifecycle Information:

Anaren:

BD2425N50100AHF